# CATALOG





Water Features & Accessories



Formal Fountains & Accessories

Lake and Pond Management

Water Treatments

## Pond and Water Feature Catalog

EasyPro

## 800-448-3873

#H20YEAH!

## EASYPRO.COM

## From the Owners

SINCE 1970

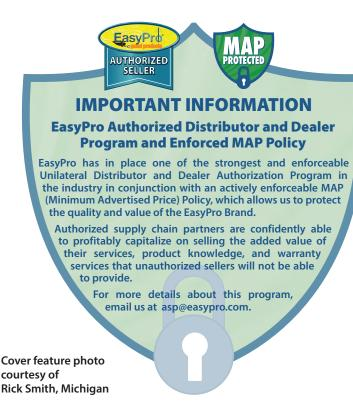
**EasyPro** 



We're growing again! Despite the many challenges the last two years have brought, we have experienced significant growth each year and we have you, our valued customers to thank for that! To overcome the supply chain issues our entire country is facing, we realized that we needed more space for both our manufacturing and warehousing sides of the business. Thankfully, we were able to purchase a second location only a few miles away. In addition to the 60,000 sq ft of office/warehouse space we had, an additional 70,000 sq ft facility is being added. This will allow us added capacity for manufacturing plus additional warehouse space. One of the largest challenges in manufacturing is how long the lead times have become to get in raw materials. This extra space will allow us to bring in more material and hopefully alleviate some of the stock challenges that we saw in 2021.

The supply chain issues of 2021 combined with record sales really made for a challenging year. I want to say thank you to the amazing staff we have here at EasyPro for really stepping up and dealing with the stress and strain that we experienced. A big thank you to our customers as well for your patience and understanding. Please know that we realize how much these issues affect your business and we continue to do everything within our power to minimize these challenges. The outlook for 2022 shows continued supply chain disruptions, shipping delays and price increases. We are buying up anything we can get our hands on to try and be ahead for the busy season but please plan ahead on your end knowing that lead times will be longer than in years past. I hope and pray that things will begin to return to normal in 2022 and that you will all have another busy year! Stay safe.

Dave and Chris Ouwinga



800-448-3873



#### Lake & Pond Management Catalog

EasyPro offers a large selection of Lake & Pond Management products from weed and algae controls to aeration systems to fountains. We have a separate catalog devoted solely to products and services needed to maintain larger bodies of water and Aquaculture.

Contact us via phone or website to view or request copies of our catalogs!

but those who hope in the Lord will renew their strength. They will soar on wings like eagles; they will run and not grow weary, they will walk and not be faint. Isaiah 40:31

## Info



# You Asked



EasyPro.com • Social Media Sharable "How To" Articles



Catalogs • Guides Sell Sheets • Brochures



**Banners** • Displays

We Listened!

We know how challenging it can be to come up with fresh content to share with your customers. We have created multiple promotional resources for you to utilize and share with your customers that you carry quality EasyPro<sup>®</sup> products. We have broken them down into three categories for easy access to resources for your specific needs.

## Digital Promotion - page 141

You are going to see some exciting changes coming to our website. Check out all of the amazing things our site has to offer on page 141!

We've created a library of pre-made EasyPro® posts for your social media accounts with some

A Carlos of a constraint of a

suggested wording that you can copy/paste right into your own business posts. Ask us for the Dropbox link today by emailing christy@easypro.com.

Being able to download and share our "How To" Series articles will help educate your customers on products, pond problems and other pond related issues.

### Promotional Materials - page 142

Let us help promote and educate your customers with these complimentary tools! The EasyPro® catalogs contain products, descriptions and information for ornamental ponds, water features, larger ponds and lake management.

Our guides are like mini catalogs, easy-to-carry and share with your customers, a more condensed version without

pricing. While the sell sheets are a more in depth look at single products for specific needs.

Our Effective Pond Management Brochure is an easy-to-read guide to educate your customers on the importance of using a combination of EasyPro<sup>®</sup> products to get the pond of their dreams.

▲ Branded Promotions - page 143





Adding vibrant, full-color banners and displays to your in-store displays and trade shows is the perfect way to draw customers in and increase sales. Inspire your customers with visual merchandising with any of our FREE wall, retractable or aisle banners featuring many of our EasyPro<sup>®</sup> products.





Our Tranguil Décor fountains have the look and texture of traditional materials without the weight or the price tag. Made with an alternative concrete material that is fiber reinforced for strength, this Déco-Crete material provides the look and durability of traditional concrete products without the cumbersome weight. Retail friendly Tranguil Décor fountains are individually packaged in foam lined boxes to prevent breakage in shipping.



### Smooth Vase Fountain

Soothing, smooth vase design

Fountain

· Plumbing kit

- Includes 3' of tubing
- 19" x 19" x 21" tall
- Available individually or in kit configurations

#### **In-Ground Kits include**

 Fountain RBH29 Basin MP230 Pump

· Plumbing kit

SINCE197


EasyPro

Part # Description Stocking Code Ship Weight (lbs.) List Price In-Ground Kits\*: HSV21RK Terra, in-ground 4261873 16, 35 \$350.99 HSV21TK Brown, in-ground 7261875 16, 35 \$350.99 Vase Only\*: HSV21R Terra, vase only 9119997 35 \$159.99 HSV21T Brown, vase only 6119995 35 \$159.99

## **Aged Copper Tipped Vase Fountain**

- Durable garden art that can be enjoyed for years to come
- Deep cavity and large inlet tubing allow for higher flow
- Available individually or in kits
- Includes 3' of 3/4" tubing
- Handles flows up to 1000 gph
- 14" long x 20" wide x 17" tall

| Part #                  | Description   | Stocking<br>Code | Ship<br>Weight (Ibs.) | List<br>Price |                            |
|-------------------------|---|------------------|-----------------------|---------------|----------------------------|
| In-Ground H<br>HTV17CAK | <b>(it*:</b><br>Aged copper tipped vase kit with pump & basin | 6279822          | 27, 20                | \$377.79      | READY                      |
| Vase Only*:<br>HTV17CA  |   | 497495           | 27                    | \$129.99      | DIMENSIONAL<br>RATES APPLY |





### **Bronze Resin** Heron Fountain

Can easily be added to any existing pond or water feature

17" x 9" x 30" tall

#### BHS30

 Includes 3' of <sup>1</sup>/<sub>2</sub>" tubing 200-400 gph pump recommended (not included with fountain)

| В | HS30K                 |
|---|-----------------------|
| • | Kit includes 200 gph  |
|   | pump (12 watts) and 6 |
|   | of ½" tubing          |



| r   | МАР                    |
|-----|------------------------|
| ice |                        |
| 9 🖤 | DIMENSION              |
| a 🗰 | DIMENSION<br>RATES APP |

| Part #  | Description      | Stocking Code | Ship Weight | List Price |
|---------|------------------|---------------|-------------|------------|
| BHS30*  | Bronze Heron     | 2104998       | 20 lbs.     | \$139.99 🛡 |
| BHS30K* | Bronze Heron Kit | 8127495       | 23 lbs.     | \$169.99 🛡 |









SINCE 1970

EasyPro

### **Greek Oil Jar Fountain**

## Elegant classic jar design and majestic size make this a center piece of any landscape

- 47" tall x 27" wide
- Made from Déco-Crete with acid stain finish
- · Available separately or as a complete kit
- Flow rates from 400 to 800 gph recommended
- Kit includes Greek Oil Jar fountain, 40" basin (FBL40) and 575 gph mag drive pump with flow control

| Part # | Description                                  | Stocking Code | Ship Weight | List Price |      |
|--------|--|---------------|-------------|------------|------|
| HGR47K | Greek Oil Jar complete kit with basin & pump | 3790106       | 235 lbs.    | \$1058.19  |      |
| HGR47  | Greek Oil Jar only with 5½' of ¾" tubing     | 3524992       | 200 lbs.    | \$699.99   | DIMI |



A seriously large fountain!



### **Itasca Bowl Fountain**

#### Create a small patio water garden with this feature

- 31" tall x 40" diameter
- · Self-contained patio fountain features integrated plant shelf for aquatic plants
- Includes three display options tall waterbell, smooth waterbell or no nozzle
- Adjustable flow, 290 gph pump with 10' cord, 16 watts
- · Made from Déco-Crete with acid stain finish for long lasting color
- For indoor or outdoor use

| Part # | Description                    | Stocking Code | Ship Weight | List Price |
|--------|--------------------------------|---------------|-------------|------------|
| HSB31  | Itasca Bowl Fountain with pump | 2524991       | 38, 97 lbs. | \$699.99   |





3. Attach lid to

and stand

basin, insert

tubing through

fountain upright.



No Nozzle



## Installing Tranquil Décor Fountains Easy steps to a beautiful water feature!



1. Dig hole for the basin. Place basin in hole and ensure it is level in all directions.



 Insert support columns into notches in lid & prepare to align with notches in bottom of basin.



4. Attach pump to tubing. Place pump into basin and install access door.



5. Fill with water, add decorative stone of your choice, plug in pump and enjoy!



EASYPRO.COM (5)

## Tranquil Décor Designer Series





## **Phoenix 3-Piece Fountain Set**

#### Sizzling waves of color

#### **Basalt features**

- Three smooth sides and one natural side
- Each column is core drilled with a 1¼" (32 mm) hole from end to end, the last 1½" is enlarged to 1¾" (37 mm) to hide light ring (page 19)
- Due to natural characteristics of the stones the weight and color will vary

#### **Complete Kit includes**

- Three 6" by 11" stones, approx. 18", 24" and 30" tall
- FBL48 basin with support block
- MP1000 pump
- Splitter and plumbing kit
- LED8B3 light kit

| Part #   | Description          | Stocking Code | Approximate<br>Ship Weight | List Price |
|----------|----------------------|---------------|----------------------------|------------|
| HDS310KL | Phoenix complete kit | 41423738      | 573 lbs.                   | \$1911.09  |
| HDS310   | 3 pack stones only   | 61023679      | 473 lbs.                   | \$1364.89  |

## **Rosemont 3-Piece Fountain Set**

#### Classic stones are heavily veined and tinged with blush

#### **Basalt features**

- Four smooth sides
- Each column is core drilled with a 1¼" (32 mm) hole from end to end, the last 1½" is enlarged to 1¾" (37 mm) to hide light ring (page 19)
- Due to natural characteristics of the stones the weight and color will vary

#### **Complete Kit includes**

- Three 6" by 11" stones, approx. 18", 24" and 30" tall
- FBL48 basin with support block
- MP1000 pump
- Splitter and plumbing kit
- LED8B3 light kit



|          |                       |               | Approximate |            |   |
|----------|-----------------------|---------------|-------------|------------|---|
| Part #   | Description           | Stocking Code | Ship Weight | List Price |   |
| HDS315KL | Rosemont complete kit | 51423739      | 595 lbs.    | \$1911.09  |   |
| HDS315   | 3 pack stones only    | 71023678      | 495 lbs.    | \$1364.89  | - |
|          |                       |               |             |            |   |



## **Moreno 3-Piece Fountain Set**

#### Artistic waves of warm colors

#### **Basalt features**

- Four smooth sides
- Each column is core drilled with a 1¼" (32 mm) hole from end to end, the last 1½" is enlarged to 1¾" (37 mm) to hide light ring (page 19)
- Due to natural characteristics of the stones the weight and color will vary

#### **Complete Kit includes**

- Three 6" by 11" stones, approx. 18", 24" and 30" tall
- FBL48 basin with support block
- MP1000 pump
- Splitter and plumbing kit
- LED8B3 light kit

| Part #   | Description         | Stocking Code | Approximate<br>Ship Weight | List Price |
|----------|---------------------|---------------|----------------------------|------------|
| HDS320KL | Moreno complete kit | 61423733      | 582 lbs.                   | \$1911.09  |
| HDS320   | 3 pack stones only  | 81023675      | 482 lbs.                   | \$1364.89  |



## Designer Series Tranquil Décor

### **Somerset 3-Piece Fountain Set**

SINCE 1970

#### Smooth, wavy layers of marble

#### **Basalt features**

Part #

HDS335KL

HDS335

Four smooth sides

EasyPro

- Each column is core drilled with a 1¼" (32 mm) hole from end to end, the last 1½" is enlarged to 1¾" (37 mm) to hide light ring (page 19)
- Due to natural characteristics of the stones the weight and color will vary

Description

Somerset complete kit

3 pack stones only

#### **Complete Kit includes**

- Three 6" by 11" stones, approx. 18", 24" and 30" tall
- FBL48 basin with support block
- MP1000 pump
- Splitter and plumbing kit
- LED8B3 light kit

Approximate Ship Weight

577 lbs.

477 lbs.





## **Cortez 3-Piece Fountain Set**

List Price

\$1911.09

\$1364.89

#### Add a sense of adventure to your next project

#### **Basalt features**

Stocking Code

31423738

51023673

- Three smooth sides and one natural side
- Each column is core drilled with a 1¼" (32 mm) hole from end to end, the last 1½" is enlarged to 1¾" (37 mm) to hide light ring (page 19)
- Due to natural characteristics of the stones the weight and color will vary

#### **Complete Kit includes**

- Three 6" by 11" stones, approx. 18", 24" and 30" tall
- FBL48 basin with support block
- MP1000 pump
- Splitter and plumbing kit
- LED8B3 light kit

|                     |                     | Approximate                  |   |
|---------------------|---------------------|------------------------------|---|
| Description         | Stocking Code       | Code Ship Weight Li          |   |
| Cortez complete kit | 81423734            | 561 lbs.                     | \$1911.09   |
| 3 pack stones only  | 91023675            | 461 lbs.                     | \$1364.89   |
|                     | Cortez complete kit | Cortez complete kit 81423734 | Description         Stocking Code         Ship Weight           Cortez complete kit         81423734         561 lbs. |

## Solano 3-Piece Fountain Set

#### Sun-kissed sophistication for high-end installations

#### **Basalt features**

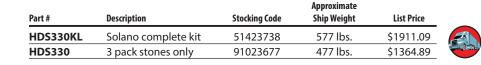
#### Four smooth sides

- Each column is core drilled with a 1¼" (32 mm) hole from end to end, the last 1½" is enlarged to 1¾" (37 mm) to hide light ring (page 19)
- Due to natural characteristics of the stones the weight and color will vary

#### Complete Kit includes

- Three 6" by 11" stones, approx. 18", 24" and 30" tall
- FBL48 basin with support block
- MP1000 pump
- Splitter and plumbing kit
- LED8B3 light kit







## Tranquil Décor Basalts





Keyed spillway basalts only (without basin, pump, etc.) also • available below

## **Keyed Spillway Basalts**

## Add a unique and interesting look to your next basalt installation with this set

#### **Basalt features**

Taller two basalts have a spillway built into them allowing water to fall from one basalt to the next. The bottom basalt overflows water into the basin below.

- Also available as three piece set without kit components.
- Due to natural characteristics of the basalts the size, weight and number of sides will vary

#### HBK3KSL Complete kit includes

- Three basalts approximately 6", 12" and 18" tall by 8"-11" diameter
- RBH29 basin
- MP155 pump
- Plumbing kit
- LED8B light



|         |  |               | Approximate |            |                         |  |
|---------|--|---------------|-------------|------------|-------------------------|--|
| Part #  | Description                              | Stocking Code | Ship Weight | List Price | Each set o              |  |
| HBK3KSL | Keyed spillway basalts complete kit      | 6703574       | 190 lbs.    | \$941.99   | completely pr<br>wooden |  |
| НВКЗК   | Keyed spillway basalts only, 3 piece set | 8521771       | 155 lbs.    | \$695.69   |                         |  |
|         |  |               |             |            |                         |  |



Modern basalts only (without basin, pump, etc.) also available below

Stocking Code

2999819

### **Modern Basalts**

#### **Set of 3 Modern Basalts** Features partially polished top and one corner decoratively polished

#### **Basalt features**

- Sold only in sets of three, with or without kit components
- Each column is core drilled with a 1¼" (32 mm) hole from end to end, the last 1½" is enlarged to 1¾" (37 mm) to hide light ring (page 19)
- Due to natural characteristics of the basalts the size, weight and number of sides will vary

#### HBM3PSL Complete kit includes

- Three basalts approximately 12", 17" and 24" tall by 7"-9" diameter
- FBL48 basin with support block
- MP1000 pump
- Splitter and plumbing kit

List Price

\$1346.09

\$747.69

LED8B3 light kit

Approximate

Ship Weight

305 lbs.

240 lbs.



Each set arrives completely protected in wooden crate

 HBM3P
 Modern basalts only, 3 piece set
 7560775

 800-448-3873
 7560775

Part #

**HBM3PSL** 

Description

Modern basalts complete kit



### **Ebony Basalt Set**

EasyPro

## Bring the look of contemporary elegance to your next water feature installation.

SINCE**1970** 

#### **Basalt features**

- · Sold only in sets of three, with or without kit components
- 6" average diameter
- Each column is core drilled with a 1¼" (32 mm) hole from end to end, the last 1½" is enlarged to 1¾" (37 mm) to hide light ring (page 19)
- Due to natural characteristics of the basalts the size and weight will vary.

#### HBC3PSL Complete kit includes

- Three basalts approximately 12", 18" and 24" tall by 6" x 6"
- FBL48 basin with support block
- MP1000 pump
- Splitter and plumbing kit
- LED8B3 light kit



|         |                           |               | Approximate |            |      |
|---------|---------------------------|---------------|-------------|------------|------|
| Part #  | Description               | Stocking Code | Ship Weight | List Price |      |
| HBC3PSL | Complete Kit              | 8845293       | 285 lbs.    | \$1139.99  |      |
| НВСЗР   | Basalts Only, 3 piece set | 6401475       | 195 lbs.    | \$535.29   | -0-» |

### **Twisted Basalt**

## Turn heads with this 39" tall, helix-shaped basalt in your next landscape project.

#### **Basalt features**

- Twisted basalt column is core drilled with a 1¼" (32 mm) hole from end to end, the last 1½" is enlarged to 1¾" (37 mm) to hide light ring (page 19)
- · Polished top with chiseled sides
- 10" diameter
- Due to natural characteristics of the basalts the size, weight and color hues will vary

#### HBT39RK Complete kit includes

- 39" Twisted basalt column
- FBL48 basin with support block
- MP575 pump
- · Plumbing kit
- LED8B light kit

| Part #  | Description     | Stocking Code | Approximate<br>Ship Weight | List Price |  |
|---------|-----------------|---------------|----------------------------|------------|--|
| HBTR39K | Complete Kit    | 71397833      | 355 lbs.                   | \$1870.89  |  |
| HBTR39  | 39" Basalt Only | 51123271      | 255 lbs.                   | \$1497.69  |  |



## Tranquil Décor Basalts



### **Polished Top Basalt Fountain**

#### Few things can match the simple beauty of real basalt columns

#### **Basalt features**

- Each column is core drilled with a 11/4" (32 mm) hole from end to end, the last 11/2" is enlarged to 1<sup>3</sup>/<sub>8</sub>" (37 mm) to hide light ring (page 19)
- · Polished tops spill water from all sides
- Due to natural characteristics of the basalts the size, weight and number of sides will vary

#### HBR3ASL, HBR3BSL & HBR3CSL Kits include

- Three basalt columns, sizes listed below
- FBL48 basin with support block
- MP1000 pump
- Splitter and plumbing kit
- LED8B3 light kit

## **Best Sellers**!

EasyPro



#### HBR35KL Single Basalt Kits include

RBH29 basin

SINCE1970

- MP230 pump
- LED8B light kit
- Plumbing kit

#### **Complete Basalt Kits**

ekEnding, Inc.

| Part #         | Kit Description    | Basalt<br>Heights | Stocking<br>Code | Approximate<br>Ship Weight | List<br>Price |  |
|----------------|--------------------|-------------------|------------------|----------------------------|---------------|--|
| <b>HBR3ASL</b> | 3pk short basalts  | 10", 14", 20"     | 41052804         | 285 lbs.                   | \$1416.19     |  |
| HBR3BSL        | 3pk medium basalts | 14", 20", 27"     | 81245171         | 390 lbs.                   | \$1672.69     |  |
| HBR3CSL        | 3pk tall basalts   | 20", 27", 35"     | 51455055         | 450 lbs.                   | \$1952.49     |  |
| HBR35KL        | Single basalt kit  | 35"               | 2600053          | 250 lbs.                   | \$804.49      |  |

#### **Basalt Columns Only**

•

- Buy individual sizes or in 3 packs and save!
- Recommended flow rate of 200 400 gph per column
- Ideal for use with FBL40 or FBL48 basins, use concrete blocks in basin for added support for these heavy weight columns
- Basalts can be ordered individually or in a three piece set
- Order plumbing kit separately on page 19



LED statuary light sets available on page 19 for basalts on this page



|      | Part # | Description                             | Approximate<br>Diameter | Stocking<br>Code | Approximate<br>Ship Weight | List<br>Price |
|------|--------|---|-------------------------|------------------|----------------------------|---------------|
|      | HBR10  | 10" polished top basalt column          | 6" - 8"                 | 3161326          | 44 lbs.                    | \$215.09      |
|      | HBR14  | 14" polished top basalt column          | 7" - 9"                 | 2212391          | 65 lbs.                    | \$283.19      |
|      | HBR20  | 20" polished top basalt column          | 7" - 9"                 | 9288378          | 82 lbs.                    | \$384.49      |
|      | HBR27  | 27" polished top basalt column          | 8" - 11"                | 4368178          | 120 lbs.                   | \$490.89      |
|      | HBR35  | 35" polished top basalt column          | 8" - 11"                | 6438078          | 148 lbs.                   | \$584.09      |
| Save | HBR3A  | 3pk basalt columns - 10", 14", 20"      | varies                  | 7562498          | 190 lbs.                   | \$749.99      |
| 10%  | HBR3B  | 3pk basalt columns - 14", 20", 27"      | varies                  | 1738596          | 267 lbs.                   | \$984.79      |
| Save | HBR3C  | 3pk basalt columns - 20", 27", 35"      | varies                  | 8929992          | 350 lbs.                   | \$1239.99     |
| 20%  | HBR3CP | Pallet of 15 - five each: 20", 27", 35" | varies                  | 54108497         | 2000 lbs.                  | \$5477.99     |

Buy a crate of five (5) sets of 20", 27" and 35" basalts

(15 total pieces) and save 20%



## Basalts Tranquil Décor

### Large Polished Top Basalt Fountain Three Piece Set

SINCE **1970** 

## Ideal for commercial and upscale residential installations

#### **Basalt features**

- Three piece set of basalts with polished tops spills water from all sides.
- 10" to 12" average diameter

EasyPro

- 32", 38" and 44" tall with polished tops
- Core drilled with a 1¼" (32 mm) hole from end to end, the last 1½" is enlarged to 1¾" (37 mm) to hide light ring (page 19)
- Due to natural characteristics of the basalts the size, weight and number of sides will vary





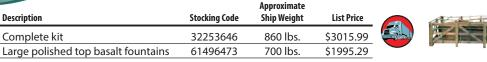






#### HBR3DKSL Basalt Kits include

- Three basalt columns
- FBL58 basin with support blocks (4)
- MP1000 pump
- Splitter and plumbing kit
- LED8B3 light kit



For protection, these basalt kits ship in crates

### **Corona Basalt**

#### Casually formal with a polished top and one irregular side

#### **Basalt features**

Part #

**HBR3DKSL** 

**HBR3DK** 

- Awesome display running or not!
- 35" tall with 14" to 16" average diameter
- Each column is core drilled with a 1¼" (32 mm) hole from end to end, the last 1½" is enlarged to 1¾" (37 mm) to hide light ring (page 19)
- Due to natural characteristics of the basalts - the size, weight and number of sides will vary

#### Kit includes

.

- Basalt column
  - FBL48 basin with
- support blocks
- MP575 pumpPlumbing kit
- Tranibing kit
- LED8B light kit





| Part # | Description     | Stocking Code | Approximate<br>Ship Weight | List Price |  |
|--------|-----------------|---------------|----------------------------|------------|--|
| HTP35K | Complete kit    | 41169478      | 600 lbs.                   | \$1566.39  |  |
| HTP35  | 35" basalt only | 3877729       | 500 lbs.                   | \$1170.29  |  |

### EASYPRO.COM



## Tranquil Décor Basalts





Natural top basalts only (without basin, pump, etc.) also available below

Single 35" natural top basalt kit



Underwater Warehouse (PA)

HBS35KL





\$751.29

#### **Natural Top Basalts Only**

- Buy individually or in a 3 pack and save 10%
- Recommended flow rate of 200 400 gph per column

6560158

- Ideal for use with FBL40 or FBL48 basins, use concrete blocks in basin for added support for heavy weight columns
- Order plumbing kit separately on page 19
- Light kits available on page 19 (LED8B, LED8B3)

|        |   | Approximate   |             |            |  |
|--------|---|---------------|-------------|------------|--|
| Part # | Description                             | Stocking Code | Ship Weight | List Price |  |
| HBS20  | 20" natural top basalt                  | 3232644       | 70 lbs.     | \$310.19   |  |
| HBS27  | 27" natural top basalt                  | 6306971       | 110 lbs.    | \$409.29   |  |
| HBS35  | 35" natural top basalt                  | 8395179       | 155 lbs.    | \$526.89   |  |
| HBS3C  | 3pk natural top basalts - 20", 27", 35" | 3787497       | 335 lbs.    | \$1049.99  |  |

250 lbs.



#### Set of 3 Natural Top Basalts

#### **Basalt features**

- Each column is core drilled with a 1¼" (32 mm) hole from end to end, the last 1½" is enlarged to 1¾" (37 mm) to hide light ring (page 19)
- Due to natural characteristics of the basalts the size, weight and number of sides will vary

#### HBS3CSL Complete kit includes

- Three basalts approximately 20", 27" and 35" tall by 7"-11" diameter (varies)
- FBL48 basin with support block
- MP1000 pump
- Splitter and plumbing kit
- LED8B3 light kit

#### HBS35KL

#### Single 35" kit includes

- 35" basalt
- RBH29 basin
- MP230 pump
- LED8B light
- Plumbing kit





## Basalts Tranquil Décor

### Impressive 7' Height! **Large Natural Top Basalts** Take your bubbling rock installations to a whole new level with these large basalts Sold as three piece set, these natural basalts are ideal for commercial and upscale residential installations 14" to 18" average diameter 3', 5' and 7' tall, natural cut tops 2" inlet hole is core drilled in the side for use with 11/2" pipe, smooth bottom allows for easier installation Install using an offset reservoir system, as illustrated below. Rivertown Landscapes (MI) For protection, these basalt kits ship in crates

| Part #        | Description                        | Approximate<br>Diameter | Stocking<br>Code | Approximate<br>Ship Weight | List<br>Price |  |
|---------------|------------------------------------|-------------------------|------------------|----------------------------|---------------|--|
| <b>HBR3PK</b> | Three piece real basalt column set | 12" - 18"               | 82024993         | 2200 lbs.                  | \$2699.99     |  |

## **Offset Reservoir Systems**

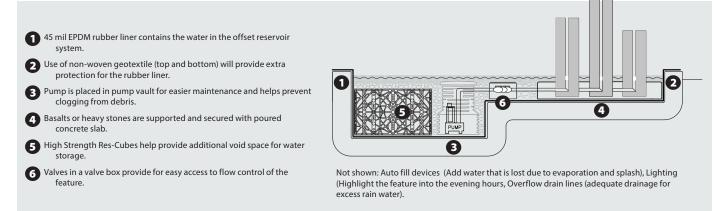
#### Large basalts or cored drill rocks are often incompatible with traditional basin applications. Their heavy weight and physical size require additional construction considerations.

Adequate support for heavy weight especially in public spaces

EasyPro

SINCE**1970** 

- · Accessible pump and plumbing for maintenance and flow control for feature
- · Appropriate reservoir size to account for size of feature and desired flow rate performance



Chlorinated systems will not be compatible with EPDM liner, however, the concept of an offset reservoir can be used with these systems. The pump and plumbing schematic with filtration systems would be similar to that of a formal fountain. A typical section view of this can be found on page 122.

## Tranquil Décor Basalts



**Dome Top Basalts** 

Set of 3 Dome Top Basalts

Dome tops spill water from all sides

and number of sides will vary HRD3CSL Complete kit includes

7"-11" diameter (varies) FBL48 basin with support block MP1000 pump

 Splitter and plumbing kit LED8B3 light kit

**HRD35KL Single kit Includes** 

 RBH29 basin MP230 pump

LED8B light kit

Plumbing kit

Each column is core drilled with a 11/4" (32 mm) hole from end to end, the last 11/2" is enlarged to 13/8" (37 mm) to hide light ring

Due to natural characteristics of the basalts - the size, weight

Three basalts approximately 20", 27" and 35" tall by

**Basalt features** 

(page 19)



#### Dome top basalts only (without basin, pump, etc.) also available below

#### **Complete Dome Top Basalt Kits**

#### Approximate Part # Description Stocking Code Ship Weight List Price **HRD3CSL** Dome top basalts complete kit 21545036 490 lbs. \$2072.49 HRD35KL Single 35" Dome top basalt kit\* 7625992 280 lbs. \$838.99



- Buy individually or in a 3 pack and save 10%
- Recommended flow rate of 200 400 gph per column
- Ideal for use with FBL40 or FBL48 basins, use concrete blocks in basin for added support for these heavy weight columns
- · Order individually or in 3 piece set
- Order plumbing and light kits separately on page 19

| Part # | Description                          | Stocking Code | Ship Weight | List Price |               |
|--------|--------------------------------------|---------------|-------------|------------|---------------|
| HRD20  | 20" dome top basalt                  | 3323174       | 95 lbs.     | \$430.89   |               |
| HRD27  | 27" dome top basalt                  | 6402221       | 125 lbs.    | \$536.29   | <u>E9-5</u> ) |
| HRD35  | 35" dome top basalt                  | 8465979       | 185 lbs.    | \$621.29   |               |
| HRD3C  | 3pk dome top basalts - 20", 27", 35" | 51012492      | 405 lbs.    | \$1,349.99 |               |

Save 10%

#### Basalt kit installation video is available on our website: easypro.com/videos





compact ground under basin

> 2 Install hasin - level and backfill



**3** Place basalts, using shims to level





HRD35KL

× 800-448-3873





### **Step Top Basalts**

EasyPro

#### Set of 3 Step Top Basalts

#### **Basalt features**

Each column is core drilled with a 11/4" (32 mm) hole from end to end, the last 11/2" is enlarged to 13/8" (37 mm) to hide light ring (page 19)

SINCE **1970** 

- · Decoratively carved top spills water down
- Due to natural characteristics of the basalts the size, weight and number of sides will varv

#### HST3CSL Complete kit includes

- Three basalts approximately 20", 27" and 35" tall by 8"-10" diameter (varies)
- FBL48 basin with support block
- MP1000 pump
- Splitter and plumbing kit
- LED8B3 light kit

#### HST35KL Single kit Includes

- RBH29 basin
- MP230 pump •
- · LED8B light kit
- · Plumbing kit

#### **Complete Step Top Basalt Kits**

| Part #  | Description                    | Stocking Code | Ship Weight | List Price | _ |
|---------|--------------------------------|---------------|-------------|------------|---|
| HST3CSL | Step Top basalts complete kit  | 21830255      | 550 lbs.    | \$2453.09  |   |
| HST35KL | Single 35" Step Top basalt kit | 4724883       | 225 lbs.    | \$970.99   | - |

#### **Step Top Basalts Only**

- Buy individual sizes or in three piece set and save 10%
- Recommended flow rate of 200 400 gph per column
- Ideal for use with FBL40 or FBL48 basins, use concrete blocks in basin for added support for these heavy weight columns
- Order individually or in 3 piece set order plumbing kit separately on page 19

| Part # | Description                          | Stocking Code | Approximate<br>Ship Weight | List Price |   |
|--------|--------------------------------------|---------------|----------------------------|------------|---|
| HST20  | 20" Step Top basalt                  | 9413993       | 100 lbs.                   | \$551.99   |   |
| HST27  | 27" Step Top basalt                  | 9486748       | 150 lbs.                   | \$648.99   | - |
| HST35  | 35" Step Top basalt                  | 6555895       | 200 lbs.                   | \$741.19   |   |
| HST3C  | 3pk Step Top basalts - 20", 27", 35" | 71237426      | 450 lbs.                   | \$1649.89  |   |





Basalts are the perfect solution for adding structural interest to a pond!



Save 10%

#### Basalt kit installation video is available on our website: easypro.com/videos



**4** Install pump into basin and plumb columns

> 5 Install LED lights



6 Fill basin with water, landscape and enjoy!



EASYPRO.COM



## Tranquil Décor Basalts





## **Bevel Sided Basalt**

#### 16" tall, polished on two sides with smooth polished top

#### **Basalt features**

- 14" to 16" average diameter
- Column is core drilled with a 1%" (32 mm) hole from end to end, the last 1%" is enlarged to 1%" (37 mm) to hide light ring (page 19)
- Due to natural characteristics of the basalts the size, weight and number of sides will vary

#### Kit includes

- Basalt column
- RBH29 basin
- MP230 pump
- Plumbing kit
- LED8B light kit

|        |                 |               | Approximate |            |   |
|--------|-----------------|---------------|-------------|------------|---|
| Part # | Description     | Stocking Code | Ship Weight | List Price |   |
| HPS16K | Complete Kit    | 3562858       | 205 lbs.    | \$754.99   | - |
| HPS16  | 16" Basalt Only | 8373122       | 175 lbs.    | \$497.49   | - |
|        |                 |               |             |            |   |

### **Polished Side Basalt**

#### 39" tall, polished side basalt



#### **Basalt features**

- Awesome display running or not!
- 14" to 16" average diameter
- Each column is core drilled with a 1¼" (32 mm) hole from end to end, the last 1½" is enlarged to 1¾" (37 mm) to hide light ring (page 19)

#### **Kit includes**

- Basalt column
- FBL48 basin with support blocks
- MP575 pump
- Plumbing kit
- LED8B light kit



• Due to natural characteristics of the basalts the size, weight and number of sides will vary

|        |                 | Approximate   |             |            |   |  |
|--------|-----------------|---------------|-------------|------------|---|--|
| Part # | Description     | Stocking Code | Ship Weight | List Price |   |  |
| HPS39K | Complete Kit    | 21050194      | 600 lbs.    | \$1407.39  |   |  |
| HPS39  | 39" Basalt Only | 5749473       | 500 lbs.    | \$999.29   |   |  |
|        |                 |               |             |            | - |  |



800-448-3873

× 16 t

## Basalts Tranquil Décor

## **Levitation Fountain**

## A unique, low-profile work of art that appears to float above the splash zone

SINCE**1970** 

#### **Basalt features**

- 24" diameter x 12" tall with a 6" pedestal
- Core drilled with a 1¼" (32 mm) hole from end to end, the last 1½" is enlarged to 1¾" (37 mm) to hide light ring (page 19)
- Unique, low-profile look


EasyPro

 Due to natural characteristics of the basalts the size and weight will vary

#### HBLV2KL Complete kit includes

- Levitation stone fountain
- FBL48 basin with two support blocks
- MP575 pump
- Plumbing kit
- LED8B light kit

Each fountain arrives completely protected in wooden crate



|         |                                  |               | Approximate |            |  |
|---------|----------------------------------|---------------|-------------|------------|--|
| Part #  | Description                      | Stocking Code | Ship Weight | List Price |  |
| HBLV2KL | Levitation Fountain complete kit | 31646909      | 717 lbs.    | \$2203.29  |  |
| HBLV2   | Levitation Fountain Only         | 41311823      | 617 lbs.    | \$1749.09  |  |

### **Triad Fountain**

#### Left, right and center. The best things come in threes!

Three independent waterflows are ready to take center stage in your next installation.

#### **Basalt features**

- 48" long x 24" wide x 12" tall
- Three core drilled holes each is 1¼" (32 mm) hole from end to end, the last 1½" is enlarged to 1¾" (37 mm) to hide light ring (page 19)
- · Each hole is plumbed separately
- Use PK3LG friction rings (page 19) around tubing to seal hole for maximum effect
- · Polished top with natural sides and chiseled ends
- Too large for a standard basin. These large basalts work best with an offset reservoir system. See bottom of page 13.
- Due to natural characteristics of the basalt the size, weight and color will vary





For protection, Triad Fountains ship in crates

| Part # | Description         | Stocking Code | Approximate<br>Ship Weight | List Price |
|--------|---------------------|---------------|----------------------------|------------|
| HTR3F  | Triad Fountain Only | 42230043      | 1410 lbs.                  | \$2973.39  |

## Tranquil Décor Basalts

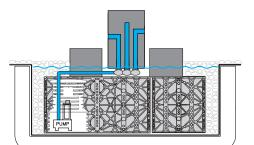




## **Trilogy Falls Basalt Set**

Four stones. Three water flows. Too beautiful. One awesome display!

- Three water flows make a stunning 360° display.
- · Recommended flow rate: 2000 to 3000 gph total
- 7' to 9' diameter minimum splash zone recommended (varies by actual stone size and flow rate)
- Due to natural characteristics of the basalts the size, weight and number of sides will vary



**Trilogy Falls Basalt Set Installation** 



|        |                          |               | Approximate |            |  | See videos of this, and |
|--------|--------------------------|---------------|-------------|------------|--|-------------------------|
| Part # | Description              | Stocking Code | Ship Weight | List Price |  | our other fountains     |
| HBF30  | Trilogy Falls Basalt Set | 62393093      | 2000 lbs.   | \$3190.79  |  | on our Youtube channel! |



800-448-3873

### **Bamboo Basalt Fountain Set**

## Blending the classic tranquility of a bamboo fountain with a stately basalt stone

#### **Basalt features**

- Taller basalt is core drilled with 1¼" (32 mm) hole at the bottom and connects to the side hole for
  - bamboo attachment. Water cascades from the bamboo spout to lower basalt stone, which overflows to basin below.
  - Due to natural characteristics of the basalts the size, weight and number of sides will vary

#### HBB39K Complete kit includes

- 39" Pillar basalt approx. 8"-10" diameter
- 8"-10" tall lower stone approx. 12"-15" diameter
- Long-lasting synthetic bamboo spout
- FBL48 basin with support block
- MP230 pump
- Plumbing kit

|                        |                        | Approximate                     |   |  |
|------------------------|------------------------|---------------------------------|---|--|
| Description            | Stocking Code          | Ship Weight                     | List Price  |  |
| <b>9K</b> Complete Kit | 11044578               | 420 lbs.                        | \$1394.69   |  |
| 9 2pc Fountain w/spout | 9778573                | 320 lbs.                        | \$1038.09   |  |
|                        | <b>9K</b> Complete Kit | <b>9K</b> Complete Kit 11044578 | Description         Stocking Code         Ship Weight           9K         Complete Kit         11044578         420 lbs. | DescriptionStocking CodeShip WeightList Price9KComplete Kit11044578420 lbs.\$1394.69 |





## **Mag Drive Pumps**

#### Perfect submersible pump for fountains and bubbler features

SINCE**1970** 

- Compact, energy efficient design
- · Oil free, environmentally safe

EasyPro

- Built in adjustable flow control •
- 115 volts 60 Hz
- One year warranty
  - MP295, MP425, MP575 have 1/2" female threaded outlet
  - MP1000 has <sup>3</sup>/<sub>4</sub>" female threaded outlet



| Part # | Maximum<br>gph | Watts | Barb Outlet<br>Sizes | Cord<br>Length | Maximum<br>Head | Dimensions<br>(H x W x D) | Case<br>Quantity | Stocking<br>Code | Ship<br>Weight | List<br>Price | 0                 |
|--------|----------------|-------|----------------------|----------------|-----------------|---------------------------|------------------|------------------|----------------|---------------|-------------------|
| MP85   | 85             | 2     | 1⁄2"                 | 6'             | 26"             | 1.22" x 1.73" x 1.97"     | 6                | 211193           | 2 lbs.         | \$15.99       |                   |
| MP125  | 125            | 5     | 1⁄2"                 | 6'             | 28"             | 2.01" x 1.61" x 2.36"     | 6                | 812597           | 2 lbs.         | \$17.99       | (RETAIL)<br>READY |
| MP155  | 155            | 5     | 1⁄2"                 | 6'             | 37"             | 2.01" x 1.61" x 2.56"     | 6                | 613997           | 2 lbs.         | \$19.99       |                   |
| MP230  | 230            | 13    | 1⁄2"                 | 13'            | 60"             | 2.60" x 2.01" x 2.95"     | 6                | 720991           | 2 lbs.         | \$29.99       | 5%                |
| MP295  | 295            | 17    | 1/2", 5/8", 3/4"     | 13'            | 60"             | 2.95" x 2.24" x 3.54"     | 6                | 136675           | 3 lbs.         | \$52.39       | CASE DISCOUNT     |
| MP425  | 425            | 27    | 1/2", 5/8", 3/4"     | 13'            | 98"             | 3.35" x 2.68" x 4.02"     | 4                | 842901           | 3 lbs.         | \$61.29       |                   |
| MP575  | 575            | 44    | 1/2", 5/8", 3/4"     | 13'            | 98"             | 3.82" x 2.91" x 4.41"     | 4                | 151793           | 3 lbs.         | \$73.99       |                   |
| MP1000 | 1000           | 93    | 1⁄2", 3⁄4", 1"       | 13'            | 108"            | 4.53" x 3.27" x 5.20"     | 4                | 883992           | 4 lbs.         | \$119.99      |                   |

## **Statuary Splitter**

1/2" and 3/4" stepped barb fittings on inlet and outlet

|        | dual flow cont<br>on each line | rol              |                |               |
|--------|--------------------------------|------------------|----------------|---------------|
| Part # | Case<br>Quantity               | Stocking<br>Code | Ship<br>Weight | List<br>Price |
| тพรз   | 12                             | 311097           | 1 lb.          | \$14.79       |

## **Statuary Splitter**

Ideal for operating multiple pieces of statuary off one pump

#### SS4 Splitter

- Connect end to end to make 8, 12, 16, etc. manifolds
- Handles up to 1200 gph flow
- Can be used with water or air pumps



| Part # | Size                  | Stocking<br>Code | Ship<br>Weight | List<br>Price |
|--------|-----------------------|------------------|----------------|---------------|
| SS4    | 3/4" with 1/2" valves | 137497           | 1 lb.          | \$49.99       |

#### Specialty fittings for SS4 outlet to statuary tubing:

| SS41238 | <sup>1</sup> / <sub>2</sub> " fpt x <sup>3</sup> / <sub>8</sub> " barb | 71602 | 1 lb. | \$2.29 |
|---------|--|-------|-------|--------|
| SS41212 | <sup>1</sup> / <sub>2</sub> " fpt x <sup>1</sup> / <sub>2</sub> " barb | 31678 | 1 lb. | \$2.39 |
| SS41234 | <sup>1</sup> / <sub>2</sub> " fpt x <sup>3</sup> / <sub>4</sub> " barb | 42937 | 1 lb. | \$4.19 |

## **LED Statuary Light Set**

- Designed for use with most Tranquil Décor fountains and basalts
- Cool white light
- Removable barbed inlet fitting for use with ¾" tubing
- 1<sup>3</sup>/<sub>8</sub>" diameter
- 12 per case
- 10' power cord between light and transformer

| 5      |                               |                  | •              |               | RETAIL    |
|--------|-------------------------------|------------------|----------------|---------------|-----------|
| Part # | Description                   | Stocking<br>Code | Ship<br>Weight | List<br>Price | 5%        |
| LED8B  | LED Light & 5w Transformer    | 327994           | 2 lbs.         | \$39.99 🛡     | MAP       |
| LED8B3 | 3 LED Lights & 5w Transformer | 155997           | 3 lbs.         | \$79.99 🛡     | PROTECTED |

### **Plumbing Kits for Basalts**





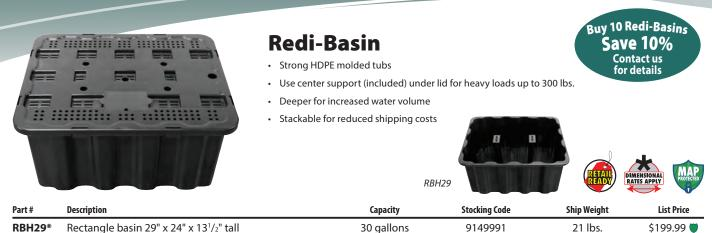
- Connect pump to basalt columns .
- 13/8" O.D. friction ring holds tubing inside basalt and seals hole for best bubbling effect
- PK1L includes 5' of <sup>3</sup>/<sub>4</sub>" tubing and one friction ring
- . PK3L includes splitter, 16' of 3/4" tubing and three friction rings

| Part #   | Stocking Code | Ship Weight | List Price |
|--|---------------|-------------|------------|
| PK1L Single  | 58176         | 1 lb.       | \$10.89    |
| PK3L Triple  | 929993        | 1 lb.       | \$39.99    |
| PK3LG 1 <sup>3</sup> / <sub>8</sub> " O.D. Friction Ring | 82248         | _           | \$2.99 ea. |

## EASYPRO.COM



## Tranquil Décor Fountain Basins





## **Heavy Duty Round Basin**

#### Roto-molded for superior strength

- Molded center section has multiple legs for increased load capacity
- Ideal for use with concrete statuary, vases, rocks and fountains
- 19 gallon capacity, 28" diameter x 12" tall
- Two-part basin with bottom tub and molded center section



EasyPro

SINCE 1970

|        |                        |               |             | $\mathbf{v}$ |
|--------|------------------------|---------------|-------------|--------------|
| Part # | Description            | Stocking Code | Ship Weight | List Price   |
| FB28E* | Heavy duty round basin | 3164997       | 21 lbs.     | \$219.99 🛡   |



## **Medium Duty Square Basin**

## Ideal for small statues, vases or rocks where splash is minimal

- Pump access door for easy removal and service
- Fine mesh screen and supports included
- Mag drive pumps from 120 gph to 600 gph are recommended

Heavy duty square basin

15 gallon capacity, 26" x 26" x 12" tall
 Part # Description

|               | DIMENSIONAL<br>RATES APPLY | MAP<br>PROTECTED |           |
|---------------|----------------------------|------------------|-----------|
| Stocking Code | Ship Weight                | L                | ist Price |
| 6164996       | 19 lbs.                    | \$2              | 19.99 🛡   |

FWB48 basin with optional FWB48SM

splash mat



800-448-3873

## Half Basin

EFB26\*

#### Ideal for use with wall block

- Install on decks, patios, indoors above grade or buried
- One piece, half circle design fits snug to wall, easy to install
- Includes anti-splash strip to minimize water loss, larger splash mat is available for use with extended lip spillways
- Use WFS37HB auto-fill valve assembly kit (page 22) to maintain water level
- 35 gallon capacity, 1" threaded outlet
- 48"L x 24"W x 15<sup>1</sup>/<sub>2</sub>"H

| ble | READ | DIMENSION<br>RATES API |
|-----|------|------------------------|
|     | MAD  | MADE                   |

| Part #  | Description                           | Stocking Code | Ship Weight | List Price |
|---------|---------------------------------------|---------------|-------------|------------|
| FWB48*  | 48" half basin                        | 7236243       | 28 lbs.     | \$314.99 🛡 |
| FWB48SM | 14" x 39" extended surface splash mat | 124792        | 3 lbs.      | \$30.99    |





## Fountain Basins







Carolina Waterscapes (NC)

#### WeekEnding, Inc. (MI)

Nature's Green Nursery (OH)

### **Economy Fountain Basins**

#### Versatile basins — ideal for use with a variety of fountain pieces

- Clear span grating no legs for easy pump installation and removal
- Designed for concrete blocks to sit under grating which great increases load capacity!
- 100 pound load rating with grating only, 500+ pounds when . with blocks
- 40", 48" and 58" sizes available

| atly   |     |  |
|--------|-----|--|
| n used | H A |  |

Optional fine screen mesh, Part #FSB18

| Part # | Description                       | Capacity   | Height | Stocking Code | Ship Weight | List Price | MADE IN |
|--------|-----------------------------------|------------|--------|---------------|-------------|------------|---------|
| FBL40  | 40" basin w/bench grating         | 30 gallons | 11¾"   | 6254992       | 24 lbs.     | \$339.99 🛡 |         |
| FBL48  | 48" basin w/bench grating         | 46 gallons | 11¾"   | 3299998       | 35 lbs.     | \$399.99 🖤 |         |
| FBL58  | 58" basin w/bench grating         | 68 gallons | 11¾"   | 3487498       | 62 lbs.     | \$649.99 🖱 | MAP     |
| FSB18  | Optional fine screen for FBL40/48 | —          | —      | 69745         | 2 lbs.      | \$12.99    | 9       |

## **Heavy Duty Fountain Basins**

#### **Roto-molded for superior strength**

- Engineered to be self supporting, so no cement blocks . or other props are needed to support the grating
- Has the thickest, strongest grating of any similar product. Features pump access door for easy pump removal/service and fine mesh screen
- Measuring 50" x 50" x 14" deep, basin is ideal for large • individual features or can hold multiple smaller pieces for an impressive display, pumps up to 3200 gph can be used



Underwater Warehouse (PA)

#### Ideal for use with statuary, vases, rocks and fountains

- · Support grates have multiple legs for increased load capacity
- Four access doors allow for multiple pumps, auto-fill, underwater lights or can be used as plant pockets
- Measures 58" x 58" x 11¾" deep
- Molded columns transfer weight to the ground below. Can also be filled with concrete to create pillars for heavy statuary

#### Now available with bench grating - see above





EASYPRO.COM

21

## Vianti Falls Spillway Kits


2



# KITSEverything you need to build a<br/>simple yet beautiful waterfall<br/>in virtually any block wall!

- Molded basin
- Stainless steel spillway
- EasyPro<sup>®</sup> mag drive pump
- PVC flex pipe and fittings
- Auto fill valves sold separately. Use WFS37 for 11" kits (see page 47) or use WFS37HB for 23" & 35" kits (see below).





#### Spillway kits feature 2" lip

| Part #  | Description                                   | Pump Included | Basin Included | Stocking Code | Ship Weight | List Price  |
|---------|---|---------------|----------------|---------------|-------------|-------------|
| HB11K   | 11½" Vianti Falls kit - no lights             | EP850         | RBH29          | 2499713       | 28 lbs.     | \$668.99 🛡  |
| HB11KB  | 11½" Vianti Falls kit - blue lights           | EP850         | RBH29          | 1570956       | 30 lbs.     | \$763.99 🛡  |
| HB11KW  | 11½" Vianti Falls kit - white lights          | EP850         | RBH29          | 7570953       | 30 lbs.     | \$763.99 🛡  |
| HB23K   | 23½" Vianti Falls kit - no lights             | EP1350        | FWB48          | 3677556       | 54 lbs.     | \$906.19 🖤  |
| HB23KB  | 23½" Vianti Falls kit - blue lights           | EP1350        | FWB48          | 9811354       | 55 lbs.     | \$1085.69 🛡 |
| HB23KW  | 23½" Vianti Falls kit - white lights          | EP1350        | FWB48          | 3811356       | 55 lbs.     | \$1085.69 🛡 |
| HB35K   | 35½" Vianti Falls kit - no lights             | EP2200        | FWB48          | 3830781       | 62 lbs.     | \$1112.39 🛡 |
| HB35KB  | 35½" Vianti Falls kit - blue lights           | EP2200        | FWB48          | 51016023      | 63 lbs.     | \$1359.39 🛡 |
| HB35KW  | 351/2" Vianti Falls kit - white lights        | EP2200        | FWB48          | 41016026      | 63 lbs.     | \$1359.39 🖱 |
| WFS37HB | Auto fill valve assembly kit for Vianti Falls | —             |                | 750998        | 1 lb.       | \$67.99 🖤   |

#### Spillway kits with extended lip include 6" lip spillway and larger splash mat

| Part #   | Description  | Pump Included | Basin Included | Stocking Code | Ship Weight | List Price  |
|----------|--|---------------|----------------|---------------|-------------|-------------|
| HB11KEX  | 11½" Vianti Falls kit w/extended lip spillway - no lights      | EP850         | RBH29          | 5560989       | 29 lbs.     | \$750.69 🛡  |
| HB11KBEX | 111/2" Vianti Falls kit w/extended lip spillway - blue lights  | EP850         | RBH29          | 7632229       | 31 lbs.     | \$845.69 🛡  |
| HB11KWEX | 11½" Vianti Falls kit w/extended lip spillway - white lights   | EP850         | RBH29          | 3632228       | 31 lbs.     | \$845.69 🛡  |
| HB23KEX  | 23½" Vianti Falls kit w/extended lip spillway - no lights      | EP1350        | FWB48          | 3783937       | 57 lbs.     | \$1046.09 🖤 |
| HB23KBEX | 231⁄2" Vianti Falls kit w/extended lip spillway - blue lights  | EP1350        | FWB48          | 6917734       | 57 lbs.     | \$1225.59 🖤 |
| HB23KWEX | 231/2" Vianti Falls kit w/extended lip spillway - white lights | EP1350        | FWB48          | 2917736       | 57 lbs.     | \$1225.59 🛡 |
| HB35KEX  | 35½" Vianti Falls kit w/extended lip spillway - no lights      | EP2200        | FWB48          | 5933414       | 64 lbs.     | \$1247.29 🛡 |
| HB35KBEX | 351/2" Vianti Falls kit w/extended lip spillway - blue lights  | EP2200        | FWB48          | 51118653      | 65 lbs.     | \$1494.29 🖱 |
| HB35KWEX | 351/2" Vianti Falls kit w/extended lip spillway - white lights | EP2200        | FWB48          | 21118657      | 65 lbs.     | \$1494.29 🛡 |

## Fire it up ...

### Add the mesmerizing effect of fire to Vianti Falls features!

You've already got the earth, air and water. Let EasyPro's staff help you bring the final element to your next project. Contact us for Vianti Falls fire options.



## Vianti Falls Spillways



ā

SPILLWAYS

**Clog - Free** 

Design

S

Available with standard 2" lip (above left) or 6" extended lip (above right)!

CF**1970** 

#### Stainless steel for maximum strength

• Available in a variety of sizes and styles

**EasyPro** 

- Rated for ten gallons per minute flow per foot of width
- LED light strips can be used on spillways see pages 52 and 54
- Internal baffle calms incoming water creating even, smooth flow over lip
- · Ideal for formal features, signs and other unique features
- 3 year warranty

| Part #  | Spillway<br>Width | Spillway<br>Lip Style | Quantity<br>1" Inlets | Recommended<br>Flow (gph) | Stocking<br>Code | Ship<br>Weight | List<br>Price |
|---------|-------------------|-----------------------|-----------------------|---------------------------|------------------|----------------|---------------|
| SSS11   | 11½"              | 2" lip                | 1                     | 600                       | 7232573          | 4 lbs          | \$310.09 🛡    |
| SSS23   | 231⁄2"            | 2" lip                | 1                     | 1200                      | 9268725          | 8 lbs.         | \$358.29 🛡    |
| SSS35*  | 35½"              | 2" lip                | 2                     | 1800                      | 4359848          | 12 lbs.        | \$479.79 🛡    |
| SSS47*  | 471⁄2"            | 2" lip                | 2                     | 2400                      | 1415276          | 17 lbs.        | \$553.69 🛡    |
| SSS59*  | 59½"              | 2" lip                | 3                     | 3000                      | 8627825          | 20 lbs.        | \$837.09 🛡    |
| SSS71*  | 71½"              | 2" lip                | 3                     | 3600                      | 3655123          | 26 lbs.        | \$873.49 🛡    |
| SSS611  | 11½"              | 6" lip                | 1                     | 600                       | 8297075          | 5 lbs.         | \$396.09 🛡    |
| SSS623  | 231⁄2"            | 6" lip                | 1                     | 1200                      | 4354741          | 10 lbs.        | \$472.99 🛡    |
| SSS635* | 35½"              | 6" lip                | 2                     | 1800                      | 5443099          | 14 lbs.        | \$590.79 🛡    |
| SSS647* | 471⁄2"            | 6" lip                | 2                     | 2400                      | 8472872          | 23 lbs.        | \$630.49 🛡    |
| SSS659* | 59½"              | 6" lip                | 3                     | 3000                      | 2749693          | 28 lbs.        | \$999.59 🖱    |
| SSS671* | 71½"              | 6" lip                | 3                     | 3600                      | 11132276         | 36 lbs.        | \$1509.69 🛡   |

#### Fittings are not included -Use the fittings below for tubing connections

| MA10 1" PVC male adapter (mpt x slip)          | 71493 | 1 lb. | \$2.29 |
|--|-------|-------|--------|
| <b>STL10T</b> 1" PVC street elbow (mpt x slip) | 23447 | 1 lb. | \$5.29 |
| TA100E 1" barbed 90° elbow (mpt x barb)        | 92653 | 1 lb. | \$3.79 |





Great Lakes Landscape (MI)



Lan-De-Con (MN)



LED - Soft White





Change it up with CODIO Color Changing LED Lighting

for pricing and ordering info



#### Vianti Fa wavs





<sup>'</sup>Lip Spillways Extended 15"

Ideal for windy locations — extends waterfall out away from wall

| Part #  | Spillway<br>Width | Spillway<br>Lip Style | Quantity<br>1" Inlets | Recommended<br>Flow (gph) | Stocking<br>Code | Ship<br>Weight | List<br>Price |
|---------|-------------------|-----------------------|-----------------------|---------------------------|------------------|----------------|---------------|
| SSS1535 | 35½"              | 15" lip               | 2                     | 1800-2700                 | 2693595          | 22 lbs.        | \$924.79 🛡    |
| SSS1547 | 471⁄2"            | 15" lip               | 2                     | 2400-3600                 | 9884394          | 33 lbs.        | \$1179.19 🛡   |
| SSS1559 | 59½"              | 15" lip               | 3                     | 3000-4500                 | 71090191         | 40 lbs.        | \$1453.59 🛡   |
| SSS1571 | 71½"              | 15" lip               | 3                     | 3600-5400                 | 81556623         | 55 lbs.        | \$2075.49 🛡   |
|         |                   |                       |                       |                           |                  |                |               |



## ianti/alls Wall Scuppers

A classic stand-alone water feature or use as a tasteful accent in any formal water feature



**American Made!** 

- 304 stainless steel
- Electropolished for extra protection in pools and other chlorinated systems.
- · Bonding lugs added



- Round #SWS2RN
- 2" dia. by 8" long • 3<sup>1</sup>/<sub>2</sub>" dia. round trim plate



Channel #SWS3RN • 3"w x 2"h x 11" long

• No trim plate



Diamond #SWS2DN • 2" dia. by 8" long

• 4<sup>1</sup>/<sub>2</sub>" x 6<sup>1</sup>/<sub>2</sub>" diamond trim plate

|           | Part # | Description                                 | <b>Recommended Flow Rate</b> | Inlet  | Stocking Code | Ship Weight | List Price |
|-----------|--------|---|------------------------------|--------|---------------|-------------|------------|
| MAP       | SWS2RN | 2" round wall scupper w/round wall plate    | 5-10 gpm                     | 1" fpt | 5149998       | 3 lbs.      | \$199.99 🖱 |
| PROTECTED | SWS2SN | 2½" x 2½" square scupper                    | 5-10 gpm                     | 1" fpt | 6179997       | 4 lbs.      | \$239.99 🛡 |
|           | SWS3RN | 3" wide x 2" high channel/rectangle scupper | 5-10 gpm                     | 1" fpt | 3179992       | 4 lbs.      | \$239.99 🛡 |
|           | SWS2DN | 2" round wall scupper w/diamond plate       | 5-10 gpm                     | 1" fpt | 2149991       | 3 lbs.      | \$199.99 🛡 |

Square #SWS2SN

• 21/2" x 21/2" x 11" long

• No trim plate

### **Antique Brass**

#### **Classically Beautiful**

- Solid brass fixtures with antique finish for a classic look
- Ground screw included on BWS2F and BWS2RN units
- Perfect for adding a formal look to pools and water features



#### Antique Round #BWS2F

• 2" dia. by 5½" long

• 5<sup>3</sup>/<sub>8</sub>" dia. round trim plate



Round **#BWS2RN** 

• 2" dia. by 55%" long

• 31/2" dia. round trim plate



Diamond #BWS2D

• 2" dia. by 5<sup>5</sup>/<sub>8</sub>" long

• 51/2" x 51/2" diamond trim plate

|           | Part # | Description                         | Recommended Flow Rate | Inlet   | Stocking Code | Ship Weight | List Price |
|-----------|--------|-------------------------------------|-----------------------|---------|---------------|-------------|------------|
| PROTECTED | BWS2F  | Brass 2" antique round              | 10-20 gpm             | 1½" fpt | 2134994       | 4 lbs.      | \$179.99 🛡 |
| PROTECTED | BWS2RN | Brass 2" round w/round wall plate   | 5-15 gpm              | 1½" fpt | 8104995       | 3 lbs.      | \$139.99 🛡 |
|           | BWS2D  | Brass 2" round w/diamond wall plate | 5-15 gpm              | 1½" mpt | 5104996       | 3 lbs.      | \$139.99 🛡 |





NCE1970 Waterfall Diffuser Spillways

## ECO-Series<sup>®</sup> Waterfall Diffusers



### **The Original & Still The Best!**

Faster to install than any other spillway on the market

- Ideal for use at beginning of streams and in block walls, pools and formal fountains
- Extra strong vertical rib design creates a nearly indestructible diffuser
- 3<sup>1</sup>/<sub>2</sub>" low profile makes them easy to conceal, consistent 14" depth ensures all sizes will work together
  - Load bearing design allows block to be stacked directly on diffusers
    - Units have dual 2" inlet

We offer the largest selection of waterfall spillways in the industry. ECO-Series<sup>®</sup> spillways are available in 12" to 48" widths while the patented Pro-Series modular system can be made in endless sizes and shapes.

Waterfall spillways are the perfect choice for Just-A-Falls (pond-less) systems, signs, swimming pool features and other installations where a cascade of water is desired and filtration is not needed.



UWD46

**EasyPro** 





UWD32

Made to last and faster to install than any other spillway on the market!



Extra strong, load-bearing, vertical rib design allows block and rock to be stacked on top.

| Part # | Description        | Recommended<br>Flow (gph) | Stocking<br>Code | Ship<br>Weight | List<br>Price |
|--------|--------------------|---------------------------|------------------|----------------|---------------|
| UWD16  | 16" diffuser       | 1000-4000                 | 186244           | 5 lbs.         | \$114.99 🛡    |
| UWD23  | 23" diffuser       | 1500-6000                 | 8112496          | 8 lbs.         | \$149.99 🛡    |
| UWD32  | Dual 16" diffusers | 2000-8000                 | 7172485          | 10 lbs.        | \$229.99 🛡    |
| UWD46  | Dual 23" diffusers | 3000-12000                | 5224986          | 16 lbs.        | \$299.99 🛡    |

UWD16



Out-of-the-box installation. Simply plumb into either side and it's ready to go.



Since block can be stacked on top, no additional support is needed.





## Waterfall Spillways



# **ECO-Series**<sup>®</sup>

## **One Piece Waterfall Spillways**



## **Easy Installation!**

- **Ideal for Creating Just-A-Falls Water Features**
- Roto-molded for excellent strength
- Dual inlets 2" spinwelds (pre-installed) allow for easy plumbing into either end, a plug for unused end is included, CF12E has one 1½" inlet pre-installed on back of unit
- 4" diffuser tube lays across the bottom of the spillway between inlet fittings
- Water enters from either end (or both ends) and spreads out evenly across width of spillway
  - Gravel can be used to fill the inside of the spillway creating a natural, even looking waterfall





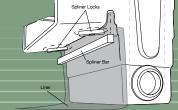




| Part #  | Description        | Dimensions (L x W x H) | Inlet Size/Location | Stocking Code | Ship Weight | List Price |                            |
|---------|--------------------|------------------------|---------------------|---------------|-------------|------------|----------------------------|
| CF12E*  | 12" spillway       | 16½" x 13" x 9"        | 1½" back            | 457748        | 5 lbs.      | \$76.99 🛡  |                            |
| CF18E*  | 18" spillway       | 22" x 14½" x 13½"      | 2" both ends        | 4119992       | 11 lbs.     | \$159.99 🛡 | THE USA                    |
| CF23E*  | 23" spillway       | 27¾" x 14½" x 13½"     | 2" both ends        | 8134991       | 12 lbs.     | \$179.99 🛡 | *                          |
| CF34E*  | 34" spillway       | 37¼" x 14½" x 13½"     | 2" both ends        | 3187492       | 22 lbs.     | \$249.99 🛡 | DIMENSIONAL<br>RATES APPLY |
| CF48E*  | 48" spillway       | 52½" x 14½" x 13½"     | 2" both ends        | 6254995       | 27 lbs.     | \$339.99 🛡 |                            |
| CF18FS* | 18" Faux Stone Lip | _                      | -                   | 128796        | 2 lbs.      | \$38.39 🖤  |                            |
| CF23FS* | 23" Faux Stone Lip | -                      | -                   | 737491        | 3 lbs.      | \$49.99 🖤  |                            |

#### Easy Install with our patented "Spliner Lock" system!

"Spliner Lock" sys No silicone. No bolts. No tools.





Inlet spinweld comes installed, simply connect incoming supply line



**Faux Stone Lip** 

For a more natural look

Connecting the liner takes only seconds using the patented Spliner Lock system!



Fill spillway with gravel/ small cobble stone, plug in pump and enjoy!





## Waterfall Spillways

### **Constructed to Last!**

#### Patented Modular, Expandable Design

**PRO-SERIES Modular Waterfall Spillways** 

Pro-Series waterfall spillways have a plastic grating just below the water level that prevents the walls from bowing when buried and also allows you to stack 3" - 4" of rock on top to hide the spillway. Straight and curved spillway sections can be connected in any configuration.

#### **Original "Straight" Spillways** Expandable and constructed to last

Straight spillways, 18" tall in widths of 18", 34" and 50" come assembled and ready to be installed. The straight, inward and outward pieces are interchangeable and can be used in any combination. Make waterfalls as narrow or as wide as you wish!

- Dual bulkheads (included) allow incoming water from either or both ends. A plug is included for whichever end is not used. .
- Waterfall spillways are designed to sit inside the liner eliminating any concerns of leaking. The liner simply goes under the spillway and up the back side. The bulkhead fitting secures liner to tub where the pipe attaches to the spillway.

|        | EWS18                    | EWS34          |                |               | EWS50       |            |                              |           |
|--------|--------------------------|----------------|----------------|---------------|-------------|------------|------------------------------|-----------|
| Part # | Description              | Inlet/Bulkhead | Spillway Width | Stocking Code | Ship Weight | List Price | *                            |           |
| EWS18* | 18" straight - assembled | 2" inlet       | 18"            | 6202495       | 19 lbs.     | \$269.99 🛡 | - DIMENSIONAL<br>RATES APPLY | MAD       |
| EWS34* | 34" straight - assembled | 2" inlet       | 34"            | 7307493       | 30 lbs.     | \$409.99 🖤 |                              | PROTECTED |
| EWS50* | 50" straight - assembled | 3" inlet       | 50"            | 5464997       | 54 lbs.     | \$619.99 🛡 |                              |           |



EWLR2 (1), EWO16 (3)

24"

### **Expandable Spillways**

#### The only expandable waterfall spillway on the market!

- With straight, inward or outward curving sections you can custom design the shape of your feature
- Waterfalls up to 34' wide have been built using this system
- · Pieces are interchangeable with straight pieces above, use in any combination
- Everything bolts together for easy assembly •

| Part # | Description                                  | Inlet/Bulkhead | Spillway Width | Stocking Code | Ship Weight | List Price |                  |
|--------|--|----------------|----------------|---------------|-------------|------------|------------------|
| EWE16* | 16" extension straight                       | _              | 16"            | 9112496       | 12 lbs.     | \$149.99   |                  |
| EWI16* | Inward curving extension                     | _              | 16"            | 2123747       | 15 lbs.     | \$164.99 🛡 | MAP<br>PROTECTED |
| EWO16* | Outward curving extension                    | _              | 24"            | 3123748       | 15 lbs.     | \$164.99 🛡 |                  |
| EWLR2* | Left and right set unassembled (for 2" pipe) | 2"             | 18"            | 6194996       | 18 lbs.     | \$259.99 🖤 |                  |
| EWLR3* | Left and right set unassembled (for 3" pipe) | 3"             | 18"            | 8277495       | 18 lbs.     | \$369.99 🖤 | $\smile$         |



EWE16 (4), EWLR3 (1), EWI16 (2), EWO16 (2)

Smalls Landscaping (IN)



EASYPRO.COM (27)



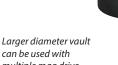
## Pump Vaults



## **Retail Pump Vaults**

- Roto-molded for excellent strength
- Ideal for use with mag drive pumps
- JAFT can be used with JAFME extension, below
- JAFL can be used with JAFVE extension, below






can be used with multiple mag drive pumps

JAFM





## **PRO-SERIES** Contractor Pump Vaults

## **Stongest in the Industry!**

Built heavy duty to withstand the weight of rock

- The slots cut in the sides allow water into the pump
- Intake tubes available for JAFM and JAFV to increase flow capacity

#### **Pump Vault Extensions**

- Flange around bottom slides right over the top edge of the main vault
  - Multiple extensions can be used if needed

Working in a tight area?

Use a Pump Vault Extension to dig your

to the pump.

reservoir deeper and still have easy access





JAFME Extension

JAFVE Extension

JAFM Vault with Intake Tube



| Part #  | Description           | Dimensions (L x W x H)   | Maximum Flow        | Stocking Code | Ship Weight | List Price | ملد                        |
|---------|-----------------------|--------------------------|---------------------|---------------|-------------|------------|----------------------------|
| JAFM*   | Small pump vault      | 16" x 16" x 22"          | 7500 gph            | 6194993       | 17 lbs.     | \$259.99 🛡 | DIMENSIONAL<br>RATES APPLY |
| JAFME*  | Small vault extension | 13" diameter x 12" tall  | _                   | 182499        | 5 lbs.      | \$109.99 🛡 | $\leftarrow$               |
| JAFM30* | Intake tube for JAFM  | 4" diameter x 30" long   | additional 2500 gph | 537491        | 3 lbs.      | \$49.99    |                            |
| JAFV*   | Large pump vault      | 24" x 24" x 32"          | 18000 gph           | 6322491       | 54 lbs.     | \$429.99 🛡 |                            |
| JAFVE*  | Large vault extension | 20" diameter x 18½" tall | _                   | 5126297       | 9 lbs.      | \$168.39 🛡 | MAP                        |
| JAFV30* | Intake tube for JAFV  | 8" diameter x 30" long   | additional 5000 gph | 482494        | 6 lbs.      | \$109.99 🛡 |                            |

JAFV



## **Res-Cubes**

### **High Strength Res-Cubes**

#### Smaller reservoirs, reduced rock tonnage, increased water capacity and shorter installation time

- Reduce rock tonnage
- Reservoir can be made smaller because of the increased water percentage due to less rock being used
- Increase reservoir water capacity from 40% with rock to 90%+ with Res-Cubes
- Installation time is reduced considerably smaller reservoir hole means less digging, less liner and less labor
- Use in high weight bearing features
- Ideal for use in Just-A-Falls and pondless features using large boulders
- Ships unassembled to save space, quick and easy assembly on site .
- Can be used under patios, pathways, sidewalks, etc. •
- Great for retention and recycling of rain water •
- HSC22 equals 2.4 cubic feet of space .
- HSC44 equals 4.4 cubic feet of space •

Sold in pairs only!

Easy assembly on site

Buy more, Save more! Contact us for details

|        |                               | HSC22                     |                 |                    |                  |                |                  |           |
|--------|-------------------------------|---------------------------|-----------------|--------------------|------------------|----------------|------------------|-----------|
| Part # | Description                   | Dimensions<br>(L x W x H) | Gallons<br>Each | Pallet<br>Quantity | Stocking<br>Code | Ship<br>Weight | List<br>Price    | PROTECTED |
| HSC22* | Res-Cube, high strength, half | 27" x 16" x 9½"           | 17              | 60                 | 927402           | 23 lbs.        | \$37.79** each 🛡 |           |
| HSC44* | Res-Cube, high strength       | 27" x 16" x 17½"          | 31½             | 60                 | 938498           | 30 lbs.        | \$53.09** each 🛡 |           |

\*\*Priced individually but sold in pairs only. Ship weight is for pair.



#### HSC44 Res-Cubes

Pump Vault

#### **Building Smaller Reservoirs**

It's common knowledge that a reservoir has to be built large enough to hold adequate water for the size feature you are building. On large projects the reservoir can get very large. Making a natural looking stone bottom can be a challenge.

EasyPro® designers often oversize the liner on the reservoir allowing you to wrap liner over the top of the cubes and greatly reduce the size of visible stone area (see illustration at left).



HSC44

## Just-A-Falls



On the next two pages you will find a variety of complete Just-A-Falls kits. Each kit comes with everything you need to build beautiful streams and waterfalls. If one of these kits does not fit your needs, we can customize a kit for you! Simply send us your layout and we will provide you a quote for the materials needed to complete your project.



## Mini Just-A-Falls Kit

This mini kit is perfect for those wanting the sound of water but are short on space!

#### **Kit Includes:**

- 45 mil EPDM rubber liner
- Liner underlayment
- 12" waterfall spillway
- EasyPro<sup>®</sup> pump vault
- High strength Res-Cubes
- Flexible PVC pipe and PVC glue
- 1800 gph direct drive pump and pump outlet assembly

| Part #  | Stream<br>Length | Liner<br>Size | Basin Size<br>L x W x D | Vault | Flex<br>Pipe | Res-Cubes<br>Included | Stocking<br>Code | Ship<br>Weight | List<br>Price | DIMENSIONAL<br>RATES APPLY |
|---------|------------------|---------------|-------------------------|-------|--------------|-----------------------|------------------|----------------|---------------|----------------------------|
| JAF9E*  | 3' stream        | 7' x 10'      | 3' x 3' x 18"           | JAFT  | 1¼" x 7'     | 2                     | 9480023          | 69 lbs.        | \$636.49 🛡    |                            |
| JAF10E* | 7' stream        | 7' x 15'      | 3' x 4' x 18"           | JAFT  | 1¼" x 12'    | 4                     | 2608015          | 79 lbs.        | \$806.59 🛡    | PROTECTED                  |



## **Just-A-Falls Kits**

Choose from Just-A-Falls Kits without Res-Cubes or with the Res-Cubes figured in

Kits Include:

- 45 mil EPDM rubber liner
- Underlayment Waterfall spillway
- Submersible pump
- · Check valve assembly
- Flexible PVC pipe
- WIK installation kit



#### Just-A-Falls Kits without High Strength Res-Cubes

• EasyPro<sup>®</sup> pump vault

| Part # | Stream<br>Length | Liner<br>Size | Reservoir Size<br>L x W x D | Vault | Flex<br>Pipe | Pump<br>Included | Spillway<br>Width | Stocking<br>Code | Ship<br>Weight | List<br>Price | DIMENSIONAL<br>RATES APPLY        |
|--------|------------------|---------------|-----------------------------|-------|--------------|------------------|-------------------|------------------|----------------|---------------|-----------------------------------|
| JAF1*  | 7'               | 10' x 20'     | 5' x 5' x 2'                | JAFM  | 2" x 25'     | TH150            | 18"               | 71136274         | 127, 20 lbs.   | \$1492.89 🛡   |                                   |
| JAF2*  | 11'              | 10' x 25'     | 5' x 6' x 2'                | JAFM  | 2" x 25'     | TH400            | 34"               | 61440033         | 140, 32 lbs.   | \$1892.39 🛡   |                                   |
| JAF3   | 18'              | 15' x 40'     | 8' x 10' x 3'               | JAFV  | 3" x 33'     | TM9500           | 50"               | 42594537         | 430 lbs.       | \$3392.89 🛡   |                                   |
| JAF4   | 30'              | 20' x 50'     | 10' x 12' x 3'              | JAFV  | 3" x 50'     | TM13500          | 82"               | 13505082         | 665 lbs.       | \$4689.29 🛡   | JAF3 & JAF4<br>Motor Freight Only |

#### Just-A-Falls Kits with High Strength Res-Cubes Included

Same as the kits above, but with with the Res-Cubes figured in!

 Smaller reservoir Longer stream More water storage

| PROTECTED |
|-----------|
| PROTECTED |
|           |

Contact us for free quote assistance on custom Just-A-Falls projects!





## Just-A-Falls

## **RO-SERIES Just-A-Falls Kits**

## **Complete Kits!**

#### **Build Beautiful Waterfalls & Streams**

#### **Kits Include:**

- 45 mil EPDM rubber liner
- Pump discharge assembly

EasyPro<sup>®</sup> pump vault

Flex Pipe

Pump Vault

Res-Cubes

- Underlayment • UWD23 waterfall spillway (28' kit has two)
- Flexible PVC pipe Submersible pump
- High strength Res-Cubes Installation kit with glue, foam and fittings



8' Stream • #JAF8W

4' x 4' x 2' Reservoir



16' Stream • #JAF16W 5' x 5' x 2' Reservoir

24' Stream • #JAF24W

6' x 6' x 2' Reservoir

Incorporates UWD23 waterfall spillways for quick,

easy, professional

looking streams

Waterfall Diffuser Spillway



28' Stream • #JAF28W 6' x 6' x 2<sup>1</sup>/<sub>2</sub>' Reservoir

#### Just-A-Falls Kits with Waterfall Diffusers

| Part #       | Stream<br>Liner Size | Reservoir<br>Liner Size | Vault | Flex<br>Pipe | Pump<br>Included | Res-Cubes<br>Included | Stocking<br>Code | Ship<br>Weight | List<br>Price | DIMENSION |
|--------------|----------------------|-------------------------|-------|--------------|------------------|-----------------------|------------------|----------------|---------------|-----------|
| JAF8W*       | 7' x 10'             | 10' x 10'               | JAFM  | 1¼" x 25'    | EP2200           | 3                     | 4894742          | 106, 43 lbs.   | \$1181.59 🛡   | RATES APP |
| JAF16W*      | 7' x 20'             | 10' x 12'               | JAFM  | 2" x 25'     | TH250            | 5                     | 21266083         | 102, 97 lbs.   | \$1668.09 🛡   |           |
| JAF24W       | 8' x 30'             | 12' x 15'               | JAFM  | 2" x 50'     | TH400            | 7                     | 91629062         | 338 lbs.       | \$2136.19 🛡   |           |
| JAF28W       | 10' x 33'            | 15' x 15'               | JAFM  | 2" x 50'     | TH750            | 7†                    | 62293669         | 473 lbs.       | \$3031.79 🖤   | JAF24W    |
| +14F28W/also | includes seven       | HSC 22 half cube        | c.    |              |                  |                       |                  |                |               | JAF24W    |

tJAF28W also includes seven HSC22 half cubes



Landscape Professionals (OH)



Dietter's Watergardens (CT)



Zema's Nursery (NY)



Motor Freight Only



## Pond <u>Skimmers</u>



## **ECO-Series**<sup>®</sup> **Pond Skimmers**



### **Patented Design - No Leaks!**

#### The industry's first "in-pond" skimmer

- The ECO-Series Skimmer's patented design lets you install the skimmer INSIDE the liner. No cutting the liner, no silicone and NO LEAKS!
- Strong-ribbed design holds shape and allows dirt to hold skimmer in place when backfilled
- Ideal for retail sales
- Each skimmer comes complete with molded debris basket, filter pad and lid. (Tempo sold without lid)

## **Tempo** PS3E

**Ideal for pre-formed** ponds and retrofit applications!



- Rated for pumps up to 1800 gph • (30 gpm)
- Skimmer hangs inside pond . with two straps (included)
- 12½"l x 10½"w x 11¼"h
- 5" water inlet

## Prelude PS4F

Ideal for use with mag drive pumps



- Maximum flow 1800 gph . (30 gpm)
- Ideal for mag drive pumps
- 18"l x 15"w x 13"h
- 5" water inlet

### **Melody** PS6E



- Maximum flow 4800 gph (80 gpm)
- 21"l x 22"w x 21"h
- 7" water inlet

### **Ovation** PS10E



- Maximum flow 8100 gph (135 gpm)
- 21"l x 22"w x 27"h
- 9" water inlet
- Optional molded color lid available (#PS10ML, pg. 39)

#### **Patented design** installs inside the liner, eliminating the chance of leaks





| Part # | Description | Stocking Code | Ship Weight | List Price |
|--------|-------------|---------------|-------------|------------|
| PS3E   | Tempo       | 771242        | 5 lbs.      | \$94.99 🛡  |
| PS4E   | Prelude     | 3119991       | 12 lbs.     | \$159.99 🛡 |
| PS6E*  | Melody      | 2202496       | 30 lbs.     | \$269.99 🛡 |
| PS10E* | Ovation     | 6243743       | 35 lbs.     | \$324.99 🛡 |

#### See page 39 for replacement parts



Optional molded color lid available for PS10E (see page 39)



Molded debris basket included with all Eco-Series Skimmers



- .

## Pond Skimmers

## reasons to choose Axiom

CF1970

#### All black tubs that skim pond water are not the same.

Fast and secure liner attachment Faceplate is secured to the unit first BEFORE the liner hole is cut out. No additional realignment of liner and faceplate necessary.

Integrated UV option available for the 5000 gallon Axiom Skimmer (PSA5000) for copper-free algae control

Extended inlet flange allows skimmer to to be placed farther from the pond edge for a more natural look.

Adjustable overflow Sealed tub allows the overflow to be adjusted easily.

All-in-One option Skimmer/Filter Combo (PSA3600D) provides filtration without a waterfall filter box. Add EasyPro's Ultimate Tube Media for

biological filtration for ponds up to 4000 gallons. **Compatible with submersible or external** pumps Larger pump chambers can hold one or two submersible pumps.

### **PSA5000**

3

5

6

EasyPro



- 29"l x 19"w x 21"h
- 6" water inlet

Part #

**PSA5000** 

PSA7000

**PSA9000** 

PSA11000

- Dual 2" factory-installed spinweld fittings (bulkheads) allow for one or two pump installations.
- Compatible with PS1 molded faux rock lid (page 39) and PS1UV UV Clarifier (page 35)

Description

### PSA7000



- 29"l x 19"w x 21"h
- 8" water inlet
- Dual 2" factory-installed spinweld fittings (bulkheads) allow for one or two pump installations.

Stocking

Code

9344992

1344993

5427495

2427494

Compatible with PS1 molded faux rock lid (page 39)

Ship

Weight\*

35 lbs.

35 lbs.

44 lbs.

44 lbs.

## AXIO **Premium Pond Skimmers**

- · Front to back design with the pump sitting behind the debris net instead of along side it
- Adjustable overflow allows finished pond level to be adjusted
- One piece aluminum framed debris net makes cleaning quick and easy
- Includes black silicone

### PSA9000



33"l x 19"w x 23"h

8" water inlet

List

Price

\$459.99

\$459.99

\$569.99

\$569.99

- Two 2" and one 3" factoryinstalled spinweld fittings (bulkheads) allowing for two smaller or one larger pump
- Compatible with SETS2 extension tube (page 35)

### PSA11000



- 33"l x 19"w x 23"h
- 10" water inlet
- Two 2" and one 3" factoryinstalled spinweld fittings (bulkheads) allowing for two smaller or one larger pump

 Includes debris net and filter brushes for mechanical filtration

 A second compartment behind mechanical filtration holds UTM1 (page 86) biological media, included, for complete water filtration

- 33"l x 19"w x 23"h
- 8" water inlet
- Maximum flow rate 60 gpm (3600 gph)

 Use with SETS2 extension tube on page 35 (optional)

#### See page 39 for replacement parts

5000 gph Axiom skimmer

7000 gph Axiom skimmer

9000 gph Axiom skimmer

11000 gph Axiom skimmer



Mechanical and biological filtration all in one.

| Part #   | Stocking Code | Ship Weight* | List Price |
|----------|---------------|--------------|------------|
| PSA3600D | 3461242       | 56 lbs.      | \$614.99 🖤 |

EASYPRO.COM 3



## Pond Skimmers







### Mini Skimmer PSMFB

Skims ponds up to 250 sq ft



- Skims ponds up to 250 square feet
- · Available in vertical style pad or filter brushes
- Works with small extension tube (part #SETS)
   see page 35

#### Small Skimmer PS1FB

Our best selling skimmer!



- Skims ponds up to 600 square feet
- Available with filter pad or filter brushes
- Works with small extension tube (part #SETS)
   see page 35
- PS1FB also can be fitted with a UV (part #PS1UV) - see page 35

## **Innovative Design!**

#### Choose between a vertical filter mat or brushes

- Two chamber design eliminates cutting filter pads to fit around the pump and plumbing
- Pumps can be inspected or removed without removing mesh net or filter pad
- Skimmers have a flange above the opening where water enters from the pond into the skimmer, allowing you to not only stack rocks along side but also above the skimmer opening
- Internal filters help prevent pump from plugging and easily cleaned
  - Black silicone included
  - See page 39 for replacement parts

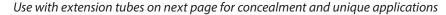
#### Large Skimmer PS2FB

One of the largest skimmers available



- Skims ponds over 600 square feet
- PS2 skimmer is designed for high flow applications and does not have brushes or filter pad
- Works with large extension tube (part #SETL) - see page 35

| Part # | Description             | Size (L x W x H) | Weir Inlet | Max. Flow | Stocking Code | Ship Weight | List Price |                            |
|--------|-------------------------|------------------|------------|-----------|---------------|-------------|------------|----------------------------|
| PSMFB* | Mini w/filter brushes   | 20" x 15" x 19"  | 6"         | 3000 gph  | 6269998       | 23 lbs.     | \$359.99 🛡 | (RETAIL)<br>READY          |
| PSM*   | Mini w/filter pad       | 20" x 15" x 19"  | 6"         | 3000 gph  | 4284992       | 23 lbs.     | \$379.99 🛡 |                            |
| PS1FB* | Small w/filter brushes  | 28" x 18" x 20"  | 8"         | 6000 gph  | 4404992       | 44 lbs.     | \$539.99 🛡 |                            |
| PS1V*  | Small w/filter pad      | 28" x 18" x 20"  | 8"         | 6000 gph  | 1419991       | 44 lbs.     | \$559.99 🛡 | DIMENSIONAL<br>RATES APPLY |
| PS2FB  | Large w/filter brushes  | 42" x 20" x 30"  | 16"        | 18000 gph | 7644993       | 75 lbs.     | \$859.99 🛡 | $\leftarrow$               |
| PS2V   | Large w/vertical filter | 42" x 20" x 30"  | 16"        | 18000 gph | 8674991       | 75 lbs.     | \$899.99 🖱 | MADE IN                    |
| PS2    | Large w/o filter pad    | 42" x 20" x 30"  | 16"        | 18000 gph | 4659995       | 75 lbs.     | \$879.99 🛡 |                            |



#### See page 39 for replacement parts

Make your pond look more authentic by moving the skimmer box away from the pond! Skimmer Extension Tubes sold on page 35



34 800-448-3873





The Pro-Series<sup>™</sup> line contains products specifically engineered for professional installations. You'll see and feel the quality of the materials and workmanship. Try them and see!

### **External Pump Skimmer**

EasyPro<sup>®</sup> is pleased to offer this innovative skimmer designed for use with external pumps

- Factory installed bulkhead fittings
- Pre-plumbed for easy bottom drain connection, includes plug
- Design ensures all water goes through debris net
- Uses same debris net, lid and extension tube as PSMFB
- Multiple skimmers can be plumbed to one pump, ideal for odd shaped ponds where one skimmer is not enough
- 8" weir inlet
- Black silicone included
- Maximum flow 4500 gphMeasures 20" x 15" x 19"



| Part # | Stocking Code | Ship Weight | List Price |
|--------|---------------|-------------|------------|
| PSMEX* | 4239993       | 22 lbs.     | \$319.99 🖤 |

## **Skimmer Extension Tube**

## Makes your pond look more authentic by moving the skimmer box away from the pond

- Patented 24" long extension tube allows skimmer to be set back from the pond edge
- Allows for planting between the pond and skimmer making it easier to hide
- Can be bolted together to create longer extensions if needed
- · Price includes extension tube and bolts for installation
- Ideal for use in concrete walls

| <ul> <li>Ideal 1</li> </ul> | or use in concrete walls              |               |             |            |                            |
|-----------------------------|---------------------------------------|---------------|-------------|------------|----------------------------|
| Part #                      | Description                           | Stocking Code | Ship Weight | List Price |                            |
| SETS*                       | Fits PSM, PSMEX, PS1 skimmers         | 489996        | 9 lbs.      | \$119.99 🛡 |                            |
| SETS2*                      | Fits PSA3600D/5000/7000/9000 skimmers | 289996        | 9 lbs.      | \$119.99 🛡 | DIMENSIONAL<br>RATES APPLY |
| SETL*                       | Fits PS2 skimmers                     | 6112493       | 12 lbs.     | \$149.99 🖤 | $\leftarrow$               |

## **UV Option for PS1FB & PSA5000 Skimmers**

- PS1FB and PSA5000 skimmers can be outfitted with a UV Clarifier
- 36 watt bulb is enclosed inside of a divider that slips in the place of the PVC divider
- Must be used with filter brush racks, not the filter pad style skimmers
- Will drop the maximum gpm flow from 100 to approximately 60 gpm to provide adequate exposure time
- Replacement UV bulbs and sleeves are available

| Part # | Description                            | Stocking Code | Ship Weight | List Price |           |
|--------|--|---------------|-------------|------------|-----------|
| PS1UV  | 36 watt UV upgrade for PS1FB & PSA5000 | 3314994       | 8 lbs.      | \$419.99 🛡 | PROTECTED |
| EP36B  | 36 watt replacement bulb for PS1UV     | 547992        | 2 lbs.      | \$63.99    |           |
| EP36S  | 36 watt replacement sleeve for PS1UV   | 163748        | 2 lbs.      | \$84.99    |           |
| PS1UVT | Replacement transformer/ballast        | 7112494       | 3 lbs.      | \$149.99   |           |



Ideal for use with external pumps on pages 107 - 109





EASYPRO.COM (35)



## Pond <u>& Waterfall Filters</u>



## ECO-Series Waterfall Filters

#### for natural, biological filtration



#### **Prelude Filter**

#### for ponds up to 1000 gallons

- Includes filter box with "Spliner Lock" system, one filter pad, one bag of Bio-Blox media (one cubic foot) and one 11/4" PVC male adapter
- 20"l x 17"w x 14"h
- Optional lid on page 38: WF10L

#### Sonata Filter

#### for ponds up to 1800 gallons

- Includes filter box with "Spliner Lock" system, two filter pads, two bags of Bio-Blox media (two cubic feet) and one 1½" PVC male adapter
- 22"l x 25"w x 21"h
- Optional lid on page 38: WF18L

#### **Melody Filter**

#### for ponds up to 3000 gallons

- Includes filter box with "Spliner Lock" system, two filter pads, two large bags of Bio-Blox media (four cubic feet) and one 2" PVC male adapter
- 24"l x 25"w x 24"h
- Optional lid on page 38: WF29L

#### **Symphony Filter**

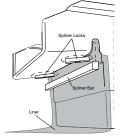
#### for ponds up to 6000 gallons

- Includes filter box with "Spliner Lock" system, two filter pads, six large bags of Bio-Blox media (twelve cubic feet), one 2" PVC plug and one 2" PVC male adapter 37"l x 29"w x 34"h
- 57 TX 29 W X 54 TI
- Optional lid not available

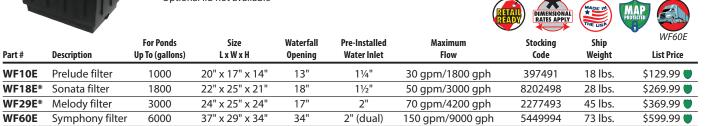
### **Patented, Tool-Free System!**

Helps keep ponds clean and clear while supplying an ideal base for waterfalls and streams. Pond water flows up through filter pads and filter media with high surface area allowing suspended debris to be trapped and beneficial bacteria to provide natural biological filtration.

- An excellent choice for the "do-it yourselfer" with professional grade quality
- Easy, user friendly installation No tools, no worries
- Patented tool-free liner attachment system for the easiest installation of any similar filter on the market
  - Biological filter media included
    - Inlet "spin-weld" fittings are pre-installed
      - Extended lip to eliminate leaks



Patented "Spliner Lock" system attaches liner securely and easily. no bolts no silicone no puncturing the liner



## **Tempo Submersible Pond Filter**

#### Provides mechanical and biological filtration

- Pump sits under filter pads preventing plugging
- Comes complete with dual media white inner roll provides biological surface area while black surface media traps debris
- Ideal prefilter for small mag drive pumps



| Part # | Description                            | Size   | Tubing Size            | Max. Flow | Stocking Code | Ship Weight | List Price |
|--------|--|--|------------------------|-----------|---------------|-------------|------------|
| WF6E   | Tempo Filter for ponds up to 600 gallo | ns 12 <sup>1</sup> /2" x 10" tall                        | <sup>3</sup> /4" or 1" | 850 gph   | 540491        | 3 lbs.      | \$53.99 🛡  |
| WF6TP  | Replacement top pad                    | 12" diameter x 1" thick                                  | —                      | —         | 38627         | 1 lb.       | \$11.49    |
| WF6BP  | Replacement bottom pad                 | 12" diameter coil x 3 <sup>1</sup> / <sub>2</sub> " tall | —                      | —         | 29749         | 2 lbs.      | \$12.99    |





# **Pond & Waterfall Filters**

## AquaFalls Waterfall Filters

#### Easy to install. Simply bolt lip to filter!

#### **Featured Benefits**

- AquaFalls Filters are buried into the ground making them easy to hide.
- Can be ordered with Matala filter pads, the best quality filter pads on the market. When ordered with the filter, one green and two blue pads are included - AT includes one each.

See Matala pads on page 84.

## Mini AquaFalls at



- One 1½" inlet fitting in back of filter, tub size 18"l x 24"w x 18"h
- Includes tub with built-in lip, termination bar, stainless steel hardware, two filter pads with support stand, one mesh media bag (MB22), 1½" bulkhead fitting, 1½" PVC male adapter and black silicone

## **Small** AquaFalls As



- Two bulkhead fittings allow incoming water from either side use plug (included) on unused side or install ball valve to use as drain. Tub size 26"l x 26"w x 26"h
- Includes tub, faux rock lip, stainless steel hardware, three filter pads with support stand, two mesh media bags, two - 2" bulkhead fittings, 2" PVC male adapter, 2" x 1½" PVC reducing male adapter, 2" PVC plug and black silicone

# **PRO-SERIES** AquaFalls

Keep ponds clean and clear while supplying an ideal base for waterfalls and streams. Pond water flows up through filter pads and filter media with high surface area allowing suspended debris to be trapped and beneficial bacteria to provide natural biological filtration.

## Medium AquaFalls AM



- Two bulkhead fittings allow incoming water from either side use plug (included) on unused side or install ball valve to use as drain. Tub size 35"l x 36"w x 28"h
- Includes tub, faux rock lip, stainless steel hardware, three filter pads with support stand, three mesh media bags, two - 2" bulkhead fittings, 2" PVC male adapter, 2" PVC plug and black silicone

## Large AquaFalls AL



- Two bulkhead fittings allow incoming water from either side use plug (included) on unused side or install ball valve to use as drain. Tub size 36"l x 65"w x 36"h
- Includes tub, faux rock lip, stainless steel hardware, three filter pads with support stand, six mesh media bags, two - 3" bulkhead fittings, 3" PVC male adapter, 3" PVC plug and black silicone

\_ 0

| Part # | Description          | For Ponds<br>Up To (gallons) | Size<br>L x W x H | Waterfall<br>Opening | Bulkhead/<br>Inlet Fitting | Maximum<br>Flow | Stocking<br>Code | Ship<br>Weight | List Price  | RHAR                       |
|--------|----------------------|------------------------------|-------------------|----------------------|----------------------------|-----------------|------------------|----------------|-------------|----------------------------|
| AT2*   | Mini w/Matala pads   | 1200                         | 18" x 24" x 18"   | 14"                  | 1½" (1)                    | 40 gpm          | 9239998          | 25 lbs.        | \$319.99 🛡  | *                          |
| AT*    | Mini filter          | 1200                         | 18" x 24" x 18"   | 14"                  | 11⁄2" (1)                  | 40 gpm          | 5239991          | 23 lbs.        | \$319.99 🖤  | DIMENSIONAL<br>RATES APPLY |
| AS2*   | Small w/Matala pads  | 2500                         | 26" x 26" x 26"   | 18"                  | 2" (2)                     | 70 gpm          | 2412496          | 35 lbs.        | \$549.99 👹  | $\leftarrow$               |
| AS*    | Small filter         | 2500                         | 26" x 26" x 26"   | 18"                  | 2" (2)                     | 70 gpm          | 8412491          | 33 lbs.        | \$549.99 🛡  | PROTECTED                  |
| AM2    | Medium w/Matala pads | 6000                         | 35" x 36" x 28"   | 26"                  | 2" (2)                     | 120 gpm         | 7524992          | 46 lbs.        | \$699.99 🛡  | PROTECTED                  |
| AM     | Medium filter        | 6000                         | 35" x 36" x 28"   | 26"                  | 2" (2)                     | 120 gpm         | 3524991          | 43 lbs.        | \$699.99 🖤  | Ä                          |
| AL2    | Large w/Matala pads  | 15000                        | 36" x 65" x 36"   | 50"                  | 3" (2)                     | 250 gpm         | 11012497         | 75 lbs.        | \$1349.99 🛡 |                            |
| AL     | Large filter         | 15000                        | 36" x 65" x 36"   | 50"                  | 3" (2)                     | 250 gpm         | 31012491         | 73 lbs.        | \$1349.99 🛡 | AM & AL                    |

## **AquaFalls with Termination Strips**

AquaFalls are available with termination strips instead of lip for those who prefer to use real stone

| Part # | Description                              | Stocking Code | Ship Weight | List Price  |
|--------|--|---------------|-------------|-------------|
| AS2T*  | Small w/Matala pads & termination strip  | 7367496       | 34 lbs.     | \$489.99 🛡  |
| AST*   | Small filter w/termination strip         | 2367491       | 32 lbs.     | \$489.99 🛡  |
| AM2T   | Medium w/Matala pads & termination strip | 8487492       | 45 lbs.     | \$649.99 🛡  |
| AMT    | Medium filter w/termination strip        | 7487491       | 42 lbs.     | \$649.99 🖱  |
| AL2T   | Large w/Matala pads & termination strip  | 1937497       | 73 lbs.     | \$1249.99 🛡 |
| ALT    | Large filter w/termination strip         | 3937491       | 71 lbs.     | \$1249.99 🛡 |
|        |  |               |             |             |



# Filter Replacement Parts



SERIES

## **Rock/Plant Grates for AquaFalls Filters**

# Extra strong grate available for the small, medium and large AquaFalls


- · Makes it very easy to cover the falls box with rocks and plants
- The small filter grate is an egg crate shaped material while the medium and large grates are an engineered structural plastic material

| Part # | Description       | Stocking Code | Ship Weight | List Price | MADE IN |
|--------|-------------------|---------------|-------------|------------|---------|
| ASGR   | Small rock grate  | 342741        | 4 lbs.      | \$56.99 🛡  | THEUSA  |
| AMGR   | Medium rock grate | 7108595       | 12 lbs.     | \$144.79 🖤 |         |
| ALGR*  | Large rock grate  | 6187497       | 28 lbs.     | \$249.99 🖱 | MAP     |
|        |                   |               |             |            |         |

## **ECO-Series**<sup>°</sup> Waterfall Filter Replacement Parts


| Part # | Description               | Dimensions  | Stocking Code | Ship Weight | List Price |
|--------|---------------------------|-------------|---------------|-------------|------------|
| WF10L  | Prelude filter lid        | 20½" x 17½" | 438841        | 3 lbs.      | \$51.79    |
| WF18L  | Sonata filter lid         | 24¾" x 22½" | 349041        | 5 lbs.      | \$65.39    |
| WF29L  | Melody filter lid         | 25½" x 24½" | 758193        | 7 lbs.      | \$77.59    |
| WF10P  | Prelude filter pad, each  | 12" x 16"   | 210494        | 1 lb.       | \$13.99    |
| WF18P  | Sonata filter pad, each   | 18" x 14¼"  | 511992        | 1 lb.       | \$15.99    |
| WF29P  | Melody filter pad, each   | 23½" x 20½" | 526248        | 1 lb.       | \$34.99    |
| WF60P  | Symphony filter pad, each | 25" x 35"   | 233897        | 2 lbs.      | \$45.19    |

## **AquaFalls Replacement Parts**



#### **AT - Mini AquaFalls** ATM Replacement filter pad 914391 2 lbs. \$17.99 ATGN Green Matala replacement pad 212676 2 lbs. \$16.89 ATBE Blue Matala replacement pad 712899 2 lbs. \$17.19 ATGY Gray Matala replacement pad 216195 2 lbs. \$21.59 Replacement stand inside filter ATSTA 238923 3 lbs. \$51.89 ATBW Replacement bolts & washer pack 26295 1 lb. \$8.39 ATTS Replacement termination strip 719422 1 lb. \$25.89 **AS - Small AquaFalls** Poplacement filter pad .... 216701 2 11- -¢ 2 0 0 0

| ASM   | Replacement filter pad          | 216/91 | 2 Ibs. | \$20.99 |
|-------|---------------------------------|--------|--------|---------|
| ASGN  | Green Matala replacement pad    | 213946 | 2 lbs. | \$18.59 |
| ASBE  | Blue Matala replacement pad     | 214325 | 2 lbs. | \$19.09 |
| ASGY  | Gray Matala replacement pad     | 215446 | 2 lbs. | \$20.59 |
| ASSTA | Replacement stand inside filter | 266748 | 3 lbs. | \$88.99 |
| ASBW  | Replacement bolts & washer pack | 29743  | 1 lb.  | \$12.99 |
| ASLIP | Replacement waterfall lip       | 164497 | 4 lbs. | \$85.99 |
| ASTS  | Replacement termination strip   | 623779 | 2 lbs. | \$31.69 |
|       |                                 |        |        |         |



#### Part # Description Weight Price Code AM - Medium AguaFalls AMM Replacement filter pad 327191 4 lbs. \$33.99 AMGN Green Matala replacement pad 726778 4 lbs. \$35.69 AMBE Blue Matala replacement pad 827526 4 lbs. \$36.69 AMGY Gray Matala replacement pad 129773 4 lbs. \$39.69 AMSTA Replacement stand inside filter 282273 5 lbs. \$109.69 AMBW Replacement bolts & washer pack 212376 1 lb. \$16.49 AMLIP Replacement waterfall lip 180621 4 lbs. \$107.49 Replacement termination strip AMTS 528646 2 lbs. \$38.19 AL - Large AquaFalls ALM Replacement filter pad 245591 5 lbs. \$56.99 ALGN Green Matala replacement pad 249648 5 lbs. \$66.19 ALBE Blue Matala replacement pad 250326 5 lbs. \$67.09 ALGY Gray Matala replacement pad 256173 5 lbs. \$74.89 ALSTA 289845 7 lbs. \$119.79 Replacement stand inside filter ALBW Replacement bolts & washer pack 220621 2 lbs. \$27.49 ALLIP Replacement waterfall lip 2107244 6 lbs. \$142.99 ALTS Replacement termination strip 133741 \$44.99 3 lbs.



# INCE1970 Skimmer Replacement Parts

FFM2B

BBM2B

## **Nylon Media Bags**

EasyPro

REA

- Used in all of our Eco-Series and Pro-Series filters, these tough nylon media bags will last for many years and can hold all types of large media
- MB21 and MB22 are  $^{1\!/\!4"}$  mesh and have drawstring with push button release
- MB18F is  $^{3}\!/_{16}$  " fine mesh and has drawstring with push button release
- Use two MB21 in AS, three in AM and six in AL filters

| ٥                          | Part #    | Description  | Dimensions | Stocking Code | Ship Weight | List Price |  |
|----------------------------|-----------|--|------------|---------------|-------------|------------|--|
|                            | MB18F     | Media bag, ¾6" fine mesh                                       | 18" x 30"  | 316721        | 1 lb        | \$22.29    |  |
| ATT<br>DY<br>PROTECTED     | MB21      | Media bag, ¼" mesh (used in AS, AM, AL AquaFalls)              | 21" x 30"  | 414241        | 1 lb.       | \$18.99    |  |
|                            | MB22      | Media bag, ¼" mesh (use one in AT mini AquaFalls)              | 22" x 26"  | 714243        | 1 lb.       | \$18.99    |  |
|                            | FFM2B*    | MB21 media bag filled with 2 cu. ft. Filter Floss <sup>+</sup> | 21" x 30"  | 534354        | 4 lbs.      | \$44.79 🖱  |  |
| DIMENSIONAL<br>RATES APPLY | BBM2B*    | MB21 media bag filled with 2 cu. ft. Bio-Blox <sup>†</sup>     | 21" x 30"  | 232991        | 6 lbs.      | \$43.99 🛡  |  |
|                            | +500 0000 | 96 for more information on these and other modia               |            |               |             |            |  |

+See page 86 for more information on these and other media

## **Skimmer Replacement Parts**

|                   |  |                   |               |             | THE USA    |
|-------------------|--|-------------------|---------------|-------------|------------|
| ECO-Serio<br>art# | 2S<br>Description                      | Dimensions        | Stocking Code | Ship Weight | List Price |
| PS3B              | Tempo basket                           | 10¾" x 6½" x 3%"  | 914093        | 2 lbs.      | \$18.79    |
| PS4B              | Prelude basket                         | 10¾" x 6½" x 35%" | 614091        | 2 lbs.      | \$18.79    |
| PS610B            | Melody/Ovation basket                  | 16" x 8¾" x 10"   | 820773        | 3 lbs.      | \$27.69    |
| PS4M              | Prelude mat with grommets              | 10" x 6¼"         | 58992         | 2 lbs.      | \$11.99    |
| PS6M              | Melody mat with grommets               | 15¼" x 11"        | 410491        | 2 lbs.      | \$13.99    |
| PS10M             | Ovation mat with grommets              | 15½" x 15%"       | 911847        | 2 lbs.      | \$15.79    |
| PS4P              | Prelude partition                      | 10¾" x 11¾"H      | 714992        | 2 lbs.      | \$19.99    |
| PS6P              | Melody partition                       | 19¾" x 19¾"H      | 329998        | 3 lbs.      | \$39.99    |
| PS10P             | Ovation partition                      | 16¼" x 23¼"H      | 829993        | 4 lbs.      | \$39.99    |
| S4L               | Prelude lid                            | 14" x 13½"        | 428873        | 3 lbs.      | \$38.49    |
| PS6L              | Melody lid                             | 22½" x 20½"       | 530673        | 4 lbs.      | \$40.89    |
| PS10L             | Ovation lid (black)                    | 20" x 19½" x 1"   | 232772        | 4 lbs.      | \$43.69    |
| S10ML             | Ovation molded lid (tan)               | 25" x 23" x 2½"   | 155275        | 9 lbs.      | \$73.69    |
| Pro-Serie         | ç                                      |                   |               |             |            |
| PMLN              | Debris net for Mini Skimmer            | 13" x 13"         | 330637        | 2 lbs.      | \$38.29    |
| P1LN              | Debris net for Small Skimmer           | 20"L x 11¼"H      | 846151        | 2 lbs.      | \$57.69    |
| 2LN               | Debris net for Large Skimmer           | 24½"L x 20"H      | 658471        | 4 lbs.      | \$73.09    |
| SA57N             | Debris net for PSA5000/7000            | 14" x 16"         | 738472        | 2 lbs.      | \$51.29    |
| SA911N            | Debris net for PSA3600/9000/11000      |                   | 540194        | 3 lbs.      | \$53.59    |
| SMM*              | Matala pad for Mini Skimmer            | 12" x 16"         | 310647        | 1 lb.       | \$14.19    |
| S1VM*             | Matala pad for Small Skimmer           | 14" x 17"         | 312226        | 2 lbs.      | \$16.29    |
| S2VM*             | Matala pad for Large Skimmer           | 16" x 26"         | 325942        | 4 lbs.      | \$34.59    |
| SMLID             | Lid for Mini Skimmer                   | 21½" x 16½"       | 343491        | 5 lbs.      | \$57.99    |
| S1LID             | Lid for Small Skimmer                  | 32" x 21¾"        | 397496        | 14 lbs.     | \$129.99   |
| S2LID             | Lid for Large Skimmer                  | 47" x 24"         | 8134992       | 20 lbs.     | \$179.99   |
| SMDV              | Divider - Mini Skimmer                 | 12%" x 18"H       | 348378        | 1 lb.       | \$64.49    |
| S1VDV             | Divider - Small Skimmer                | 16" x 18%"H       | 359248        | 3 lbs.      | \$78.99    |
| S2VDV             | Divider - Large Skimmer                | 161/8" x 281/4"H  | 370492        | 6 lbs.      | \$93.99    |
| PSMR*             | Filter brush rack - Mini Skimmer       | 14¼" x 18"H       | 237497        | 2 lbs.      | \$49.99    |
| S1R*              | Filter brush rack - Small Skimmer      | 16½" x 18"H       | 747243        | 5 lbs.      | \$62.99    |
| S2R*              | Filter brush rack - Large Skimmer      | 19" x 26"H        | 474245        | 8 lbs.      | \$98.99    |
| SAR               | Filter brush rack - Axiom              | 16½" x 18"H       | 146126        | 5 lbs.      | \$61.49    |
| SAFM              | Filter pad assembly - Axiom            | 19¼" x 15¼" x 2"  | 652491        | 3 lbs.      | \$69.99    |
| SF6A              | 6" faceplate & weir - fits PSM skimme  |                   | 849491        | 2 lbs.      | \$65.99    |
| SF8A              | 8" faceplate & weir - fits PS1, PSMEX  |                   | 255879        | 2 lbs.      | \$74.49    |
| SF16              | 16" faceplate & weir - fits PS2 skimm  |                   | 276345        | 4 lbs.      | \$101.79   |
| SF6B              | 6" faceplate & weir - fits PSA5000 ski |                   | 748891        | 2 lbs.      | \$65.19    |
| PSF8B             | 8" faceplate & weir - fits PSA3600/700 |                   | 456392        | 2 lbs.      | \$75.19    |
| SF10              | 10" faceplate & weir - fits PSA11000   |                   | 963893        | 3 lbs.      | \$85.19    |

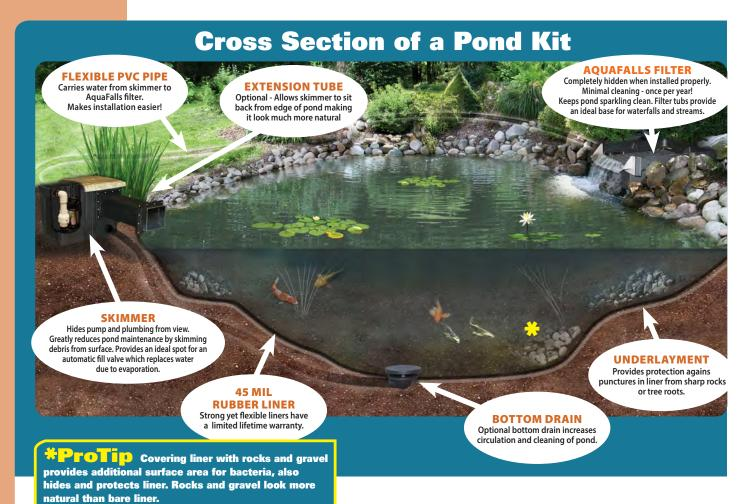






# Pond <u>Kits</u>





|  |                                 |            | it Con             | maria    | on Ch  |         |           |                                     |  |  |  |  |
|--|---------------------------------|------------|--------------------|----------|--------|---------|-----------|-------------------------------------|--|--|--|--|
|  |                                 |            |                    | ihai 12. |        |         |           |                                     |  |  |  |  |
| Part #                                   | Pond Size<br>based on 24" depth | Liner Size | Gallons<br>in Pond | Skimmer  | Filter | Pump    | Flex Pipe | Pump<br>Warranty                    |  |  |  |  |
| ECO-SERIES F                             | ECO-SERIES Pond Kits            |            |                    |          |        |         |           |                                     |  |  |  |  |
| EPK66                                    | 6' x 6'                         | 10' x 13'  | 400                | PS4E     | WF10E  | EP1750  | 1¼" x 25' | 3 years                             |  |  |  |  |
| EPK810                                   | 8' x 10'                        | 15' x 15'  | 900                | PS6E     | WF18E  | TLS1850 | 1½" x 25' | 1½ years                            |  |  |  |  |
| EPK1015                                  | 10' x 15'                       | 17' x 20'  | 1700               | PS6E     | WF29E  | TLS2750 | 2" x 25'  | 1½ years                            |  |  |  |  |
| EPK1520                                  | 15' x 20'                       | 22' x 25'  | 3400               | PS10E    | WF60E  | TLS4250 | 2" x 25'  | 1½ years                            |  |  |  |  |
| PRO-SERIES <sup>TM</sup> Mini Pond Kits  |                                 |            |                    |          |        |         |           |                                     |  |  |  |  |
| ET66FB                                   | 6' x 6'                         | 10' x 10'  | 400                | PSMFB    | AT     | TLS1850 | 1¼" x 25' | 1½ years                            |  |  |  |  |
| ET610FB                                  | 6' x 10'                        | 10' x 14'  | 675                | PSMFB    | AT     | TLS2750 | 1¼" x 25' | 1½ years                            |  |  |  |  |
| ET811FB                                  | 8' x 11'                        | 8' x 11'   | 1000               | PSMFB    | AT     | TLS2750 | 1¼" x 25' | 1 <sup>1</sup> / <sub>2</sub> years |  |  |  |  |
| PRO-SERIES <sup>TM</sup> Small Pond Kits |                                 |            |                    |          |        |         |           |                                     |  |  |  |  |
| ES66FB                                   | 6' x 6'                         | 10' x 10'  | 400                | PSMFB    | AS     | EP2200  | 1½" x 25' | 3 years                             |  |  |  |  |
| ES611FB                                  | 6' x 11'                        | 10' x 15'  | 750                | PSMFB    | AS     | EP2200  | 1½" x 25' | 3 years                             |  |  |  |  |
| ES811FB                                  | 8'x 11'                         | 12' x 15'  | 1000               | PSMFB    | AS     | EP2200  | 1½" x 25' | 3 years                             |  |  |  |  |
| ES11AFB                                  | 11'x 11'                        | 15' x 15'  | 1400               | PS1FB    | AS     | TH150   | 1½" x 25' | 2 years                             |  |  |  |  |
| ES16AFB                                  | 11' x 16'                       | 15' x 20'  | 2000               | PS1FB    | AS     | TH150   | 1½" x 25' | 2 years                             |  |  |  |  |
| PRO-SERIES"                              | Medium Pond Kits                |            |                    |          |        |         |           |                                     |  |  |  |  |
| EM1116FB                                 | 11' x 16'                       | 15' x 20'  | 2000               | PS1FB    | AM     | TH250   | 2" x 25'  | 2 years                             |  |  |  |  |
| EM1616FB                                 | 16' x 16'                       | 20' x 20'  | 2900               | PS1FB    | AM     | TH250   | 2" x 25'  | 2 years                             |  |  |  |  |
| EM1621FB                                 | 16' x 21'                       | 20' x 25'  | 3800               | PS1FB    | AM     | TH400   | 2" x 50'  | 2 years                             |  |  |  |  |
| EM2121FB                                 | 21' x 21'                       | 25' x 25'  | 4950               | PS1FB    | AM     | TH400   | 2" x 50'  | 2 years                             |  |  |  |  |
| EM2126FB                                 | 21' x 26'                       | 25' x 30'  | 6150               | PS1FB    | AM     | TH400   | 2" x 50'  | 2 years                             |  |  |  |  |
| PRO-SERIES"                              | Large Pond Kits                 |            |                    |          |        |         |           |                                     |  |  |  |  |
| EL2424                                   | 24' x 24'                       | 30' x 30'  | 10,000             | PS2FB    | AL     | TM9500  | 3" x 50'  | 2 years                             |  |  |  |  |
| EL2434                                   | 24' x 34'                       | 30' x 40'  | 13,500             | PS2FB    | AL     | TM13500 | 3" x 50'  | 2 years                             |  |  |  |  |
| EL3434                                   | 34' x 34'                       | 40' x 40'  | 18,000             | PS2FB    | AL     | TM13500 | 3" x 75'  | 2 years                             |  |  |  |  |





EasyPro

Custom designs are our specialty

Due to the unique nature of many pond and waterfall applications, projects are often custom-designed. Simply send us a drawing of your project and we'll be happy to help you

plan your water feature!





This is an example of a large pond kit. Kits can be customized to your exact needs!



# ECO-Series<sup>®</sup> Pond Kits

#### An excellent value!

Each kit includes all necessary items to build a top quality feature. See chart below for exact sizes on pumps, skimmers, filters, etc.

#### **Kits Include**

- 45 mil EPDM rubber liner
- Liner underlayment
- Eco-Series skimmer
- Eco-Series filter with media
- Continuous duty pump
- Check valve assembly
- Flexible PVC pipe
- PVC glue



| Part #  | Pond<br>Size | Liner<br>Size | Skimmer<br>Included | Filter<br>Included | Pump<br>Included | Flex<br>Pipe | Stocking<br>Code | Ship<br>Weight | List Price  | PROTECTED<br>T         |
|---------|--------------|---------------|---------------------|--------------------|------------------|--------------|------------------|----------------|-------------|------------------------|
| EPK66   | 6' x 6'      | 10' x 13'     | Prelude             | Prelude            | EP1750           | 1¼" x 25'    | 4622798          | 94 lbs.        | \$816.49 🛡  |                        |
| EPK810  | 8' x 10'     | 15' x 15'     | Melody              | Sonata             | TLS1850          | 1½" x 25'    | 9896203          | 53, 98 lbs.    | \$1170.49 🛡 |                        |
| EPK1015 | 10' x 15'    | 17' x 20'     | Melody              | Melody             | TLS2750          | 2" x 25'     | 31136656         | 85, 128 lbs.   | \$1478.39 🛡 | EPK1520                |
| EPK1520 | 15' x 20'    | 22' x 25'     | Ovation             | Symphony           | TLS4250          | 2" x 25'     | 91649089         | 428 lbs.       | \$2138.29 🛡 | ships motor<br>freight |
|         |              |               |                     |                    |                  |              |                  |                |             | neight                 |

Recommended Accessories for Kits on This Page: Underwater Lighting, Auto Fill Valves, Bacteria & Water Treatments

# **Pond Kits**





#### **Ideal for Retail Sales**

Mini pond kits have everything a do-it-yourselfer needs to build a beautiful, long lasting water feature with professional grade products.

- 45 mil EPDM rubber liner
- Liner underlayment
- Mini skimmer with filter brushes
- Mini AquaFalls filter with molded rock lip
- 25' of 1<sup>1</sup>/<sub>4</sub>" PVC flex pipe •
- 1<sup>1</sup>/<sub>4</sub>" check valve assembly
- Silicone sealer and PVC glue
- Continuous duty pump •



Stocking Pond Line Skimmer Filter Pump Approx. Ship Part # Included Weight List Price Size Size Included Included Gallons Code ET66FB 6' x 6' 10' x 10' **PSMFB** AT TLS1850 400 2853648 50, 46 lbs. \$1127.19 ET610FB 6' x 10' 10' x 14' **PSMFB** AT TLS2750 675 6927363 58, 47 lbs. \$1220.99 AT 1000 69, 47 lbs. ET811FB 8' x 11' 12' x 15' **PSMFB** TLS2750 5972588 \$1276.89 🛡

Recommended Accessories for Kits on This Page: Underwater Lighting, Auto Fill Valves, Bacteria & Water Treatments

# SERIES Small Pond Kits

#### **Everything you need is included!**

All components are top quality and long lasting, providing years of enjoyment!

#### **UV** Option

The ES11AFB and ES16AFB pond kits include the PS1FB skimmer which has an optional UV upgrade when filter brushes are used, see pages 34 and 35 fo more information.

- · Check valve assembly, fittings and instructions
- Three mini LED lights with 45 watt transformer • Waterfall installation kit (pvc glue, primer,
- Ship Pond Approx. Pond Skimmer Stocking Liner Pump gph Pump Included Included Code Weight List Price Part # Size Size Gallons Flow Warranty ES66FB\* 6' x 6' 10' x 10' 400 **PSMFB** EP2200 2200 61245201 50, 76 lbs. \$1649.29 🛡 3 years ES611FB\* 6' x 11' 10' x 15' 750 **PSMFB** EP2200 2200 31301736 66, 76 lbs. \$1719.09 🛡 3 years ES811FB\* 8' x 11' 12' x 15' 1000 **PSMFB** EP2200 2200 3 years 71335642 69, 76 lbs. \$1760.99 🛡 ES11AFB\* 11' x 11' 15' x 15' 1400 PS1FB TH150 3100 2 years 61683492 90, 110 lbs. \$2219.79 ES16AFB\* 11' x 16' 15' x 20' 2000 PS1FB TH150 3100 2 years 81768271 90, 140 lbs. \$2324.49 🛡



#### All "ES" Kits Include

- Pro-Series small AquaFalls filter/waterfall base
- Pro-Series skimmer with filter brushes .
- Energy efficient submersible pump
- 45 mil EPDM rubber liner
- Liner underlayment
- Beneficial bacteria
- 25' of 1<sup>1</sup>/<sub>2</sub>" flex PVC pipe



800-448-3873

silicone, black foam)



All Medium Pond Kits include our medium AguaFalls Filter and PS1FB Skimmer for increased filtering capacity over the small pond kits on page 42.

warranty

PS1FB skimmer

base

.

Beneficial bacteria

45 mil EPDM rubber liner

Medium AquaFalls filter/waterfall

EasyPro® TH Pump with two year

Liner underlayment

"Love using EasyPro filters and skimmers for pond installations! Great brand, reputation and company to work with!"

Brian A.

#### • 2" flexible PVC pipe

- Check valve assembly
- Three mini LED lights with 45 watt transformer
- Installation kit which includes PVC primer, glue, liner patch, silicone and black foam

**Pond Kits** 

|           | <br>-9  |
|-----------|---|
| PROTECTED | All EM pond kits ship<br>complete on one pallet |

| Part #   | Pond<br>Size | Liner<br>Size | Approx. Pond<br>Gallons | Pump/<br>gph @ 5' | Pipe<br>Length | Stocking<br>Code | Ship<br>Weight | List Price  |
|----------|--------------|---------------|-------------------------|-------------------|----------------|------------------|----------------|-------------|
| EM1116FB | 11' x 16'    | 15' x 20'     | 2000                    | TH250/4100        | 2" x 25'       | 32015739         | 290 lbs.       | \$2654.39 🖤 |
| EM1616FB | 16' x 16'    | 20' x 20'     | 2900                    | TH250/4100        | 2" x 25'       | 82128789         | 310 lbs.       | \$2794.09 🛡 |
| EM1621FB | 16' x 21'    | 20' x 25'     | 3800                    | TH400/5100        | 2" x 50'       | 22403926         | 370 lbs.       | \$3149.89 🛡 |
| EM2121FB | 21' x 21'    | 25' x 25'     | 4950                    | TH400/5100        | 2" x 50'       | 92570173         | 400 lbs.       | \$3357.69 🛡 |
| EM2126FB | 21' x 26'    | 25' x 30'     | 6150                    | TH400/5100        | 2" x 50'       | 62711488         | 430 lbs.       | \$3532.19 🛡 |
|          |              |               |                         |                   |                |                  |                |             |

EM pond kits come standard with PS1FB skimmer (filter brushes). For a skimmer with filter pad - drop letters "FB" from part number

Recommended Accessories for Kits on This Page: Underwater Lighting, Auto Fill Valves, Bacteria & Water Treatments



#### All "EL" Kits Include

- 45 mil EPDM rubber liner
- · Liner underlayment
- Large Pro-Series skimmer (PS2FB)
- Large Pro-Series AquaFalls filter/waterfall base (AL)
- 9,000 gph or larger submersible pump
- 3" check valve assembly
- 3" flexible PVC pipe
- One gallon beneficial pond bacteria (ASB128)
- . Four underwater lights with transformer
- WIK2 installation kit which includes PVC primer, glue, liner patch, black foam and two tubes of silicone

Large pond kit systems are based on a 3' water depth

**Bottom Drains are** strongly recommended in large ponds to prevent stratification. See EBD4 on page 44.

EL3434

| Part # | Pond Size | Liner Size | Pump (gph)      | 3" Flex Pipe Included | Stocking Code | Ship Weight   | List Price  |
|--------|-----------|------------|-----------------|-----------------------|---------------|---------------|-------------|
| EL2424 | 24' x 24' | 30' x 30'  | TM9500 (9000)   | 50'                   | 44092765      | 695 lbs.      | \$5362.59 🛡 |
| EL2434 | 24' x 34' | 30' x 40'  | TM13500 (13500) | 50'                   | 64556562      | 360, 450 lbs. | \$5949.49 🖱 |
| EL3434 | 34' x 34' | 40' x 40'  | TM13500 (13500) | 75'                   | 15142472      | 510, 480 lbs. | \$6689.49 🛡 |



(143)

# **Bottom Drains**





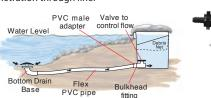
Many pond builders have found that adding a bottom drain helps keep a pond cleaner. Fish waste and other muck that accumulates on a pond bottom can be easily removed by a bottom drain.

Huisman Landscape (MI)

| <ul> <li>8" diam</li> <li>Maximu</li> <li>2" fema</li> </ul> | eter drain<br>m flow rate 72 gpm<br>le threaded outlet in sidewall<br>s flange to secure liner to drain base |               |             |            |
|--|--|---------------|-------------|------------|
| Part #   | Description  | Stocking Code | Ship Weight | List Price |
| BD8  | 2" bottom drain  | 5142422       | 4 lbs.      | \$189.89   |

## **3" Bottom Drains**

- Available with (BDA) or without (BD1) air diffuser in lid, using air increases circulation and cleaning capacity
- · Both have dual rubber gaskets and six stainless screws for water tight penetration through liner
- For use with 3" schedule 40 PVC fittings and pipe
- BDA has ½" barbed inlet fitting, recommended air flow through diffuser is .5 1.5 cfm
- **Drain Kits** are designed to connect bottom drain into skimmer box and include bottom drain, 2" bulk head fitting, 2" valve and fittings (flex pipe sold separately, see page 112)





| Part # | Description  | Stocking Code | Ship Weight | List Price |                        |
|--------|--|---------------|-------------|------------|------------------------|
| BD1    | 3" bottom drain  | 396430        | 4 lbs.      | \$128.88 🛡 | RETAIL                 |
| BDA    | 3" bottom drain with air diffuser                      | 6131847       | 5 lbs.      | \$175.79 🛡 | READY                  |
| BDK2N  | Bottom drain kit with BD1 drain                        | 3146248       | 7 lbs.      | \$194.99 🛡 |                        |
| BDK2A  | Bottom drain kit with BDA drain including air diffuser | 2170532       | 8 lbs.      | \$246.03 🛡 | ASSEMBLED<br>PROTECTED |

## **4" Bottom Drains**

#### Heavy duty, roto-molded design offers superior strength

- Threaded center stand pipe securely attaches dome lid to base
- Sixteen stainless screws securely attach liner ring to base with water tight seal through liner
- For use with 4" schedule 40 PVC fittings and pipe, use 4" male adapter (MA40) to connect to 4" pipe, use reducing male adapter (RMA4030) to connect to 3" pipe
- EBD4A incorporates an air diffuser into the dome lid incoming air is delivered up through the center stand pipe allowing air tubing to be installed under liner
- EBD4A tubing adapter is ½", recommended air flow through diffuser is .5 1.5 cfm
- Drain Kits are designed to connect bottom drain into skimmer box and include bottom drain, 3" bulk head fitting, 3" valve and fittings (flex pipe sold separately, see page 112)

# Easy Installation

RMA4030

|        |       |  | Description                       | Stocking Code | Ship Weight | List Price |
|--------|-------|--|-----------------------------------|---------------|-------------|------------|
| RETAIL |       | EBD4   | 4" heavy duty bottom drain        | 8138746       | 10 lbs.     | \$184.99 🛡 |
|        | EBD4A | 4" bottom drain with air diffuser                        | 9176241                           | 12 lbs.       | \$234.99 🛡  |            |
|        | BDK3N | Bottom drain kit with EBD4 drain                         | 9198740                           | 14 lbs.       | \$264.99 🛡  |            |
|        | BDK3A | Bottom drain kit with EBD4A drain including air diffuser | 5232494                           | 15 lbs.       | \$309.99 🛡  |            |
| -      | -     | RMA4030  | 4" threaded x 3" slip PVC adapter | 511112        | 1 lb.       | \$17.09    |





# Water Feature Installation



## **Black Waterfall Foam**

#### Use to fill in cracks between rocks to prevent water from being "lost" over the waterfall

- Improves water flow visually and black color hides foam in the shadows of the rocks
- · Minimal expanding foam better density, better control and less waste
- Hand foam cans have a patented trigger system and a 'stow straw' which allows multiple uses for up to two weeks.
- Trigger will dispense foam in any position, no expensive gun required
- Use of carbon black for inherent color rather than black dye that fades
- 18 month shelf life
- Fish safe, non toxic formula



Compare our foam density and fade resistance

Competitor

See how our black waterfall foam can improve your waterfall at our website www.easypro.com

| Part # | Description             | Case Quantity | Stocking Code | Ship Weight | List Price |           | MADE IN |
|--------|-------------------------|---------------|---------------|-------------|------------|-----------|---------|
| BWFN   | 20 ounce hand held foam | 12            | 419576        | 2 lbs.      | \$26.99 🛡  | PROTECTED | THEUSA  |



## Black 100% Silicone Sealant

Ideal for all types of uses when a water tight seal is needed

- Great for attaching face plates to skimmers and stone lips to the AquaFalls filters
- Sold in a 2.8 ounce squeeze tube for easy application (no caulk gun needed)

| Part # | Case Quantity | Stocking Code | Ship Weight | List Price |
|--------|---------------|---------------|-------------|------------|
| BSN28  | 24            | 35626         | 1 lb.       | \$7.49 🛡   |



## Waterfall Installation Kit

A combination of the most common items needed to install ponds and waterfalls

- Includes one can black foam, one tube silicone, one can glue, one can primer . and one 6" diameter liner patch
- WIK2 has two tubes of silicone and larger size can of glue for installing large pond kits

|        |               |             | -          |  |
|--------|---------------|-------------|------------|--|
| Part # | Stocking Code | Ship Weight | List Price |  |
| WIK    | 346126        | 3 lbs.      | \$61.49    |  |
| WIK2   | 754223        | 4 lbs.      | \$72.29    |  |

EASYPRO.COM (45)



# **Check Valves**

SERIES

## **Check Valve Assemblies**

Check valve assemblies connect the pump to the plumbing and keep plumbing line full of water even when the pump is off.

- Pre-assembled check valves are sized to properly fit a pump and equipment combination to desired pipe size
- · Use the chart below to select proper check valve assembly

| Part #   | Size  | Compatible Pump Models            | Fits                                 | Stocking Code | Ship Weight | List Price |
|----------|-------|-----------------------------------|--------------------------------------|---------------|-------------|------------|
| CVA12EP  | 11⁄4" | EP2200                            | PSM                                  | 350247        | 2 lbs.      | \$66.99    |
| CVA12TG  | 11⁄4" | TLS1850, TLS2750                  | PSM                                  | 750249        | 2 lbs.      | \$66.99    |
| CVA15EP  | 11⁄2" | EP2200, EP3200N                   | PSM                                  | 650248        | 2 lbs.      | \$66.99    |
| CVA15TGM | 11⁄2" | All TLS style pumps               | PSM                                  | 551743        | 2 lbs.      | \$68.99    |
| CVA15THM | 11⁄2" | TH150                             | PSM                                  | 154372        | 2 lbs.      | \$72.49    |
| CVA15TG  | 11⁄2" | All TLS style pumps               | PSA5000&7000, PS1, JAFM, JAFL        | 851746        | 2 lbs.      | \$68.99    |
| CVA15TH  | 11⁄2" | TH150                             | PSA5000, PS1, JAFM, PV60E, JAFL      | 154375        | 4 lbs.      | \$72.49    |
| CVA20TH  | 2"    | TH150, TH250, TH400, TH750        | PSA5000&7000, PS1, JAFM, PV60E, JAFL | 774994        | 4 lbs.      | \$99.99    |
| CVA30EP2 | 3"    | All TM, TB, WQ Pumps              | PS2, JAFV                            | 9142497       | 9 lbs.      | \$189.99   |
| CVA30K*  | 3"    | TB8000,TM9500,TB12000**,TM13500** | PSA9000 & 11000                      | 3142498       | 10 lbs.     | \$189.99   |

\*Assembly is cut to length on-site and male adapter glued on, check valve installs outside skimmer

\*\*These pumps can be used only in applications where the operating head pressure reduces flow under 11000 gph (skimmer capacity)



EasyPro

# **ECO-Series**<sup>°</sup> Check Valve Assemblies

| Part #            | Size    | Compatible Pump Models    | Fits                   | Stocking Code | Ship Weight | List Price |
|-------------------|---------|---------------------------|------------------------|---------------|-------------|------------|
| SCVA1217          | 1¼"     | EP1750                    | PS4E                   | 246496        | 2 lbs.      | \$61.99    |
| SCVA12PS          | 11⁄4"   | EP850, EP1050, EP1350     | PS4E                   | 646492        | 2 lbs.      | \$61.99    |
| SCVA12MS          | 11⁄4"   | EP2200, EP3200N           | PS6E                   | 746492        | 2 lbs.      | \$61.99    |
| SCVA12TG          | 11⁄4"   | TLS1850, TLS2750          | PS6E, JAFL             | 146493        | 2 lbs.      | \$61.99    |
| SCVA15MS          | 11⁄2"   | EP2200, EP3200N           | PS6E                   | 247246        | 2 lbs.      | \$62.99    |
| CVA15TG           | 11⁄2"   | All TLS style pumps       | PS6E, PV60E            | 851746        | 2 lbs.      | \$68.99    |
| SCVA15PV          | 11⁄2"   | EP2200, EP3200N           | JAFL, PV60E, JAFM, PS1 | 547243        | 2 lbs.      | \$62.99    |
| SCVA20MS          | 2"      | TH150, TH250, TH400       | PS6E                   | 967491        | 4 lbs.      | \$89.99    |
| SCVA2047V*        | 2"      | EPA4500, EPA5500, EPA6500 | JAFL, PS1, PS6E        | 352498        | 4 lbs.      | \$69.99    |
| SCVA20TE          | 2"      | TH400, TH750              | PS10E                  | 267498        | 5 lbs.      | \$89.99    |
| SCVA2067          | 2"      | EPA4500, EPA5500, EPA6500 | PS10E                  | 967491        | 5 lbs.      | \$89.99    |
| SCVA2097          | 2" x 3" | EPA5500, EPA6500, EPA9500 | PS10E                  | 471247        | 6 lbs.      | \$94.99    |
| SCVA30PS          | 3"      | TB8000                    | PS10E                  | 3127495       | 9 lbs.      | \$169.99   |
| *Female thread at |         | ction                     |                        |               |             |            |

Female thread at pump connection

## **Pump Outlet Assemblies**

In many applications a check valve is not needed on the pump outlet. Especially on small Just-A-Falls kits. These assemblies are designed for use on pumps used inside EasyPro® pump vaults.

| Part #  | Size    | Compatible<br>Pump Models  | Fits              | Stocking<br>Code | Ship<br>Weight | List<br>Price |
|---------|---------|----------------------------|-------------------|------------------|----------------|---------------|
| PDA12EP | 11⁄4"   | EP2200                     | JAFT              | 721743           | 1 lb.          | \$28.99       |
| PDA12TG | 11⁄4"   | TLS1850, TLS2750           | JAFT              | 821744           | 1 lb.          | \$28.99       |
| PDA125  | 11⁄4"   | EP2200, EP3200N            | JAFT              | 623245           | 1 lb.          | \$30.99       |
| PDA155  | 11⁄2"   | TLS1850, TLS2750           | JAFT              | 720995           | 1 lb.          | \$27.99       |
| PDA15EP | 11⁄2"   | EP2200, EP3200N            | JAFL, PV60E, JAFM | 723627           | 1 lb.          | \$31.49       |
| PDA15TG | 11⁄2"   | All TLS style pumps        | JAFL, PV60E, JAFM | 120999           | 1 lb.          | \$27.99       |
| PDA20EP | 2"      | EPA4500, EPA5500, EPA6500  | JAFL              | 823624           | 1 lb.          | \$31.49       |
| PDA20TH | 2"      | TH150, TH250, TH400, TH750 | JAFL, PV60E, JAFM | 927742           | 2 lbs.         | \$36.99       |
| PDA3097 | 2" x 3" | EPA5500, EPA6500, EPA9500  | JAFV              | 144546           | 3 lbs.         | \$59.39       |
| PDA3016 | 3"      | All TM, TB, WQ pumps       | JAFV              | 746129           | 5 lbs.         | \$61.49       |







# Water Fill Valves & Box



## **Water Fill Valves**

#### **Brass Fill Valves**

- Ideal for use in skimmers, vaults and the water fill box (below) for maintaining water levels in many different applications
- Heavy duty brass body and brass rods are far superior to normal plastic fill valves
- All valve rods (arms) can be adjusted to fit your exact requirements
- WFS37 and WFS50 include fittings to connect to irrigation tubing

#### Box Style Fill Valve (BFS)

This durable fill valve is ideal since the float is contained inside the valve box. No chance of damaging unit when lifting pumps in or out of skimmer.

- · Recommended water pressure 35 psi
- Includes fitting to connect to ½" vinyl tubing
- Fits in small or large skimmer
- Measures 71/2" long x 3" wide x 4" high

|         |                           | Overall | Gpm   | Flow at Psi: | Stocking | Ship   | List     |            |
|---------|---------------------------|---------|-------|--------------|----------|--------|----------|------------|
| Part #  | Description               | Length  | 15    | 35           | Code     | Weight | Price    |            |
| BFS     | 1/2" box style fill valve | 7½"     | 6     | 5            | 631494   | 2 lbs. | \$41.99  |            |
| WFS37   | 1/2" economy brass valve  | 8"      | 11    | 16           | 441243   | 2 lbs. | \$54.99  | RET        |
| WFS50   | ½" brass fill valve       | 12½"    | 121/2 | 171⁄2        | 763746   | 2 lbs. | \$84.99  | <b>KEA</b> |
| WFS100  | 1" brass fill valve       | 17"     | 38    | 64           | 382498   | 3 lbs. | \$109.99 |            |
| WFS150N | 1½" brass fill valve      | 19½"    | 90    | 129          | 9189742  | 5 lbs. | \$252.99 |            |

Water fill valves may require inline pressure regulator to keep pressures below recommended limits

## **Water Fill Box**

#### Ideal for auto fills inside ponds, Just-A-Falls systems and formal pools!

- A good way to mount a water fill valve in a pond without a skimmer
- Provides an ideal housing in which to install an auto fill, 1/2" bulkhead included
- Sits inside the liner and holds fill valves up to 13" long
- 1" overflow bulkhead is included for exact water heights
- Auto fill valve sold separately



Designed to house WFS37 and WFS50 fill valves (sold separately above)

Sinacori Landscape (MI)

SERIES



| Part # | Size               | Stocking Code | Ship Weight | List Price | MADE IN |
|--------|--------------------|---------------|-------------|------------|---------|
| WFB    | 15" long x 8" x 8" | 867493        | 4 lbs.      | \$89.99 🖱  | THE USP |



MA

# Wate<mark>r Garden Supplies</mark>





## **Pump Pro-Tectors**

# Protect against plugging by creating a large surface area around the pump

- Designed to fit all brands of small pumps
- Has a polyester filter media pad inside of a nylon mesh bag
- Drawstring top with push button release keep the top closed around the pump yet makes for easy pump removal
- **PP8** has an 8" diameter and 1" thick sidewalls allowing pumps up to 6" diameter
- **PP12** has a 12" diameter and has 2" thick sidewalls allowing pumps up to 8" diameter

| Part # | Max. gph Flow | Case Quantity | Stocking Code | Ship Weight | List Price | PROTECTED                  |       |         |
|--------|---------------|---------------|---------------|-------------|------------|----------------------------|-------|---------|
| PP8*   | 1250          | 6             | 322495        | 2 lbs.      | \$29.99 🖤  |                            | BLED  | 5,      |
| PP12*  | 2550          | 4             | 429991        | 3 lbs.      | \$39.99 🛡  | DIMENSIONAL<br>RATES APPLY | ii) 🍖 | E DISCO |

| Tel    | escoping Po   | nd Net  |                      |             | 4          |    |
|--------|---|---|----------------------|-------------|------------|----|
|        | Great all around pond net for<br>skimming leaves, catching fish, etc. |   |                      |             |            |    |
| • Alun | ninum frame and handle are l  | ight weight and ve                                  | ry strong            |             |            |    |
|        | measures 17" x 18" x 16" deep<br>sier to catch fish                   | mesh and is flat al                                 | ong the front making |             |            | AR |
|        | 60" telescoping handle is oct<br>chable head for easy cleaning        | agon shaped and is super strong with<br>and storage |                      |             |            |    |
| Part # | Description   | Case Quantity                                       | Stocking Code        | Ship Weight | List Price |    |
| EPN    | Telescoping pond net  | 6   | 729996               | 4 lbs.      | \$39.99    |    |

## **Fish Shipping Bags**

- Most commonly used for hauling live fish
- Bags are made from the finest materials
- Our standard bag is 18" x 34", 3 mil and guaranteed waterproof
- Available in 100 or 250 count box

| Part # | Description                  | Stocking Code | Ship Weight | List Price |        |
|--------|------------------------------|---------------|-------------|------------|--------|
| OB100  | 18" x 34" bag, 100 count box | 850845        | 12 lbs.     | \$67.79    |        |
| OB250  | 18" x 34" bag, 250 count box | 3115428       | 31 lbs.     | \$153.89   | THEUSA |
|        |                              |               |             |            |        |





## Bander & Bands

Use this handy tool to quickly and securely close your fish shipping bags. For maximum holding power use two bands at a time on each bag.

| Part # | Description        | Stocking Code | Ship Weight | List Price |  |
|--------|--------------------|---------------|-------------|------------|--|
| BBT    | Bag sealing tool   | 424985        | 2 lbs.      | \$35.69    |  |
| BB     | Bands, 100 per bag | 74406         | 1 lb.       | \$6.29 bag |  |



# **Underwater Lighting**

EasyPro

## **Extend your water features into the night!**

EasyPro® offers a wide variety of underwater lighting options including halogen, LED and Cabrio color changing LED lights; all designed to create beautiful nighttime displays.



## Brilliant LED Fountain Lights

These IP68 rated stainless steel lights are designed to slide over top of fountain stand pipes and illuminate formal water features, they can also be used in waterfalls and ponds.

- 15' power cords
- 12v power, use with EasyPro<sup>®</sup> transformers on page 56
- Adjustable lights can be mounted at desired height on stand pipe and secured in place with stainless mounting screws (included)
- 2800-3000 K warm white LED
- Five year warranty



BFL18



BFL12

Bright LED lights can be attached directly to fountain stand pipes or used in ponds and waterfalls!





| Part # | Description            | Fits PVC Stand Pipe | Light Dimensions   | Stocking Code | Ship Weight | List Price |     |
|--------|------------------------|---------------------|--------------------|---------------|-------------|------------|-----|
| BFL9   | 9 watt fountain light  | 1" diameter         | 6½" dia. x 2%" h   | 2153674       | 5 lbs.      | \$204.89 🛡 | MAP |
| BFL12  | 12 watt fountain light | 1½" diameter        | 7⅛" dia. x 3⅛" h   | 3207379       | 6 lbs.      | \$276.49 🖱 |     |
| BFL18  | 18 watt fountain light | 2" diameter         | 7%" dia. x 31⁄8" h | 6245028       | 7 lbs.      | \$326.69 🛡 |     |





# LED Lighting



## **Compact LED Lights**



## **Extra Bright Mini LED Lights**

The small  $1\!$  diameter light fixture is rock shaped which makes hiding them easy.

- Low voltage lights are smaller than a golf ball and yet have an incredibly bright output with 16 diodes.
- Each 1.25 watt light has 15' power cord with quick connect plug plus **one year warranty**

**LED2W** - Pack of two warm white LED lights

LED2K - Pack of three warm white LED lights with MT10 transformer



| Part # | <b>Case Quantity</b> | Stocking Code | Ship Weight | List Price |
|--------|----------------------|---------------|-------------|------------|
| LED2W  | 6                    | 759241        | 2 lbs.      | \$78.99 🛡  |
| LED2K  | 4                    | 297490        | 4 lbs.      | \$129.99 🛡 |
|        |                      |               |             |            |

LED2W lights come with quick connect plug cord ends for easy connection to MT10, MT20 or EPT45 transformers on page 55

.



## 3 Watt LED Light

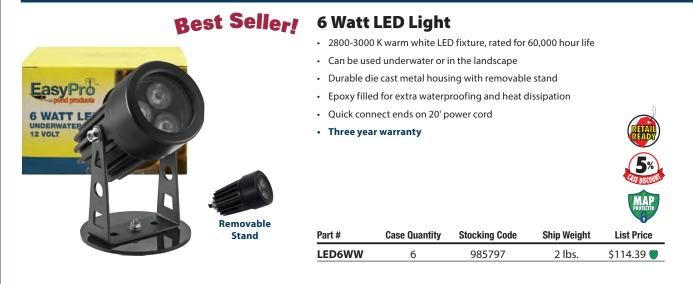
- 2800-3000 K warm white
  - Cast aluminum housing and removable stand
- 3" tall x 15/8" dia., 3" dia. base
- Equivalent of 20 watt halogen bulb
- Quick connect ends on 15' power cord
- Two year warranty

**LED4WW** - Single LED light **LED4WWK** - Pack of two LED lights with EPI

LED4WWK - Pack of two LED lights with EPT45 transformer

| Part # | Case Quantity | Stocking Code | Ship Weight | List Price |
|--------|---------------|---------------|-------------|------------|
| LED4WW | 6             | 267491        | 2 lbs.      | \$89.99 🛡  |
| LED4WW | к —           | 2172495       | 6 lbs.      | \$229.99 🛡 |

LED4WW lights come with quick connect plug cord ends for easy connection to MT10, MT20 or EPT45 transformers on page 55



LED6WW lights come with quick connect plug cord ends for easy connection to MT10, MT20 or EPT45 transformers on page 55





SINCE 1970 Stainless Steel LED Lighting

EasyPro

LIGH1

EasyPro

LED LIGHT

#### 9 Watt Stainless Steel LED Light

- Patent pending design increases cooling for longer life
- Five year warranty!
- 316 stainless steel housing

EasyPro

- 2800-3000 K warm white
- 1230 lumens per fixture
- 30' power cord with bare leads, 12v, AC
- 6" tall x 4¾" diameter
- LED9WW One warm white LED light

LED9WWK - Pack of two warm white LED lights with EPT45 transformer

| Part # | Case Quantity | Stocking Code | Ship Weight | List Price | READY         |           |
|--------|---------------|---------------|-------------|------------|---------------|-----------|
| LED9WW | 6             | 4145570       | 3 lbs.      | \$194.09 🛡 | 5%            | MAP       |
| LED9WW | к —           | 1296758       | 11 lbs.     | \$399.79 🖤 | CASE DISCOUNT | PROTECTED |

## **12 Watt Stainless Steel LED Light**

- Patent pending design increases cooling for longer life
- Five year warranty!
- 316 stainless steel housing
- 2800-3000 K warm white
- 1380 lumens per fixture
- 30' power cord with bare leads, 12v, AC •
- 7<sup>1</sup>/<sub>2</sub>" tall x 6<sup>1</sup>/<sub>4</sub>" diameter

| Part # | Case Quantity | Stocking Code | Ship Weight | List Price |   |
|--------|---------------|---------------|-------------|------------|---|
| LED12W | <b>W</b> 6    | 7157120       | 4 lbs.      | \$209.49 🖤 | _ |

#### **18 Watt Stainless Steel LED Light**

- Patent pending design increases cooling for longer life
- Five year warranty!
- 316 stainless steel housing
- 2800-3000 K warm white
- 2070 lumens per fixture •
- 30' power cord with bare leads, 12v, AC •
- 01/II. II. 71/II. II

| • 8¼" tall : | x 7½" diameter |               |             |            |           |
|--------------|----------------|---------------|-------------|------------|-----------|
| Part #       | Case Quantity  | Stocking Code | Ship Weight | List Price | 5% MAP    |
| LED18WV      | <b>N</b> 6     | 3202127       | 5 lbs.      | \$269.49 🛡 | PROTECTED |





## **EASYPRO.COM**

# <u>Cabrio</u> Color Changing LED Lighting



-

M- M-

a 60' range.

cabrio

Remote

Control

This remote is required to operate all Cabrio lights on this page. The Cabrio remote control works with radio frequency (RF) for up to



#### A revolution in underwater lighting! This compact light emits intense light while only using 4 watts.

- Wide spectrum of color options
- Stainless steel housing with removable base
- Epoxy filled. Use in or out of water
- Sync with all your other Cabrio lights using a single remote control.
- 15' power cord with quick connect plugs



# cabrio Compact Color Changing LED Light

| Part #  | Description                        | Max Watts | Stocking Code | Ship Weight | List Price |
|---------|------------------------------------|-----------|---------------|-------------|------------|
| CLED4SS | Cabrio color changing LED light    | 3         | 6104993       | 2 lbs.      | \$139.99 🛡 |
| CLEDRC  | Cabrio remote control with battery |           | 819272        | 1 lb.       | \$25.69 🛡  |

1 Year

arrantv







5 Year

Warrantv!



## cabrio Color Changing LED Light Strips

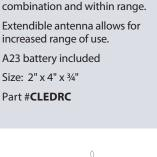
#### **Compatible with Vianti Falls Spillways**

• 15' power cord with quick connect plugs

| Part # | Description                         | Max.<br>Watts | Stocking<br>Code | Ship<br>Weight | List Price |
|--------|-------------------------------------|---------------|------------------|----------------|------------|
| CLED11 | Cabrio 11" color changing LED strip | 3             | 397498           | 3 lbs.         | \$129.99 🛡 |
| CLED23 | Cabrio 23" color changing LED strip | 7             | 6149999          | 4 lbs.         | \$199.99 🛡 |
| CLED35 | Cabrio 35" color changing LED strip | 9             | 5217494          | 5 lbs.         | \$289.99 🛡 |
| CLEDRC | Cabrio Remote control with battery  |               | 819272           | 1 lb.          | \$25.69 🛡  |


Cabrio lighting is not approved for use in swimming pools or spas. Finish on light strips may vary

800-448-3873



A single remote can operate multiple Cabrio fixtures in any









# **Advanced RGB Lighting**

## **Color Changing Pond & Water Feature Lights**

Maximize the impact of your water feature at night! Designed for use on floating fountains, these extra bright LED lights are also ideal for creating optimal nighttime displays on a wide variety of water features.

- Stainless steel 17 watt lights have both true warm white diodes and color changing diodes.
- Quick connect plugs on controller, cables and lights for easy assembly
- Stainless steel mounting brackets and hardware
- Weather resistant digital timer/controller with remote control. The remote control works up to 1000' and makes selecting colors and adjusting the brightness easy. RGBC controllers feature built-in memory protection in case of power interruption.
- Multiple controllers can be synced with one remote control.
- Red, green, blue, warm white, lavender, cyan and yellow-green solid colors plus several preprogrammed sequences with additional colors

**Custom build** these lighting systems by selecting the number of lights needed and the corresponding controller. Then use a 15' or 30' power cable and splitters to complete the layout!












Tranquil Escapes (SC)



#### Light Fixtures

| Part #     | Description   |            | Stocking Code | Ship Weight | List Price |  |
|------------|---|------------|---------------|-------------|------------|--|
| RGB9PL     | RGBW LED Stainless Steel fixture w/ pigtail quick con | 7216993    | 3 lbs.        | \$279.99 🖱  | MAP        |  |
| Controller | 'S  |            |               |             |            |  |
| Part #     | Description   | Max Lights | Stocking Code | Ship Weight | List Price |  |
| RGBC4M     | Controller with timer for 5 pin RGBW LED system       | 4          | 7201493       | 8 lbs.      | \$259.99 🛡 |  |
| RGBC6M     | Controller with timer for 5 pin RGBW LED system       | 6          | 2294496       | 9 lbs.      | \$379.99 🖤 |  |

#### **Splitters**

LKC5030

Power cord for 5 pin RGBW LED Systems

| Part #    | Description                                    | In/Out      | Stocking Code | Ship Weight | List Price |
|-----------|--|-------------|---------------|-------------|------------|
| FCR12     | Splitter for 5 pin low voltage RGBW LED system | 1x2         | 537191        | 1 lb.       | \$47.99 🛡  |
| FCR13     | Splitter for 5 pin low voltage RGBW LED system | 1x3         | 148435        | 1 lb.       | \$62.49 👹  |
| FCR14     | Splitter for 5 pin low voltage RGBW LED system | 1x4         | 765873        | 2 lbs.      | \$84.99 🛡  |
| Power Cor | rds  |             |               |             |            |
| Part #    | Description                                    | Cord Length | Stocking Code | Ship Weight | List Price |
| LKC5015   | Power cord for 5 pin RGBW LED Systems          | 15'         | 549591        | 3 lbs.      | \$63.99 🛡  |

30'

187575

\$112.99 🛡

4 lbs.



# LED Liahtina





# LED Fountain/Statuary Light Set

- 3/4" tubing
- 10' power cord between light and transformer, 6' power cord on transformer



3 LED Lights & Transformer



155997

3 lbs.

## **Underwater LED Light Strips**

Part #

More than just an underwater light! Use with pathways and bridges to accent your pond.

- Ideal for use with Vianti Falls on page 23, waterfall diffusers on page 25 or underwater to light up waterfalls, streams, etc.
- 15' power cord between light and transformer •
- Available in 11", 23" or 35" lengths and in warm white or blue •

10

\*

Use in or out of water (fresh water only) •

2 · · ·

Three year warranty .

2

# **Todd Panabaker Construction (WA)**



\$79.99

| Part #  | Description                     | Max. Watts | Transformer Included | Stocking Code | Ship Weight | List Price |
|---------|---------------------------------|------------|----------------------|---------------|-------------|------------|
| LED11WW | 11" LED light strip, warm white | 1.75       | MT10                 | 274991        | 3 lbs.      | \$99.99 🛡  |
| LED11CB | 11" LED light strip, blue       | 1.75       | MT10                 | 874992        | 3 lbs.      | \$99.99 🖤  |
| LED23WW | 23" LED light strip, warm white | 3.5        | MT10                 | 9127493       | 4 lbs.      | \$169.99 🖤 |
| LED23CB | 23" LED light strip, blue       | 3.5        | MT10                 | 3127496       | 4 lbs.      | \$169.99 🖤 |
| LED35WW | 35" LED light strip, warm white | 9          | MT20                 | 5194998       | 5 lbs.      | \$259.99 🖤 |
| LED35CB | 35" LED light strip, blue       | 9          | MT20                 | 6194992       | 5 lbs.      | \$259.99 🖤 |

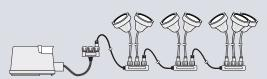
Finish on light strips may vary

## **Lighting Bulbs & Parts**

| Part # | Description/Watts                             | Fits          | Stocking<br>Code | Ship<br>Weight | List<br>Price |
|--------|---|---------------|------------------|----------------|---------------|
| LED6B  | Warm white LED bulb - 6 watts                 | EPL20, LED6WP | 135093           | 1 lb.          | \$46.79       |
| LEDEX6 | 15' extension cable for use with LED lights   |               | 317778           | 1 lb.          | \$23.69       |
| L3WS   | Three way LED splitter - forked connector     |               | 711175           | 1 lb.          | \$14.89       |
| L3WP   | Three way LED splitter - quick connect plug o | 211173        | 1 lb.            | \$14.89        |               |



LED6B Warm white LED bulb for EPL20 & LED6WP



LEDEX6 - 15' extension cable for use with LED lights, extend distances between LED light fixtures from one transformer (see drawing)











## Low Voltage Transformers

3 Year limited warranty on all transformers!

#### 10 Watt Transformer

- Three outlet strip is ideal for use with LED lights
- Transformer plugs directly into outlet



## 20 Watt Transformer

- Six outlet strip makes connecting multiple lights easy!
- Great for use with low wattage LED lights
- Use with outdoor timer



## 45 Watt Transformer with Photo Eye

- Photo eye for automatic on at dusk with four, six or eight hour settings
- Includes screw type connectors for halogen lights and three way splitter for LED lights



| Part # | Watts     | Power<br>Cord  | Size<br>W x D x H       | Photo Eye<br>Included | Case<br>Quantity | Stocking<br>Code | Ship<br>Weight | List Price |
|--------|-----------|----------------|-------------------------|-----------------------|------------------|------------------|----------------|------------|
| MT10   | 10w       | _              | 1%" x 1%" x 3¼"         | no                    | 6                | 319194           | 1 lb.          | \$25.59 👅  |
| MT20   | 20w       | 2'             | 2" x 2" x 2½"           | no                    | 6                | 636223           | 2 lbs.         | \$48.29 👅  |
| EPT45  | 45w       | 6'             | 3½" x 5" x 2½"          | yes                   | 6                | 355791           | 5 lbs.         | \$74.39 👅  |
| LEDEX6 | 15' exter | nsion cable f  | or use with LED lights  | -                     | -                | 317777           | 1 lb.          | \$23.69    |
| L3WP   | Three wa  | ay LED splitte | er - quick connect plug | connector             | -                | 211171           | 1 lb.          | \$14.89    |

# 100/150 Watt Transformers with Photo Eye

- Has a photo eye that automatically turns on at dusk and a timer that runs four, six or eight hours before turning lights off
- Epoxy filled and weatherproof for long life
- Capable of 100% loads
- 150w model also available in 230v (EPT1502)



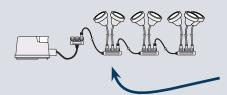




Rick Smith (MI)

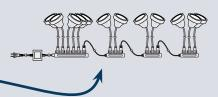
55

|            | Power                              | Size   | Photo Eye  | Case   | Stocking  | Ship   |  |
|------------|------------------------------------|--|--|--|---|--|--|
| Watts      | Cord                               | W x D x H  | Included   | Quantity   | Code  | Weight   | List Price   |
| 100w       | 17"                                | 4" x 6" x 3½"  | yes  | 4  | 281741  | 8 lbs.   | \$108.99 🛡   |
| 150w       | 17"                                | 4" x 6" x 3½"  | yes  | 4  | 4101246   | 9 lbs.   | \$134.99 🛡   |
| 150w       | 17"                                | 4" x 6" x 3½"  | yes  | 4  | 4101247   | 9 lbs.   | \$134.99 🖤   |
| 15' extens | ion cable for ι                    | use with LED lights  | -  | -  | 317777  | 1 lb.  | \$23.69  |
| Three way  | / LED splitter -                   | forked connector   | -  | -  | 711175  | 1 lb.  | \$14.89  |
|            | 100w<br>150w<br>150w<br>15' extens | Watts         Cord           100w         17"           150w         17"           150w         17"           150w         17"           150w         17"           15' extension cable for the set of the set | Watts         Cord         W x D x H           100w         17"         4" x 6" x 3½"           150w         17"         4" x 6" x 3½" | Watts         Cord         W x D x H         Included           100w         17"         4" x 6" x 3½"         yes           150w         17"         4" x 6" x 3½"         yes           15' extension cable for use with LED lights         -         - | Watts         Cord         W x D x H         Included         Quantity           100w         17"         4" x 6" x 3½"         yes         4           150w         17"         4" x 6" x 3½"         yes         4           150w         17"         4" x 6" x 3½"         yes         4           150w         17"         4" x 6" x 3½"         yes         4           150w         17"         4" x 6" x 3½"         yes         4           15' extension cable for use with LED lights         -         - | Watts         Cord         W x D x H         Included         Quantity         Code           100w         17"         4" x 6" x 3½"         yes         4         281741           150w         17"         4" x 6" x 3½"         yes         4         4101246           150w         17"         4" x 6" x 3½"         yes         4         4101247           15' extension cable for use with LED lights         -         -         317777 | Watts         Cord         W x D x H         Included         Quantity         Code         Weight           100w         17"         4" x 6" x 3½"         yes         4         281741         8 lbs.           150w         17"         4" x 6" x 3½"         yes         4         4101246         9 lbs.           150w         17"         4" x 6" x 3½"         yes         4         4101247         9 lbs.           150w         17"         4" x 6" x 3½"         yes         4         4101247         9 lbs.           15' extension cable for use with LED lights         -         -         317777         1 lb. |





15' extension cable for use with LED lights, extend distances between LED light fixtures from one transformer and add more lights



EasyPro



ph<u>a Liner PVC</u>

\*\*For Cut, Rolls and Boxed Liner, actual width dimension can be up to 1.25' wider than sizes listed.



#### PROTECTION. STRENGTH. FLEXIBILITY.

- Fish Grade and UV Stable certified
- A quality PVC lining option for hard-to-get EPDM liner
- Easy to seam with single-step adhesive
- Flexible and easy to work with
- Customizable for all pond sizes
- 10 Year warranty

The fish grade, UV stable Alpha Liner offers an easy to work with material that conforms well to all pond shapes. Available in common roll sizes, 6.5' core lengths for easy storage on your liner rack systems as well as a boxed option, ideal for easy retail and online sales.

It is also available in custom factory fabricated panels, up to 25,000 sq ft, ideal for large pond applications. This is one of the most easy to seam liners on the market, avoiding the hassle of seam tape or heat welding.

#### **Cut Liner**

• Any roll width of up 100' long

| <ul> <li>Multiply length x width x cost<br/>per square foot to determine<br/>liner cost</li> </ul> |                  |                           |
|--|------------------|---------------------------|
| Part # Description   | Stocking<br>Code | List Price<br>Per Sq. Ft. |

| Part # | Description                          | Code | Per Sq. Ft. |
|--------|--------------------------------------|------|-------------|
| AL30   | 30 mil liner, specify width & length | 3724 | \$0.89      |
|        |                                      |      |             |



#### **Boxed 30 Mil Pond Liner**

Retail ready packaging saves you time and money by allowing customers to help themselves with pre-cut liners!



| Part # | Boxed<br>Liner Size | Finished<br>Pond Size* | Stocking<br>Code | Ship<br>Weight | List<br>Price |
|--------|---------------------|------------------------|------------------|----------------|---------------|
| AL610  | 6' x 10'            | 2' x 6'                | 743205           | 16 lbs.        | \$53.40       |
| AL1210 | 12' x 10'           | 8' x 6'                | 886401           | 28 lbs.        | \$106.80      |
| AL1215 | 12' x 15'           | 8' x 11'               | 6129603          | 42 lbs.        | \$160.20      |
| AL1220 | 12' x 20'           | 8' x 16'               | 3172807          | 55 lbs.        | \$213.60      |
| AL1815 | 18' x 15'           | 14' x 11'              | 6194409          | 65 lbs.        | \$240.30      |
| AL1820 | 18' x 20'           | 14' x 16'              | 8259203          | 85 lbs.        | \$320.40      |
| AL2420 | 24' x 20'           | 20' x 16'              | 1345603          | 125 lbs.       | \$427.20      |
|        |                     |                        |                  | 1 1 60         |               |

\*Finished pond sizes are approximate and are based on a depth of 24"



#### 30 Mil Liner Rolls - 100'

| Part #  | Liner<br>Size | Core<br>Length* | Stocking<br>Code | Approximate<br>Ship Weight | List<br>Price |  |  |  |
|---|---------------|-----------------|------------------|----------------------------|---------------|--|--|--|
| AL6R  | 6' x 100'     | 6.5'            | 9378008          | 126 lbs.                   | \$534.00      |  |  |  |
| AL12R   | 12' x 100'    | 6.5'            | 1756007          | 252 lbs.                   | \$1068.00     |  |  |  |
| AL18R   | 18' x 100'    | 6.5'            | 91134007         | 378 lbs.                   | \$1602.00     |  |  |  |
| AL24R   | 24' x 100'    | 6.5'            | 31512008         | 504 lbs.                   | \$2136.00     |  |  |  |
| AL30R   | 30' x 100'    | 6.5'            | 41890002         | 630 lbs.                   | \$2670.00     |  |  |  |
| *Core length may vary depending on manufacturer |               |                 |                  |                            |               |  |  |  |

#### Custom 30 Mil Liner

- Order width in increments of 6.25'
- Maximum length\*: 250 ft.
- Maximum panel size: 25,000 sq. ft.

| Part # | Square Feet<br>Quantity |      |          | List<br>Price |  |
|--------|-------------------------|------|----------|---------------|--|
| AL30CM | 1000'-10,000'           | 4678 | 210 lbs. | \$0.89        |  |
|        | 10,001'-20,000'         | 2631 | 210 lbs. | \$0.89        |  |
|        | 20,000'+                | Call | 210 lbs. | Call          |  |
|        |                         |      |          |               |  |

\*\$0.03/sq ft surcharge for lengths over 250'

#### All liner rolls ship motor freight - call for quote



#### **Bodied Adhesive for Alpha Liners**

Contact adhesive for PVC provides a super strong, waterproof, flexible bond. Also excellent for patching and sealing PVC.

| Part # | Size     | Approximate<br>Seam Coverage | Stocking<br>Code | Ship<br>Weight | List<br>Price |
|--------|----------|------------------------------|------------------|----------------|---------------|
| LBA32  | 1 quart  | 35 linear feet of seaming    | 537497           | 3 lbs.         | \$49.99       |
| LBA128 | 1 gallon | 150 linear feet of seaming   | 793745           | 10 lbs.        | \$124.99      |





# EPDM Liner

## **Firestone** PondGard<sup>TM</sup> **45 Mil EPDM Rubber Liner**

EPDM liners are the preferred choice for landscapers, nurseries and water garden installers because they are extremely flexible and very puncture resistant

- Fish friendly EPDM liners have been tested and have proven to be safe with fish and plants
- Highly flexible EPDM liners remain flexible in extreme temperatures, from -40° to + 175°F
- Tough, weather resistant EPDM liners are UV resistant and will not crack with age
- Manufacturer may vary depending on size of liner

PL45 45 mil liner, specify width & length

Limited lifetime warranty! •

#### **Cut Liner**

Part # Description

- · Standard width cut to your desired length
- Multiply length x width x cost per square foot to determine liner cost



Stocking List Price Code Per Sq. Ft. 1961 \$1.12



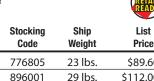
Boxed

Liner Size

Part #

#### **Boxed 45 Mil Pond Liner**

Several sizes of liner are available pre-cut and boxed. This is often desired in retail settings to eliminate the labor of having to cut small pieces for customers. Save time and money by allowing customers to help themselves with pre-cut liners!



| PL810  | 8' x 10'  | 4' x 6'   | 776805  | 23 lbs.  | \$89.60  |
|--------|-----------|-----------|---------|----------|----------|
| PL1010 | 10' x 10' | 6' x 6'   | 896001  | 29 lbs.  | \$112.00 |
| PL1015 | 10' x 15' | 6' x 11'  | 6144003 | 43 lbs.  | \$168.00 |
| PL1515 | 15' x 15' | 11' x 11' | 3216007 | 64 lbs.  | \$252.00 |
| PL1520 | 15' x 20' | 11' x 16' | 6288009 | 86 lbs.  | \$336.00 |
| PL1525 | 15' x 25' | 11' x 21' | 8360003 | 107 lbs. | \$420.00 |
| PL2020 | 20' x 20' | 16' x 16' | 1384003 | 114 lbs. | \$448.00 |

\*Finished pond sizes are approximate and are based on a depth of 24"

Finished

Pond Size\*

VOLUME DISCOUNT — If you purchase more than 15 rolls of liner per year, contact us about our volume pricing plan.

Purchase a full truck load (120,000 square feet) and get free shipping along with special pricing! Contact us for details!





#### 45 Mil Rubber Liner Rolls - 50'

| Part #      | Liner<br>Size | Core<br>Length* | Stocking<br>Code | Approximate<br>Ship Weight | List<br>Price |
|-------------|---------------|-----------------|------------------|----------------------------|---------------|
| PLR105      | 10' x 50'     | 6.5'            | 1430009          | 150 lbs.                   | \$560.00      |
| PLR155      | 15' x 50'     | 6.5'            | 1645007          | 225 lbs.                   | \$840.00      |
| PLR205      | 20' x 50'     | 6.5'            | 9860007          | 300 lbs.                   | \$1120.00     |
| PLR255      | 25' x 50'     | 6.5'            | 31075008         | 375 lbs.                   | \$1400.00     |
| PLR305      | 30' x 50'     | 6.5'            | 41290002         | 450 lbs.                   | \$1680.00     |
| PLR355      | 35' x 50'     | 11'             | 91505001         | 525 lbs.                   | \$1960.00     |
| PLR405      | 40' x 50'     | 11'             | 31720008         | 600 lbs.                   | \$2240.00     |
| PLR505      | 50' x 50'     | 11'             | 62150009         | 750 lbs.                   | \$2800.00     |
| *Corolonath | na average da | nonding         | on no an ufacti  |                            |               |

\*Core length may vary depending on manufacturer

#### 45 Mil Rubber Liner Rolls - 100'

| Part #       | Liner<br>Size | Core<br>Length* | Stocking<br>Code | Approximate<br>Ship Weight | List<br>Price |
|--------------|---------------|-----------------|------------------|----------------------------|---------------|
| PLR051       | 5' x 100'     | 6.5'            | 7445006          | 150 lbs.                   | \$560.00      |
| PLR101       | 10' x 100'    | 6.5'            | 8860003          | 300 lbs.                   | \$1120.00     |
| PLR151       | 15' x 100'    | 6.5'            | 81290001         | 450 lbs.                   | \$1680.00     |
| PLR201       | 20' x 100'    | 6.5'            | 61720009         | 600 lbs.                   | \$2240.00     |
| PLR251       | 25' x 100'    | 11'             | 92150004         | 750 lbs.                   | \$2800.00     |
| PLR301       | 30' x 100'    | 11'             | 72580001         | 900 lbs.                   | \$3360.00     |
| PLR351       | 35' x 100'    | 11'             | 83010009         | 1,050 lbs.                 | \$3920.00     |
| PLR401       | 40' x 100'    | 11'             | 43440001         | 1,200 lbs.                 | \$4480.00     |
| PLR501       | 50' x 100'    | 11'             | 54300008         | 1,500 lbs.                 | \$5600.00     |
| *Core length | may vary dep  | ending o        | n manufactu      | rer                        |               |



All liner rolls ship motor freight - call for quote

## See liner accessories on page 60



# EasyWeave Liner

EasyPro



Mid Michigan Ponds (MI)

20 year warranty when under water, 10 year warranty when exposed to direct sunlight. Pipe boots are available for sealing around incoming lines below water. Contact us for details.

## EasyWeave Reinforced Woven **Polyethylene Pond Liners**



#### Ideal for lining large ponds — up to 75,000 square feet in one piece and custom made to your pond size

These EasyWeave polyethylene liners are engineered to offer great strength in a light weight liner material. The material is UV stabilized to offer years of worry free protection against the damaging rays of the sun. Unlike regular multi-layered liners which simply stack the layers of liner on top of each other, these liners are woven together — this gives the ultimate in strength. Because of the light weight and strength, these liners can be manufactured in sizes up to 75,000 square feet.

#### **Features**

- Designed for easy installation and long life span
- Puncture, abrasion and chemically resistant construction
- · High strength HDPE woven core that provides superior dimensional stability
- · Outstanding UV, ozone and oxidation resistance
- Unlike standard PVC liners, which need 12" of soil over the entire liner, these liners do not require coverage other than around the edges — this lowers the overall installation cost dramatically!
- Custom made liners require approximately 10-14 days for manufacturing and delivery

#### Liner Panel Size Parameters

Width: 12' width increment standard, 6' increment width available for additional \$150.00 · Length: Any desired length in 1' increments up to 300' long

| Part # | Thickness | Maximum<br>Panel Size** | Maximum Pallet<br>Size Liner | Square Feet<br>Quantity | Stocking<br>Code | Ship Weight<br>per 1000 sq. ft. | List Price<br>per sq. ft. |
|--------|-----------|-------------------------|------------------------------|-------------------------|------------------|---------------------------------|---------------------------|
| WCP24  | 24 mil    | 75,000                  | 18,000'                      | 1000' - 10000'          | 6408             | 80 lbs.                         | \$0.59                    |
|        |           |                         |                              | 10001' - 20000'         | 2381             | 80 lbs.                         | \$0.56                    |
|        |           |                         |                              | 20000' - 40000'         | 4355             | 80 lbs.                         | \$0.53                    |
|        |           |                         |                              | 40000'+                 | —                |                                 | Call                      |
| WCP30  | 30 mil    | 65,000                  | 16,000'                      | 1000' - 10000'          | 9446             | 93 lbs.                         | \$0.64                    |
|        |           |                         |                              | 10001' - 20000'         | 5422             | 93 lbs.                         | \$0.61                    |
|        |           |                         |                              | 20001' - 40000'         | 5384             | 93 lbs.                         | \$0.58                    |
|        |           |                         |                              | 40000'+                 | _                |                                 | Call                      |



Outside Inc. (MI)

\*\*Liners over 16,000 sq. ft. come as large roll and ship on flat bed truck



Each kit covers approximately 60 sauare feet of surface area!

## **Pond Shield®**

Ideal for sealing concrete ponds, pools and fountains

This non-toxic two-part epoxy sealer is designed specifically for sealing concrete, steel, wood, fiberglass, etc. With Pond Shield you get all the water proofing of a liner without the wrinkles.

- Easy To Apply No special equipment needed, just brush or roll on
- Flexible remains flexible from -78° to 140°F
- Durable Bonds to substrate rather than covering it, leading to longer life and less repairs/maintenance
- Beautiful Provides a smooth, hard finish with no wrinkles or folds Makes surface easier to clean
- 1.5 quart kits are easy to ship. Can be special ordered in larger containers but due to hardening time . smaller 1.5 quart batches are recommended

#### Stocked in black. All other colors drop ship with a 2 kit minimum.

| Part # | Description                  | Minimum Quantity               | Stocking Code | Ship Weight | List Price | _ (     |
|--------|------------------------------|--------------------------------|---------------|-------------|------------|---------|
| PAQB   | Black Pond Shield            | In stock - no minimum          | 371991        | 6 lbs.      | \$95.99    | RETAIL  |
| PAQC   | Clear Pond Shield            | Factory direct - 2 kit minimum | 271994        | 6 lbs.      | \$95.99    | READY   |
| PAQG   | Gray Pond Shield             | Factory direct - 2 kit minimum | 871997        | 6 lbs.      | \$95.99    | Mana    |
| PAQCBL | Competition Blue Pond Shield | Factory direct - 2 kit minimum | 571996        | 6 lbs.      | \$95.99    |         |
| PAQDBL | Delta Blue Pond Shield       | Factory direct - 2 kit minimum | 871997        | 6 lbs.      | \$95.99    | THE USA |
| PAQW   | White Pond Shield            | Factory direct - 2 kit minimum | 971991        | 6 lbs.      | \$95.99    |         |
| PAQFG  | Forest Green Pond Shield     | Factory direct - 2 kit minimum | 271993        | 6 lbs.      | \$95.99    |         |

Available in seven colors!





# 1970 Underlayment & Liner Air Vent

## Pond Liner Underlayment



- 5 oz. non-woven geotextile fabric in two widths 5' and 10', easy to match up to the EPDM liner sold in 5' widths
- Provides additional tear and puncture protection from roots, stones or any other sharp objects
- · Provides enhanced soil stability and erosion control
- Can be used on top of liner as well to protect from punctures when adding gravel
- Full rolls are 360' long

EasyPro





#### 5' & 10' wide rolls! Contact us for special pricing on ten rolls or more

| 10%           | Part #   | Description                 | Stocking Code | Ship Weight | List Price     |
|---------------|----------|-----------------------------|---------------|-------------|----------------|
| OFF TO ROLLS* | FPU      | 5' or 10' wide x any length | 1233          | _           | \$0.35/sq. ft. |
|               | PLU5360  | 5' wide x 360' roll         | 2326717       | 65 lbs.     | \$408.39 roll  |
|               | PLU10360 | 10' wide x 360' roll        | 7603115       | 125 lbs.    | \$753.89 roll  |

## **Underliner Vent System**

Helps to prevent uplifting or floating of pond liners caused by methane gasses in organic soils or high water tables

- Provides a strong, secure channel for ground water and gasses to freely flow through to designated exits (GE4EO end outlets)
- Prefabricated 6" strip consisting of a molded grid wrapped in geotextile fabric to permit a high flow of water into the molded grid while restraining soil particles





- Easy to install no heavy equipment or skilled labor needed — Simply roll out in the deepest portion of your pond
- Comes in 150' long rolls, is 6" wide and 1" tall







Ships from our warehouse — no minimum order!

| Part # | Description                      | Stocking Code | Ship Weight | List Price Each | _      |
|--------|----------------------------------|---------------|-------------|-----------------|--------|
| GE615  | 0 Underliner Vent - 6"x150' roll | 4266229       | 24 lbs.     | \$322.69        |        |
| GE4EO  | 4" End outlet                    | 326568        | 3 lbs.      | \$32.19         | THE US |



## **Liner Air Vent**

- Use these  $1^{1}\!/\!{}_{2}^{\prime\prime}$  vents to release air or water trapped under pond liners
- Includes 11/2" bulkhead fitting and pressure relief fitting
- · Helps prevent liner from floating up when air (or water) gets trapped underneath

| Part # | Description    | Stocking Code | Ship Weight | List Price |
|--------|----------------|---------------|-------------|------------|
| LAV    | Liner air vent | 135027        | 1 lb.       | \$46.69    |



# EPDM Liner Accessories





## **Pond Patch Kit**

#### Includes:

- Two 6" x 6" patches One 2 ounce bottle of
- primer
- Roller
- . Scrubber pad
- Disposable gloves

## **Double Sided Liner Tape**

IDK

- Two sided tape for joining two pieces of liner together
- For maximum sealing use cover strip with this tape
- Available 3" or 6" wide

FST325

## **Seam Rollers**

- Perfect for applying heavy pressure to the seam to properly fuse tape to liner
- Available in contractor grade wood/metal or a DIY roller with plastic handle **FSRP**
- FSR roller is made from silicone and will not stick to tape or liner



ТВА

List

FTB

Ship

## **10' Aluminum Termination Bar**

- Pre-punched in 4" increments
- Use every hole when terminating underwater, every other hole above water
- Can be cut in half to ship UPS or must ship via freight in full 10' lengths

Stocking

| Part # | Description                     | Code    | Weight  | Price     |
|--------|---------------------------------|---------|---------|-----------|
| FJC    | 6" circular liner patch         | 45817   | 1 lb.   | \$9.69    |
| LSK    | 3" seam tape kit                | 859996  | 5 lbs.  | \$79.99 🛡 |
| LSP02  | Seam primer, 2 ounces           | 37319   | 3 lbs.  | \$12.19   |
| LPK    | Pond patch kit                  | 319792  | 2 lbs.  | \$32.99 🛡 |
| FQPQ*  | QuickPrime, 1 quart             | 630836  | 3 lbs.  | \$51.39   |
| FQP*   | QuickPrime, 1 gallon            | 364914  | 10 lbs. | \$108.19  |
| FCS    | One sided tape per foot         | 14196   | —       | \$5.99    |
| FCS25  | One sided tape 25' roll         | 575593  | 8 lbs.  | \$107.99  |
| FCSF   | One sided tape 100' roll        | 1265994 | 2 lbs.  | \$379.99  |
| FST310 | 2 sided tape, 3" wide, 10' roll | 315398  | 1 lb.   | \$21.99   |
| FST325 | 2 sided tape, 3" wide, 25' roll | 733595  | 2 lbs.  | \$47.99   |
| FST350 | 2 sided tape, 3" wide, 50' roll | 561591  | 4 lbs.  | \$87.99   |
|        |                                 |         |         |           |

\* Restricted shipment to CA, CT, DC, MA, MD, ME, NH, NJ, NY, PA, RI, VT

800-448-3873

## **Liner Cleaning Pads**

- · These pads are used to apply seam primer, clean and prepare the seam area prior to installing tape or tape accessories
- Includes five pads

٠

٠

seals approximately 20 lineal feet, apply with

| Part # | Description                      | Code   | Weight  | Price    |
|--------|----------------------------------|--------|---------|----------|
| FST610 | 2 sided tape, 6" wide, 10' roll  | 822046 | 3 lbs.  | \$31.49  |
| FST625 | 2 sided tape, 6" wide, 25' roll  | 753891 | 8 lbs.  | \$76.99  |
| FST650 | 2 sided tape, 6" wide, 50' roll  | 394499 | 15 lbs. | \$134.99 |
| LCP    | Scrubber pads (5 pads)           | 37131  | 2 lbs.  | \$11.89  |
| FWB    | Water block sealant, 10 oz. tube | 58939  | 1 lb.   | \$14.89  |
| FSRP   | Seam roller, plastic handle      | 35992  | 2 lbs.  | \$9.99   |
| FSR    | Seam roller, wood handle         | 636418 | 2 lbs.  | \$60.69  |
| FPB    | Pipe boot                        | 244274 | 2 lbs.  | \$73.79  |
| FLS    | Lap sealant, 11 oz. tube         | 111152 | 1 lb.   | \$18.59  |
| FTB    | 10' termination bar              | 712773 | 2 lbs.  | \$21.29  |
| FTBA   | Concrete anchors, 1¼"            | 3891   | —       | \$1.49   |
|        |                                  |        |         |          |

SINCE 1970 Starburst Mini Pond Fountain



## with Super Bright LED Light Set

## **Easy installation!**

Simply set the float on top of the motor, hand-tighten the 3 thumb bolts and you're ready to go!



Powered by an energy-efficient asynchronous mag drive pump

EasyPro

- Six super bright, cool white LED lights embedded in float
- Spray pattern: 2.5' tall x 6' diameter
- Float diameter: 15"
- Minimum required pond depth: 18"
- Wattage: Fountain 110 watts, Lights 5 watts

2.5' tall x 6' diameter

Starburst Mini Fountain

Description

Part #

**MWF36** 

- 30' Cord
- One year limited warranty





13 lbs.

4396157

\$495.19

# **BEAUTIFUL BY DAY EVEN BETTER AT NIGHT**



EASYPRO.COM

(1 61)

# Pond Aerators & De-icers





## Ornamental Pond Aerators & De-icers

EasyPro

Supplying adequate oxygen levels and circulation during hot summer months or de-icing during freezing months is critical for pond and fish care. CAS Pond Aeration Kits provide quiet and energy-efficient aeration for aquariums, water gardens and koi ponds, making them the perfect choice!



#### CAS1

- Continuous duty compressor with 6' power cord
- Includes 25' of vinyl tubing, air diffuser and check valve
- 2.7 watt compressor will operate up to 4' deep



#### CAS2

- Continuous duty compressor with adjustable air flow, 6' power cord and dual air outlets
- Includes two 25' rolls of vinyl tubing, two air diffusers and two check valves
- 4 watt compressor will operate up to 4' deep



- Continuous duty compressor with adjustable air flow, 6' power cord and four air outlets
- Includes four 25' rolls of vinyl tubing, four air diffusers and four check valves
- 8.2 watt compressor will operate up to 4' deep

| 0        | Part # | Description                   | Approximate<br>Pond Size* | Limited<br>Warranty | Stocking<br>Code | Ship<br>Weight | List Price |
|----------|--------|-------------------------------|---------------------------|---------------------|------------------|----------------|------------|
|          | CAS1   | Aeration kit, single diffuser | Up to 1000 gallons        | 2 years             | 641544           | 3 lbs.         | \$55.39 🛡  |
| <b>P</b> | CAS2   | Aeration kit, dual diffusers  | Up to 2000 gallons        | 2 years             | 356248           | 4 lbs.         | \$74.99 🛡  |
| P        | CAS4   | Aeration kit, quad diffusers  | Up to 3500 gallons        | 2 years             | 989992           | 7 lbs.         | \$119.99 🛡 |

Fish load, filtration capacity and other factors affect actual maximum pond size

Compressors require proper enclosure if used outdoors, see page 67

#### **Individual Compressors**

| Part # | Fits Kit        | cfm            | Air Outlets | Watts | Max. Depth | Power Cord | Stocking Code | Ship Weight | List Price |
|--------|-----------------|----------------|-------------|-------|------------|------------|---------------|-------------|------------|
| СМСЗ   | CAS1            | .14            | 1           | 2.7   | 4'         | 6'         | 629247        | 2 lbs.      | \$38.99 🛡  |
| CMC5   | CAS2            | .30            | 2           | 4     | 4'         | 6'         | 243498        | 3 lbs.      | \$57.99 🛡  |
| CMC8   | CAS4            | .60            | 4           | 8.2   | 4'         | 6'         | 767491        | 4 lbs.      | \$89.99 🛡  |
| CASR   | Replacement tul | bing- 25' roll | -           | -     | -          | -          | 49745         | 1 lb.       | \$12.99    |
| CRAS1  | Replacement air | rstone -       | -           | -     | -          | -          | 46745         | 1 lb.       | \$8.99     |
| CASC   | Replacement ch  | neck valve     | -           | -     | -          | -          | 43745         | 1 lb.       | \$4.99     |



#### **Replacement Diaphragm Kits**

| Part # | Fits Kit | Fits Compressor | Air Outlets | Stocking Code | Ship Weight | List Price |
|--------|----------|-----------------|-------------|---------------|-------------|------------|
| CMC3RK | CAS1     | CMC3            | 1           | 611242        | 1 lb.       | \$14.99    |
| CMC5RK | CAS2     | CMC5            | 2           | 217998        | 1 lb.       | \$23.99    |
| CMC8RK | CAS4     | CMC8            | 4           | 729991        | 2 lbs.      | \$39.99    |

# **Linear Aeration Kits**

STRATUS

Set Nes

# **Need some Koi Loving Care?**

- Ensure adequate oxygen and circulation during hot summer months
- De-icing capability during freezing months
  - Kits available for water gardens and koi ponds up to 30,000 gallons
  - Quiet and energy efficient with cUL and UL listing for outdoor use
    - All kits include compressor with 6' power cord, rubber membrane diffuser(s), connectors and <sup>3</sup>/<sub>8</sub>" Quick Sink tubing

#### Choose the right kit for the job

| Kit Part #                            | LA1             | LA2              | LA3              | LA4              |
|---------------------------------------|-----------------|------------------|------------------|------------------|
| Pond Size (Gallons)                   | 1,000-<br>7,500 | 2,000-<br>15,000 | 3,000-<br>22,500 | 4,000-<br>30,000 |
| Number of 8" diffusers (RAD8)         | One             | Two              | Three            | Four             |
| Length of tubing included             | 25'             | 50'              | 75'              | 100'             |
| Air Flow (cfm)                        | 1.3*            | 2.1              | 3.1              | 3.7              |
| Max. depth recommended                | 6'              | 6'               | 7'               | 8'               |
| Watts                                 | 23              | 36               | 60               | 70               |
| Estimated monthly cost of operation** | \$1.51          | \$2.37           | \$3.94           | \$4.60           |

\*25% more air than previous model \*\*Based on 24/7 operation at \$.09 per kWh. Actual cost will vary with operating conditions. Fish load, filtration capacity and other factors affect actual maximum pond size.

| Part # | Compressor<br>Part Number | Air Diffusers<br>Output | Aerates<br>Ponds   | Stocking<br>Code | Ship<br>Weight | List<br>Price | F  |
|--------|---------------------------|-------------------------|--------------------|------------------|----------------|---------------|----|
| LA1    | KLC25                     | 1                       | 1000-7500 gallons  | 3206998          | 15 lbs.        | \$275.99 🛡    |    |
| LA2    | KLC40                     | 2                       | 2000-15000 gallons | 3299998          | 29 lbs.        | \$399.99 🛡    |    |
| LA3    | KLC60                     | 3                       | 3000-22500 gallons | 8363745          | 37 lbs.        | \$484.99 🖤    |    |
| LA4    | KLC80                     | 4                       | 4000-30000 gallons | 8449995          | 45 lbs.        | \$599.99 🛡    |    |
| -      |                           |                         |                    |                  |                |               | PR |

See page 64 for more information on compressors

## **Deluxe Linear Aeration Kits**

- Extra Quiet you can barely hear them from only 5' away
- Energy Efficient operates for only pennies per day
- Very Reliable motors can often run constant for 5 8 years

cfm Air

Output

1.0

1.6

2.8

#### LA5W

Includes ML28 compressor, 15' of QuickSink weighted tubing and RAD6 air diffuser

EasyPro<sup>®</sup>

lear Warrant

INCE1970

#### **LA10W**

Part #

LA5W

LA10W

LA15W

Includes ML45 compressor, 15' of QuickSink weighted tubing and RAD12 air diffuser

Compressor

Part Number

ML28

ML45

**ML80** 



## 3 Year Warranty

- Oil-less Design provides clean, dry air with minimal maintenance
- UL Listed for outdoor use
- · Each kit includes compressor, 15' of weighted airline and air diffuser

2396486



3 years

#### See page 65 for more information on compressors



80 watts

20,000 gallons



\$526.69

24 lbs.

# **Compressors & Repair Kits**







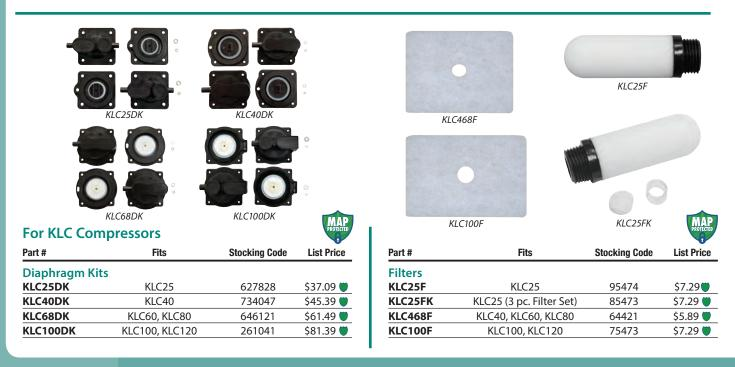
#### These compressors combine outstanding performance with great value!

- Ultra quiet operation with very low energy usage
- Long life, even in continuous applications with minimal maintenance
- cUL and UL listed for outdoor use
- · Operation at deeper than recommended depths will require more frequent replacement of diaphragms
- Replacement parts below

| <b>3 Year</b> | Warranty |
|---------------|----------|
|---------------|----------|

|        |       | Compressor Outlet |      |       | cfm /   | Air Flow   | @ Water | Depth of | f:  |     | Stocking | Ship    |            |        |
|--------|-------|-------------------|------|-------|---------|------------|---------|----------|-----|-----|----------|---------|------------|--------|
| Part # | Watts | Size (Nominal)    | 0'   | 2'    | 4'      | 6'         | 8'      | 10'      | 12' | 14' | Code     | Weight  | List Price | _ 0    |
| KLC25  | 23    | <sup>5</sup> /8"  | 1.3  | 1     | 0.8     | 0.6        | 0.4     | 0.1      | _   | _   | 6174077  | 7 lbs.  | \$232.09 🛡 | RETAIL |
| KLC40  | 36    | <sup>5</sup> /8"  | 2.1  | 1.9   | 1.6     | 1.3        | 0.9     | 0.6      | 0.2 | _   | 3216975  | 13 lbs. | \$289.29 🛡 | READY  |
| KLC60  | 60    | <sup>5</sup> /8"  | 3.1  | 2.8   | 2.4     | 2.0        | 1.6     | 1.2      | 0.7 | 0.3 | 1256193  | 15 lbs. | \$341.59 🛡 |        |
| KLC80  | 70    | <sup>5</sup> /8"  | 3.7  | 3.4   | 3.1     | 2.8        | 2.4     | 2.0      | 1.5 | 0.9 | 9314998  | 15 lbs. | \$419.99 🛡 | MAP    |
| KLC100 | 112   | <sup>5</sup> /8"  | 4.2  | 4.1   | 4.0     | 3.6        | 3.1     | 2.5      | 2.0 | 1.2 | 7430276  | 21 lbs. | \$573.69 🛡 |        |
| KLC120 | 130   | 1"                | 4.9  | 4.8   | 4.6     | 4.3        | 4.0     | 3.5      | 3.0 | 2.9 | 1489742  | 21 lbs. | \$652.99 🛡 |        |
|        |       |                   | Roco | mmond | ed oner | ation in c | hadod a | roa      |     |     |          |         |            |        |

Recommended operation in shaded area



64 1



## **Linear Piston Compressors**

1970

#### Quiet, energy efficient, weather resistant and durable

- These compressors utilize a small piston instead of a diaphragm to pump air
- It is not at all uncommon for these motors to operate continuously for seven to nine years
- 3 year warranty when purchased through EasyPro<sup>®</sup>
- · UL listed for outdoor use

**EasyPro** 

- 5' power cord with 115 volt plug included
- A rubber elbow is included • for outlet connection
- Repair kits available

| Part # | Watts | Compressor<br>Outlet Size | 0'     | cfm /<br>2' | Air Flow @<br>4' | Water Depth<br>6' | n of:<br>8' | Max.<br>Depth | Max.<br>psi | Stocking<br>Code | Ship<br>Weight | List<br>Price |
|--------|-------|---------------------------|--------|-------------|------------------|-------------------|-------------|---------------|-------------|------------------|----------------|---------------|
| ML28   | 26    | <sup>5</sup> /8"          | 1.3    | 1.2         | 0.8              | 0.5               | -           | 6'            | 2.6         | 6224543          | 8 lbs.         | \$299.39      |
| ML45   | 45    | <sup>3</sup> /4"          | 1.8    | 1.7         | 1.5              | 1.1               | -           | 6'            | 2.6         | 6264447          | 8 lbs.         | \$352.59      |
| ML60   | 60    | <sup>3</sup> /4"          | 2.5    | 2.5         | 2.3              | 1.4               | 0.5         | 8'            | 3.5         | 6338691          | 13 lbs.        | \$451.59      |
| ML80   | 86    | 3/4"                      | 3.0    | 2.9         | 2.8              | 2.1               | 1.2         | 8'            | 3.5         | 2356998          | 14 lbs.        | \$475.99      |
| ML100  | 95    | 1"                        | 4.6    | 4.5         | 4.2              | 3.7               | 1.8         | 9'            | 4.0         | 9535125          | 22 lbs.        | \$713.49      |
| ML120  | 118   | 1"                        | 5.2    | 5.1         | 4.8              | 4.5               | 2.6         | 9'            | 4.0         | 4560696          | 22 lbs.        | \$747.59      |
| ML200  | 215   | 1"                        | 9.9    | 9.1         | 8.4              | 7.3               | 6.0         | 10'           | 4.4         | 7891827          | 28 lbs.        | \$1189.09     |
|        |       |                           | Recomm | ended oper  | ation in sha     | ided area         |             |               |             |                  |                |               |

| ML Compre<br>Part # | ssor Repair Kits<br>Stocking Code | List Price |
|---------------------|-----------------------------------|------------|
| ML28RK              | 153924                            | \$71.89    |
| ML45RK              | 365029                            | \$86.69    |
| ML60RK              | 7108442                           | \$144.59   |



#### **ML Compressor Repair Kits**

| Part #   | Stocking Code | List Price |
|----------|---------------|------------|
| ML80RK   | 9118943       | \$158.59   |
| ML120RK* | 4183596       | \$244.79   |
| ML200RK  | 1363979       | \$485.29   |

3 Year Warranty/

EasyPro® Exclusive/

\*ML120RK works for ML100 & ML120 compressors

## **Linear Compressor Repair Kits**



#### For EPW Compressors (sold in 2017 & prior)

| Part #  | Stocking Code | List Price |
|---------|---------------|------------|
| EPW2RKN | 818122        | \$24.99    |
| EPW4RK  | 220293        | \$27.99    |
| EPW6RK  | 523057        | \$31.79    |
| EPW10RK | 425019        | \$34.49    |
|         |               |            |



#### For MC Compressors (sold in 2018 & prior)

| Part #  | Stocking Code | List Price |
|---------|---------------|------------|
| MC6RK   | 710499        | \$13.99    |
| MC8RK   | 711028        | \$14.69    |
| MC10RK* | 712743        | \$16.99    |

\*Two required for complete rebuild



# Diffusers, Air Stones & Manifolds SINCE 1970



diffuser options available in our Lake & Pond Catalog

| Rubbel Melliblalle All Dillusers | Rubber | Membrane | Air | Diffusers |
|----------------------------------|--------|----------|-----|-----------|
|----------------------------------|--------|----------|-----|-----------|

- Incredibly strong and are ideal for pond aeration, circulation and destratifying • applications
- Unlike air stones these diffusers are easy to clean
- Barbed inlets have multiple size barbs, cut to fit .
- Twelve per case (12" has six per case) .

| Part #  | Length | Inlet Air<br>Fitting | Recommend<br>Airflow (cfm) | Maximum<br>Airflow (cfm) | Case<br>Quantity | Stocking<br>Code | Ship<br>Weight | List<br>Price |
|---------|--------|----------------------|----------------------------|--------------------------|------------------|------------------|----------------|---------------|
| RAD4    | 4"     | 1/4" - 3/8"          | .2                         | 1.1                      | 12               | 610347           | 1 lb.          | \$13.79 🛡     |
| RAD6    | 6"     | 1/4" - 3/8"          | .4                         | 1.7                      | 12               | 513794           | 1 lb.          | \$18.39 🖤     |
| RAD650  | 6"     | 1⁄2" mpt             | .4                         | 1.7                      | 12               | 813793           | 1 lb.          | \$18.39 🖤     |
| RAD650W | 6"     | 1/2" mpt weighted    | .4                         | 1.7                      | 12               | 317392           | 2 lbs.         | \$23.19 🛡     |
| RAD8    | 8"     | 3⁄8" - 1⁄2"          | .7                         | 2.5                      | 12               | 617025           | 1 lb.          | \$22.69 🛡     |
| RAD850  | 8"     | 1⁄2" mpt             | .7                         | 2.5                      | 12               | 717024           | 1 lb.          | \$22.69 🛡     |
| RAD12   | 12"    | 3⁄8" - 1⁄2"          | .9                         | 3.5                      | 6                | 426846           | 2 lbs.         | \$35.79 🖱     |
| RAD1250 | 12"    | 1⁄2" mpt             | .9                         | 3.5                      | 6                | 626848           | 2 lbs.         | \$35.79 🖤     |

## **Pro-Glass Alumina Air Stones**

- Three times stronger than white silica air stones! • Creates finer bubbles for increased aeration efficiency with no increase in pressure
- Inlet fittings are set into the body of the diffuser, making them much less likely to break or twist loose
- Higher density means self weighting •
- Cleanable with muriatic acid or chlorine .
- More resistant to ozone .

| Part # | Dimensions      | Fitting Size | <b>Recommended Airflow (cfm)</b> | Stocking Code | Ship Weight | List Price | $\frown$  |
|--------|-----------------|--------------|----------------------------------|---------------|-------------|------------|-----------|
| AS15   | 1½" x 1½" x 1½" | ³⁄16" barb   | .20                              | 48696         | 1 lb.       | \$11.99 🖤  |           |
| AS325  | 1½" x 1½" x 3"  | 1⁄4" barb    | .30                              | 711961        | 1 lb.       | \$16.49 🛡  | THE USA   |
| AS337  | 1½" x 1½" x 3"  | ³⁄8" barb    | .30                              | 913047        | 2 lbs.      | \$17.99 🛡  |           |
| AS637  | 1½" x 1½" x 6"  | ³⁄8" barb    | .5                               | 814134        | 2 lbs.      | \$19.49 🖤  | PROTECTED |
| AS650  | 1½" x 1½" x 6"  | ½" npt       | .5                               | 714136        | 2 lbs.      | \$19.49 🛡  |           |
| AS937  | 1½" x 1½" x 9"  | 3⁄8" barb    | .75                              | 424645        | 2 lbs.      | \$33.99 🛡  | -         |
| AS950  | 1½" x 1½" x 9"  | 1⁄2" npt     | .75                              | 624647        | 2 lbs.      | \$33.99 🛡  | -         |
| AS1237 | 1½" x 1½" x 12" | ³⁄8" barb    | 1.0                              | 326099        | 3 lbs.      | \$35.99 🛡  | -         |
| AS1250 | 1½" x 1½" x 12" | ½" npt       | 1.0                              | 526092        | 3 lbs.      | \$35.99 🖤  | -         |

## **Air Diffuser Manifolds**

#### Self-weighted for easy installation

- Includes underlay and check valve to prevent water from filling air line when not in use
- Comes with 6" long rubber membrane air diffusers









| Part # | Number of<br>Diffusers | Recommended<br>Airflow (cfm) | Tubing<br>Connection                                  | Size of<br>Underlay | Stocking<br>Code | Ship<br>Weight | List<br>Price | ASSEM<br>W THE |
|--------|------------------------|------------------------------|---|---------------------|------------------|----------------|---------------|----------------|
| DM2    | 2                      | .8 - 3.4                     | <sup>3</sup> /8", <sup>1</sup> /2" & <sup>5</sup> /8" | 11¼" x 20"          | 371246           | 9 lbs.         | \$94.99 🛡     |                |
| DM4    | 4                      | 1.6 - 6.8                    | <sup>3</sup> ⁄8", <sup>1</sup> ⁄2" & <sup>5</sup> ⁄8" | 22½" x 22½"         | 7110998          | 11 lbs.        | \$147.99 🛡    | M              |
| DM6    | 6                      | 2.4 - 10.2                   | <sup>3</sup> ⁄8", <sup>1</sup> ⁄2" & <sup>5</sup> ⁄8" | 22½" x 22½"         | 8142494          | 14 lbs.        | \$189.99 🛡    |                |

## The Best Choice for aquaculture applications!



## Aeration Supplies

## "Quick Sink" Weighted PVC Airline

#### Thick-wall PVC hose is guaranteed not to crack or split! Easy installation even in cold weather!

#### 5 Year Warranty

| Part # | Length          | Stocking Code | Ship Weight  | List Price    | Part #   | Length          | Stocking Code | Ship Weight  | List Price    |
|--------|-----------------|---------------|--------------|---------------|--|-----------------|---------------|--------------|---------------|
|        |                 |               |              | 5∕8" Quio     | k Sink Airline (   | 1.12" O.D.)     |               |              |               |
| L3PVC  | Cut any length  | 31094         | 20 lbs./100' | \$1.45/foot 🛡 | L6PVC  | Cut any length  | 31951         | 53 lbs./100' | \$2.60/foot 🛡 |
| L3PVC5 | 50' roll-boxed  | 347247        | 10 lbs.      | \$62.99 🛡     | L6PVC1   | 100' roll-boxed | 5155994       | 53 lbs.      | \$207.99 🖤    |
| L3PVC1 | 100' roll-boxed | 789993        | 20 lbs.      | \$119.99 🛡    | <sup>3</sup> / <sub>4</sub> " diameter and 500' rolls available in our Lake & Pond catalog |                 |               |              |               |
|        |                 | (411 0 0 )    |              |               |  |                 |               |              |               |

#### 1/2" Quick Sink Airline (1" O.D.)

EasyPro<sup>®</sup>

| L5PVC  | Cut any length  | 31654   | 44 lbs./100' | \$2.20/foot 🛡 |
|--------|-----------------|---------|--------------|---------------|
| L5PVC1 | 100' roll-boxed | 4138740 | 44 lbs.      | \$184.99 🛡    |

## **Splitters**

Ideal for operating multiple lines off one pump

#### SS4 Splitter

- Connect end to end to make 8, 12, 16, etc. manifolds
- Handles up to 1200 gph flow
- Can be used with water or air pumps



| Part # | Size                  | Stocking<br>Code | Ship<br>Weight | List<br>Price |
|--------|-----------------------|------------------|----------------|---------------|
| SS4    | 3/4" with 1/2" valves | 137497           | 1 lb.          | \$49.99       |

#### Specialty fittings for SS4 outlet to tubing:

| specially fittings for 554 outlet to tubing.  |       |       |        |  |  |  |  |  |
|---|-------|-------|--------|--|--|--|--|--|
| <b>SS41238</b> <sup>1</sup> / <sub>2</sub> " fpt x <sup>3</sup> / <sub>8</sub> " barb | 71602 | 1 lb. | \$2.29 |  |  |  |  |  |
| <b>SS41212</b> <sup>1</sup> / <sub>2</sub> " fpt x <sup>1</sup> / <sub>2</sub> " barb | 31678 | 1 lb. | \$2.39 |  |  |  |  |  |
| <b>SS41234</b> ½" fpt x ¾" barb   | 42937 | 1 lb. | \$4.19 |  |  |  |  |  |
|   |       |       |        |  |  |  |  |  |

#### ATALOG 2022 Ma av

Many additional diffusers and tubing options available in our Lake & Pond Catalog

## **Stainless Steel Hose Clamps**

Quantity discounts available - call for details!

| Size        | Stocking<br>Code           | List<br>Price  |   |
|-------------|----------------------------|--|---|
| 1⁄4" - 5⁄8" | 01128                      | \$1.49   |   |
| 3⁄8" - 7⁄8" | 21123                      | \$1.49   |   |
| 7⁄16" - 1"  | 41347                      | \$1.79   |   |
|             | 1⁄4" - 5⁄8"<br>3⁄8" - 7⁄8" | Size         Code           1/4" - 5%"         01128           3%" - 7%"         21123 | Size         Code         Price           ½" - 5%"         01128         \$1.49           ¾" - 7%"         21123         \$1.49 |



## **Two Way Splitter**

- Divide air from a single incoming line into two outgoing lines
- Brass valves control air flow between each line
- Additional splitters on page 19



| Part # | Size        | Stocking Code | Ship Weight | List Price |
|--------|-------------|---------------|-------------|------------|
| 2WAY2  | 1⁄2" x 1⁄2" | 937490        | 3 lbs.      | \$49.99 🛡  |

## Mock Rock<sup>™</sup> Landscape Boulders

These Mock Rock™ Boulders are ideal for concealing air pumps, water pumps, pond filters, UVs, lighting transformers and other equipment.

- Commercial grade construction stands up to the elements, will not fade or crack, recycled material
- All rocks come standard with one vent, additional vents can be ordered if needed

#### Three Sizes

- DMBR ...... Measures 19" long x 14" wide x 12" high, includes one 3" vent
- DLB1 ...... Measures 30" long x 23" wide x 18" high, includes one 3" vent
- $\textbf{DLB2}^{t}.....$  Measures 56" long x 42" wide x 30" high, includes one 4" vent  $^{\dagger}ships$  motor freight

| S<br>or | DLB2R | DLB35<br>DLB45 |
|---------|-------|----------------|
|         | DMBR  | DLB1F          |

| Part #             | Color | Recommended For                            | <b>Case Quantity</b> | Stocking Code | Ship Weight | List Price |
|--------------------|-------|--|----------------------|---------------|-------------|------------|
| DMBR*              | Brown | Linear compressors, CMC3-ML80              | 10                   | 876642        | 4 lbs.      | \$102.19   |
| DLB1F*             | Gray  | Compressors up to PA66, small pond filters | 6                    | 3115042       | 6 lbs.      | \$153.39   |
| DLB1R*             | Brown | Compressors up to PA66, small pond filters | 6                    | 6115044       | 6 lbs.      | \$153.39   |
| DLB2F <sup>†</sup> | Gray  | PA75+ or multiple compressors              | 4                    | 1322278       | 28 lbs.     | \$429.69   |
| DLB2R <sup>†</sup> | Brown | PA75+ or multiple compressors              | 4                    | 9322276       | 28 lbs.     | \$429.69   |
| DLB3S              | _     | Additional 3" louvered vent installed      | -                    | 313346        | 1 lb.       | \$17.79    |
| DLB4S              | _     | Additional 4" screened vent installed      | -                    | 222275        | 1 lb.       | \$29.69    |



# Pond <u>Tents & Netting</u>



# **Often imitated, NEVER duplicated!**

Don't be fooled by copycats, EasyPro's Deluxe Pond Cover Tents are the solution to your **COMPLETE** pond protection!

## **Pond Tents**

- Larger Sizes Available: 8' x 10', 10' x 14' and 13' x 17'
- **Durability:** Full 12' wide band around the bottom with the tie down loops for extra strength and durability
- Easy Pond Access: The built-in zipper allows for easy access to feed your fish
- Easy-to-Assemble: Simple two person assembly can be completed and installed over pond in just a few minutes

EasyPro<sup>®</sup>

Competitor

#### TENT STAKES

**EasyPro**<sup>®</sup> provides 12 durable, heavy anchor stakes for securing tent to the ground.

**Competitor** provides 8 thin metal stakes that can bend and not remain secure in the ground.

#### NYLON MESH

**EasyPro's** nylon mesh is UV coated and is secured to frame with full length sleeves, making it last longer and more durable. It's 3/8" mesh is designed to keep out more debris.

**Competitor's** nylon mesh is **NOT** UV coated leading to premature failure.



Homeowner Virginia Sharitz (& Rugby the Weimeraner, GA)

#### The reviews are in. EasyPro<sup>®</sup> is the customer's favorite!

#### EasyPro<sup>®</sup> Pond Tent Customer Review

"Great investment. We have now gone through three months of leaves falling over this pond net and it works like a charm. This is our third try at a pond net and we are so happy we finally found the EasyPro after dealing with the others that were less well made. It is perfect, sturdy, easy to put together with two peoples and we have absolutely no leaves in the pond." (12/1/2020) **Competitor's Pond Tent Customer Review** 

"The assembly was a pain with the poles popping apart and flopping all over. ...after a couple rainy and windy days it collapsed on one side and would (not) stay upright anymore, a couple days later the rest collapsed dropping the net into the water. ...nothing holds the poles in orientation... The stakes hold the corners, but the poles just swivel to be parallel to the ground without moving the stakes." (11/1/2021)





#### **TENT POLES**

75996

**EasyPro's** aluminum/fiberglass poles are larger in diameter (11.2mm), stronger and sturdier.

**Competitor's** 9mm fiberglass only poles are thinner, weaker and have no "inner thread" making assembly difficult.

1 lb.



\$7.99 🛡

| Part #   | Description   | Stocking Code | Ship Weight | List Price |
|----------|---|---------------|-------------|------------|
| PCT810   | Pond Cover Tent, 8' x 10' with 12 anchors             | 2112498       | 10 lbs.     | \$149.99 🖤 |
| PCT1014  | Pond Cover Tent, 10' x 14' with 12 anchors            | 5149991       | 13 lbs.     | \$199.99 🛡 |
| PCT1317  | Pond Cover Tent, 13' x 17' with 12 anchors            | 6217497       | 18 lbs.     | \$289.99 🛡 |
| Replacer | nent Parts  |               |             |            |
| PCT810P  | Collapsible pole (1) for PCT810, 8' x '10' pond tent  | 924373        | 3 lbs.      | \$32.49 🛡  |
| PCT1014P | Collapsible pole (1) for PCT1014, 10' x 14' pond tent | 132994        | 3 lbs.      | \$43.99 🖤  |
| PCT1317P | Collapsible pole (1) for PCT1317, 13' x 17' pond tent | 250999        | 4 lbs.      | \$67.99 🖤  |

Replacement stakes, pack of 4



PCTS



# Pond Netting

## **Premium Pond Netting**

#### Strong black netting will last for years!

- Currently most other manufacturers offer a small variety of prepackaged netting that does not fit the needs of many pond or stream applications. EasyPro® Premium Pond Cover Netting is available in 10', 20' and 30' wide rolls each 100' long
- You simply pull out the length needed, cut it and BINGO -. you have a cover net exactly the length you need!
- Selling EasyPro® netting allows you to cut your inventory down ٠ to only three SKUs and greatly increases your selling choices
- By stocking pond cover netting like you would stock liner, • inventory is minimized but size choices are increased
- · A variety of prepackaged sizes are also available
- Custom cut pieces are available, allowing you to buy just what • you need, please specify length when ordering, 10', 20' or 30' wide





Precut Sizes





#### **Precut Netting**

| Part #  | Description                          | Case Quantity | Stocking Code | Ship Weight | List Price | . 0         |
|---------|--------------------------------------|---------------|---------------|-------------|------------|-------------|
| NP1515* | Premium - ¾", 15' x 15', w/8 stakes  | 12            | 218744        | 2 lbs.      | \$24.99 🛡  |             |
| NP2020* | Premium - ¾", 20' x 20', w/8 stakes  | 12            | 637498        | 3 lbs.      | \$49.99 🖱  | (RETAIL)    |
| NP2030* | Premium - ¾", 20' x 30', w/10 stakes | 8             | 949496        | 5 lbs.      | \$65.99 🛡  | *           |
| NP3030* | Premium - ¾", 30' x 30', w/12 stakes | 8             | 364492        | 7 lbs.      | \$85.99 🛡  | DIMENSIONAL |
| NRS12   | 12 pack netting stakes               | _             | 19679         | 1 lb.       | \$12.89 🛡  | RATES APPLY |

Pond cover netting in bulk. Available in 10', 20' and 30' widths — cut to length for a perfect fit. Bulk rolls come packaged in a box for easy display on store shelves, simply pull out desired length and cut!

#### **Bulk Netting**

| NR101*  | Premium - ¾", boxed 10' x 100'                  | — | 380991  | 6 lbs.  | \$107.99 🛡       |
|---------|---|---|---------|---------|------------------|
| NR201*  | Premium - ¾", boxed 20' x 100'                  | — | 6164994 | 10 lbs. | \$219.99 🛡       |
| NR301*  | Premium - ¾", boxed 30' x 100'                  | — | 8239993 | 14 lbs. | \$319.99 🖤       |
| NR101F* | Premium - ¾" fine mesh 10' x 100'               | — | 7164993 | 10 lbs. | \$219.99 🖤       |
| NR201F* | Premium - ¾" fine mesh 20' x 100'               | — | 4311998 | 13 lbs. | \$415.99 🛡       |
| CNR34   | Premium - ¾" cut to length 10', 20' or 30' wide | — | 5123    | —       | \$0.22/sq. ft. 🛡 |
| CNR38   | Premium - ¾" cut to length 10' or 20' wide      | _ | 8157    | —       | \$0.27/sq. ft 🛡  |



# Vacuums & De-icers





GSH8 Gravel head attachment for all models above -

Inquire for pallet pricing specials!

## Thermo-Pond Heater/De-icers

Pond de-icers are used to keep a small hole open in the ice during freezing conditions. This small hole allows potentially harmful gas to escape from the pond water. The gas is caused by decomposing leaves, dead algae, fish waste, etc. and will become lethal if levels become too high. Maintaining a small opening vents the gas.

TP100 - Energy efficient de-icer uses only 100 watts of power

- Tested in Northern Wisconsin ponds down to -39°F
- · Completely enclosed in plastic no danger of heating element damaging liner
- This de-icer costs a little more than other de-icers, but the electrical savings will pay for itself in the first month
- One year warranty

TPH250, TPH750, TPH1500 - Perfect climate deluxe pond de-icers

- · Can be used as a surface de-icer or converts in seconds to a bottom heater
- Two year warranty
- Thermostatically controlled operates only when needed, saving electricity

| Part #  | Description | Power Cord | Case Qty | Stocking Code | Ship Weight | List Price |
|---------|-------------|------------|----------|---------------|-------------|------------|
| TP100   | 100 watt    | 12'        | 6        | 654291        | 3 lbs.      | \$72.39    |
| TPH250  | 250 watt    | 12'        | 6        | 249724        | 3 lbs.      | \$66.29    |
| TPH750  | 750 watt    | 12'        | 6        | 454896        | 3 lbs.      | \$73.19    |
| TPH1500 | 1500 watt   | 12'        | 6        | 859621        | 4 lbs.      | \$79.49    |



\$69.99

TP100

4 lbs.

850740









# Fish Food

## **Platinum Koi & Goldfish Food**

EasyPro<sup>®</sup> has combined the latest in ingredients and technology to give you a superior fish diet. Developed through decades of research, these diets are fed by leading breeders and producers with consistently great results! All EasyPro<sup>®</sup> koi foods share these major benefits:

- · Contains stabilized vitamin C and brewers yeast to promote fish development
- Formulated for easy digestibility minimizing waste from fish
- · Contains all natural nutritional supplement designed to improve disease resistance
- Nitrogen preserved to increase freshness and shelf life up to two years! •

#### When to feed your fish...

Fish should be fed one to three times a day and only as much as they can consume in five minutes.

#### Water temperature...

Use Max Color or Max Growth and Color when water temperatures are over 50°F (10°C). When water temperatures drop below 50°F use Cold Water Food, stop feeding all together when water temperatures fall below 39°F (4°C). Resume feeding when water temperatures rise again to 39°F and above.

#### **Max Color Food**

- A high quality feed designed to provide a staple diet and enhance vibrant colors in fish
- Fortified with spirulina and other . marine ingredients to enhance the natural coloration of koi and goldfish
- 5.0 mm (3/16") floating pellet
- Ideal for larger fish •



#### Case Stocking Part # Description Qtv. Code 20 oz. PC1 12 512745 PC5 5 lbs. 4 428492 9119998 35 lbs. \$159.99 PC33 33 lbs. 2

#### **Cold Water Food** (Wheat Germ)

- Wheat based diet ideal for feeding during colder periods of the year
- Low protein, low fat diet that is easily digested by fish during colder water temperatures

| <ul> <li>5.0 mm (¾s") floating<br/>pellet with two year<br/>shelf life</li> </ul> |                  |              | 28% Protein<br>4% Fat<br>5% Fiber<br>11% Moisture |                  |                        |       |  |
|---|------------------|--------------|---|------------------|------------------------|-------|--|
| Part #  | Description      | Case<br>Qty. | Stocking<br>Code                                  | Ship<br>Weight   | List<br>Price          | READE |  |
| CWF1<br>CWF5  | 20 oz.<br>5 lbs. | 12<br>4      | 110492<br>624747                                  | 2 lbs.<br>6 lbs. | \$13.99 🖤<br>\$32.99 🖤 |       |  |

## **Max Growth** & Color Food

- · A high performance diet designed for growing fish
- Fortified with spirulina and other marine ingredients for maximum color
- Does not cloud water
- 3.0 mm (<sup>1</sup>/<sub>8</sub>") floating pellet
- · Ideal for young fish



| CASE DISCO | PROTECTED   |              |                  |                |               |        |
|------------|-------------|--------------|------------------|----------------|---------------|--------|
| Part #     | Description | Case<br>Qty. | Stocking<br>Code | Ship<br>Weight | List<br>Price | ETAIL  |
| PG1        | 20 oz.      | 12           | 813496           | 2 lbs.         | \$17.99 🛡 🌾   | EADY   |
| PG5        | 5 lbs.      | 4            | 731490           | 6 lbs.         | \$41.99 🛡 🌈   | ADE IN |
| PG33       | 33 lbs.     | 2            | 4131241          | 35 lbs.        | \$174.99 🖤 🤘  |        |

## **Game Fish Food**

- High quality general purpose fish food designed for feeding trout, bluegill, catfish and other game fish in farm ponds and lakes
- Floating pellets available in 3.0 mm (1/8") for younger fish or 5.0 mm (3/16") for larger fish

| Description     | Stocking<br>Code | Ship<br>Weight  | List<br>Price  |  |
|-----------------|------------------|---|--|--|
| 44 lb. bag 1⁄8" | 938507           | 48 lbs.   | \$49.99  |  |
| 44 lb. bag ¾6"  | 538501           | 48 lbs.   | \$49.99  |  |
|                 | 44 lb. bag 1⁄8"  | Description         Code           44 lb. bag ½"         938507 | Description         Code         Weight           44 lb. bag 1/s"         938507         48 lbs. |  |



# Private Label Water Treatments SINCE 1970



Creating enjoyable waters...naturally.

Archway Bio is the division of EasyPro<sup>®</sup> Pond Products that handles all the water treatment production. EasyPro<sup>®</sup> is a full line blending, packaging and labeling company offering a wide selection of treatments under our own brand as well as offering private label and bulk treatment options. Our products are widely used in the pond, lake, septic and waste water fields by customers around the world.

EasyPro<sup>®</sup> offers a wider selection of treatment options under our own brand name as well as bulk products for applicators and those using large quantities of material. In addition, we offer private labeling of water treatments (minimum order quantities apply), concentrates and custom blends for customers wanting unique product offerings. Please call us for more information.

Existing EasyPro<sup>®</sup> branded products

For the re-seller looking

we provide an established

brand with an extensive

for finished products,

line of shelf-ready

products.

**2** Private Label

For distributors, mail order catalog companies, internet marketing companies or any other re-seller that wants completed finished products. You provide your brand and we'll package it with custom labels.

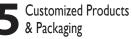


For companies that cannot manufacture. Buy in bulk to repackage and label at your facility.



# Concentrates & Raw Ingredients

For manufacturers that have the ability to blend, package and label products at their own facility



EasyPro

For companies wanting unique product appearance and size. Choice of liquid/powder, tablets/packets and containers



## **Pond Salt**

Salt is essential for fish health. Koi and goldfish need salt to control their electrolyte balance and also to promote their natural slime coating. This slime coating protects them against fungus and disease.

- Use one to two pounds per 100 gallons, three pounds per 100 gallons when treating for disease
- 99% pure made from evaporated seawater, will not harm plants when applied correctly
- Reduces fish stress and improves disease recovery

| Part # | Description | Size        | Case<br>Quantity | Stocking<br>Code | Ship<br>Weight | List<br>Price |
|--------|-------------|-------------|------------------|------------------|----------------|---------------|
| EPS10  | Pond salt   | 10 lb. pail | 6                | 615744           | 12 lbs.        | \$20.99 🛡     |
| EPS20  | Pond salt   | 20 lb. pail | 4                | 326245           | 23 lbs.        | \$34.99 🛡     |
| EPS50  | Pond salt   | 50 lb. pail | 2                | 452497           | 54 lbs.        | \$69.99 🛡     |
| EPS50B | Pond salt   | 50 lb. box  | 2                | 144992           | 52 lbs.        | \$59.99 🛡     |



800-448-38





**Creating A Balanced Eco-System** 

EasyPro's line of water treatments is designed to make the care of your pond easy, effective and enjoyable. By eliminating the guess work and using simple dosages, EasyPro<sup>®</sup> water treatments will keep your pond looking its best and provide a great home for fish and plants. The EasyPro<sup>®</sup> water treatment line is proudly made in the USA and is eco-friendly. Featuring attractive packaging for shelf presence and most have a case quantity discount.

### Seasonal Boost Package

- · Cold weather beneficial bacteria pack reduces buildup of leaves and organic waste in water temperatures as low as 38°F
- · Ideal for Spring start up and winterizing ponds in the Fall, a natural way to keep a pond clean and clear
- · Pint size packages include one pint of Seasonal Boost liquid bacteria and six one ounce water soluble packets (WSP) of sludge removing bacteria
- Quart size packages include one quart of Seasonal Boost liquid bacteria and twelve one ounce WSP of sludge removing bacteria

| - m 🛛  | EasyPro  |
|--|--|
|  |  |
| Stesonal Boot!   | Seasonal Bo<br>Package   |
| Cold examine bornts is<br>poind bacteria<br>Works downg and Pal<br>Monia downg and Pal<br>Monia examine balance<br>Promume break down of<br>Menes and organic dobrie | A segurar way obtained a to<br>some and these to read as<br>Promotion brand deviced<br>manual and topological deviced<br>manual and topological deviced  |
|  | and a start of the |

Great Value

| Part # | Description                 | Case Quantity | Stocking Code | Ship Weight | List Price |
|--------|-----------------------------|---------------|---------------|-------------|------------|
| SBK16  | Seasonal Boost pack - pint  | 6             | 313872        | 2 lbs.      | \$18.49 🛡  |
| SBK32  | Seasonal Boost pack - quart | 6             | 922491        | 4 lbs.      | \$29.99 🛡  |

## **Pond Water Treatment Package**

- · Complete packages of water treatments for season long care. Promotes clear water, lifts debris from streams and pond bottom, conditions tap water and reduces organic buildup.
- . WTK500: Treats 500 gallon pond up to four months and includes: 16 ounces All Season Bacteria (liquid), 2 pounds Rock and Waterfall Cleaner, 16 ounces Water Conditioner, 8 one ounce Sludge Remover Bacteria WSP and application instructions
- WTK1000: Treats 1000 gallon pond up to four months and includes: 32 ounces All Season Bacteria (liquid), 4 pounds Rock and Waterfall Cleaner, 16 ounces Water Conditioner, 16 one ounce Sludge Remover Ba

| Remover Bacteria WSP and application instructions |                                    |               |               |             |            |  |
|---|------------------------------------|---------------|---------------|-------------|------------|--|
| Part #  | Description                        | Case Quantity | Stocking Code | Ship Weight | List Price |  |
| WTK500  | Pond Water Treatment pack          | 4             | 233746        | 6 lbs.      | \$44.99 🛡  |  |
| WTK100  | <b>)</b> Pond Water Treatment pack | 4             | 859997        | 10 lbs.     | \$79.99 🛡  |  |

## All-In-One Pond Package

### Combines the four most popular water treatments needed for a new pond start-up into one easy package

- Includes four 16 ounce bottles (one each) of Water Clarifier, Water Conditioner, All Season Bacteria and Liquid Barley Extract
- Treats up to 8000 gallon pond

| Part # | Description     | <b>Case Quantity</b> | Stocking Code | Ship Weight | List Price |
|--------|-----------------|----------------------|---------------|-------------|------------|
| WTP4   | All-In-One pack | 4                    | 729994        | 5 lbs.      | \$39.99 🖤  |







## **EasyPro Water Treatments**

Summer and Fall

pond maintenance

Description

"Seasonal Boost"

Works in water as low as 38°F

Description

Part #

ASB16

ASB32

ASB128

"All Season" Liquid Pond Bacteria Works in water temperatures down to 45°F, allowing one product to work in Spring,

Removes ammonia, nitrites, nitrates, phosphates and sludge

Maintains a healthy, balanced ecosystem and reduces

All Season Liquid Bacteria - pint

All Season Liquid Bacteria - quart

All Season Liquid Bacteria - gallon

Allows guicker spring startup and longer late season action

Seasonal Boost Bacteria - pint

Seasonal Boost Bacteria - quart

**Cold Weather Bacteria** Great for early spring and late fall treatments



Ship

Weight

2 lbs.

3 lbs.

10 lbs.

Ship

Weight

2 lbs.

3 lbs.

Available in

packets or blocks

Ideal for use

with "All Season"

liquid above!

Case

Quantity

12

12

4

Case

Quantity

12

12

Size

16 fl. oz.

32 fl. oz.

Size

16 fl. oz.

32 fl. oz.

128 fl. oz.

Stocking

Code

79521

313496

239747

Stocking

Code

19525

613493

MAP

List

Price

\$12.69

\$17.99

\$52.99 🛡

MA

List

Price

\$12.69

\$17.99 🛡







Sludge Remover Bacteria — Dry This unique formulation is produced using a "no mess" powder in water soluble packets or blocks, which immediately begin to dissolve upon contact with water

Part #

SWT16

SWT32

Reduces toxic ammonia and nitrite

Reduces problem causing nitrate and phosphate

- Reduces murky water caused by organic wastes
- Reduces organic bottom sludge (muck)
- Reduces odors
- Works in water temperatures down to 45°

#### **One Ounce Water Soluble Packets**

| Part # | Description                       | Size    | Case<br>Quantity | Stocking<br>Code | Ship<br>Weight | List<br>Price |
|--------|-----------------------------------|---------|------------------|------------------|----------------|---------------|
| SRB12  | Sludge Remover Bacteria - packets | 12 ct   | 12               | 613872           | 1 lb.          | \$18.49 🛡     |
| SRB24  | Sludge Remover Bacteria - packets | 24 ct   | 12               | 322491           | 2 lbs.         | \$29.99 🛡     |
| SRB80  | Sludge Remover Bacteria - packets | 5 lbs.  | 4                | 863745           | 7 lbs.         | \$84.99 🛡     |
| SRB160 | Sludge Remover Bacteria - packets | 10 lbs. | 4                | 9116247          | 12 lbs.        | \$154.99 🛡    |

#### **One Ounce Blocks**

| Part # | Description                      | Size    | Case<br>Quantity | Stocking<br>Code | Ship<br>Weight | List<br>Price |
|--------|----------------------------------|---------|------------------|------------------|----------------|---------------|
| SBB12  | Sludge Remover Bacteria - blocks | 12 ct.  | 12               | 914475           | 1 lb.          | \$19.29 🛡     |
| SBB24  | Sludge Remover Bacteria - blocks | 24 ct.  | 12               | 623242           | 2 lbs.         | \$30.99 🛡     |
| SBB80  | Sludge Remover Bacteria - blocks | 5 lbs.  | 4                | 265991           | 7 lbs.         | \$87.99 🛡     |
| SBB160 | Sludge Remover Bacteria - blocks | 10 lbs. | 4                | 8119997          | 12 lbs.        | \$159.99 🛡    |



800-448-3873

1 block per 1000 gallons

×74 t





## EasvPro Water Treatments

### **Barley Straw Liquid Extract**

- All natural liquid formula easier to use than pellets or bales
- Safe for use with aquatic life and pets
- Keeps water clean and clear
- Morles fastar than st

| Works f       | er than straw                        |            |                  | SCOULD PROTECTED |                |               |
|---------------|--------------------------------------|------------|------------------|------------------|----------------|---------------|
| Part #        | Description                          | Size       | Case<br>Quantity | Stocking<br>Code | Ship<br>Weight | List<br>Price |
| BSE16         | Liquid Barley Straw Extract - pint   | 16 fl. oz. | 12               | 311243           | 2 lbs.         | \$14.99 🖱     |
| BSE32         | Liquid Barley Straw Extract - quart  | 32 fl. oz. | 12               | 718741           | 3 lbs.         | \$24.99 🛡     |
| <b>BSE128</b> | Liquid Barley Straw Extract - gallon | 128 fl. oz | . 4              | 641243           | 10 lbs.        | \$54.99 🛡     |





HIM

1 scoop per 300 gallons

100

## **Barley Straw Pellets**

- 100% natural product from concentrated barley straw
- Safe for use with aquatic life and pets •
- · Fast acting steady and extended release
- Ideal for use with EasyPro® All Season Bacteria and Phosphate Binder

| Part # | Description                                     | Case<br>Quantity | Stocking<br>Code | Ship<br>Weight | List<br>Price |
|--------|---|------------------|------------------|----------------|---------------|
| EBP5   | Barley Straw Pellets, 5 lb. pail w/8 oz. scoop  | 4                | 316675           | 7 lbs.         | \$22.99 🛡     |
| EBP10  | Barley Straw Pellets, 10 lb. pail w/8 oz. scoop | 4                | 723195           | 12 lbs.        | \$31.99 🛡     |
| EBP40  | Barley Straw Pellets, 40 lb. bag                | 1                | 457993           | 41 lbs.        | \$79.99 🖱     |

## **Barley Straw Bales**

- Lasts approximately three months
- Install replacement bale three weeks prior to removing old bale for continued coverage
- Safe for use with aquatic life and pets •
- · Packaged by volume, weight may vary slightly

|        | FRIENDLY | 5% | PROTECTED |
|--------|----------|----|-----------|
| ockina | Shi      | in | Liet      |

| Part # | Description                                | Case<br>Quantity | Stocking<br>Code | Ship<br>Weight | List<br>Price |
|--------|--|------------------|------------------|----------------|---------------|
| EBS    | Approximately ½ lb. bale, 500 gallon pond  | 12               | 39742            | 1 lb.          | \$12.99 🛡     |
| EBS1   | Approximately 1 lb. bale, 1000 gallon pond | 12               | 913496           | 2 lbs.         | \$17.99 🖱     |



## **Natural Phosphate Binder**

This natural plant based powder formulation provides a non-chemical alternative to using aluminum sulfate (ALUM) in koi ponds and watergardens

- Binds problem causing phosphate •
- Provides approximately 70 beneficial trace minerals
- Buffers pH
- Provides minor flocculation (settling) of suspended particles
- Also available in 45 lb. bulk pail see our Lake & Pond catalog

| Part #      | Description                                | Case<br>Quantity | Stocking<br>Code | Ship<br>Weight | List<br>Price |
|-------------|--|------------------|------------------|----------------|---------------|
| PF2         | Phosphate Binder 2 lb. Jar w/1 oz. scoop   | 12               | 916497           | 3 lbs.         | \$21.99 🛡     |
| PF7         | Phosphate Binder 7 lb. Pail w/1 oz. scoop  | 4                | 150999           | 9 lbs.         | \$67.99 🛡     |
| <b>PF15</b> | Phosphate Binder 15 lb. Pail w/1 oz. scoop | 4                | 583241           | 17 lbs.        | \$110.99 🛡    |



## EASYPRO.COM

## EasyP<u>ro Water Treatments</u>

Part #

CNP16

CNP32

**CNP128** 





## **Water Conditioner**

- One of the most concentrated water conditioners on the market today
- Removes chlorine and destroys chloramines
- · Detoxifies heavy metals
- · Apply directly to new ponds or immediately after water changes

| Part # | Description                | Size        | Case<br>Quantity | Stocking<br>Code | Ship<br>Weight | List<br>Price |
|--------|----------------------------|-------------|------------------|------------------|----------------|---------------|
| CON16  | Water Conditioner - pint   | 16 fl. oz.  | 12               | 29371            | 2 lbs.         | \$12.49 🛡     |
| CON32  | Water Conditioner - quart  | 32 fl. oz.  | 12               | 614242           | 3 lbs.         | \$18.99 🛡     |
| CON128 | Water Conditioner - gallon | 128 fl. oz. | 4                | 543342           | 10 lbs.        | \$57.79 🛡     |

## **Water Conditioner Plus**

This formulation is one of the most comprehensive water conditioners available. Apply directly to new ponds or immediately after water changes to remove toxins and reduce stress on fish or other aquatic life.

- Removes ammonia, chlorine and destroys chloramines
- Detoxifies nitrite and heavy metals (including copper)
- Adds essential electrolytes, enhances skin slime coat and reduces stress
- To remove Ammonia: 1 fl. oz. per 60 gallons of water

Water Conditioner PLU

Water Conditioner PLU

Description

To remove Chlorine: 1 fl. oz. per 120 gallons of water

To detoxify Chloramine: 1 fl. oz. per 192 gallons of water

Water Conditioner PLUS - gallon

| allons of water<br>2 gallons of water |            |                  |                  | CASE DIS       | COUNT PROTECTED |
|---------------------------------------|------------|------------------|------------------|----------------|-----------------|
|                                       | Size       | Case<br>Quantity | Stocking<br>Code | Ship<br>Weight | List<br>Price   |
| IS - pint                             | 16 fl. oz. | . 12             | 110125           | 2 lbs.         | \$13.49 🛡       |
| IS - quart                            | 32 fl. oz. | . 12             | 215676           | 3 lbs.         | \$20.89 🖤       |

146042

10 lbs.

128 fl. oz. 4

## Rock & Waterfall Cleaner - Dry

- Quickly and effectively clean rocks, waterfalls, water features, fountains, statues, plant pots, etc.
- Powdered formula brings powerful oxygen based cleaning to large ponds or lakes as well as smaller koi ponds, water gardens and aquariums
- Great for use with fish, birds, pets and wildlife
- Lifts debris to pond surface where it can be removed by net or skimmer



\$61.39

(5%) MAP

EasyPro

| Part # | Description                    | Size    | Case<br>Quantity | Stocking<br>Code | Ship<br>Weight | List<br>Price |
|--------|--------------------------------|---------|------------------|------------------|----------------|---------------|
| OXY2   | Rock & Waterfall Cleaner - Dry | 2 lbs.  | 12               | 514499           | 3 lbs.         | \$19.99 🛡     |
| OXY8   | Rock & Waterfall Cleaner - Dry | 8 lbs.  | 4                | 134072           | 9 lbs.         | \$46.99 🛡     |
| OXY25* | Rock & Waterfall Cleaner - Dry | 25 lbs. | 2                | 889893           | 28 lbs.        | \$123.99 🛡    |

\*Must ship as hazardous material with additional charges via UPS or motor freight.

## **Rock & Waterfall Cleaner - Liquid**

- Commercial strength oxy-based cleaning
- Quickly and effectively clean rocks, waterfalls, water features, fountains, statues, etc.
- Lifts debris to pond surface where it can be removed by net or skimmer
- Simply pour into area with most active water movement for best mixing
- · Safe for use with fish, birds, pets and wildlife

| Part #  | Description                       | Size       | Case<br>Quantity | Stocking<br>Code | Ship<br>Weight | List<br>Price |
|---------|-----------------------------------|------------|------------------|------------------|----------------|---------------|
| OXYL32  | Rock & Waterfall Cleaner - Liquid | 32 fl. oz. | 12               | 411592           | 3 lbs.         | \$15.99 🛡     |
| OXYL128 | Rock & Waterfall Cleaner - Liquid | 128 fl. oz | 4                | 924647           | 9 lbs.         | \$33.99 🛡     |

Hopk & Weisern Clininer (Liouid)

800-448-3873

1 lb. per 300-400 sg. ft.

> 1 fl. oz. per 300 gallons





## **EasyPro Water Treatments**

5%

1 fl. oz. per

1000 gallons

### **Water Clarifier**

- This concentrated formula clears murky water fast
- Attracts suspended particles together allowing them to settle out of water column
- Best when used with EasyPro<sup>®</sup> Pond Bacteria

|        |                          |            |                  |                  |                | OISCOULS I    |
|--------|--------------------------|------------|------------------|------------------|----------------|---------------|
| Part # | Description              | Size       | Case<br>Quantity | Stocking<br>Code | Ship<br>Weight | List<br>Price |
| EWC16  | Water Clarifier - pint   | 16 fl. oz. | 12               | 78623            | 2 lbs.         | \$11.49 🛡     |
| EWC32  | Water Clarifier - quart  | 32 fl. oz  | 12               | 914245           | 3 lbs.         | \$18.99 🛡     |
| EWC128 | Water Clarifier - gallon | 128 fl. oz | 4                | 635992           | 10 lbs.        | \$47.99 🛡     |

## **Water Feature Dyes**

## Choose from industry original blue, the increasingly popular black or "Serenity" a combination of the blue and black

- Pond dyes help filter out UV rays from the sun
- Concentrated formula use one ounce per 1000 gallons of water!
- · Does not stain or harm fish, plants or other wildlife once dispersed in water
- Blue dye gives water a "Caribbean Blue" look
- Black dye gives a more "reflective" look
- Serenity dye is a blackish-blue combination pond dye



| Citizen .                                 |   | 100 |
|---|---|-----|
| THURS 18,000 galant<br>CONTENTS: 18 CZ  8 | - |     |
|   | - |     |
| PD16C                                     |   |     |

Serenitv

PD16 Blue

| Part # | Description                    | Size      | Case<br>Quantity | Stocking<br>Code | Ship<br>Weight | List<br>Price |
|--------|--------------------------------|-----------|------------------|------------------|----------------|---------------|
| PD16   | Blue Pond Dye - pint           | 16 fl. oz | 12               | 29745            | 2 lbs.         | \$12.99 🛡     |
| PD16B  | Black Pond Dye - pint          | 16 fl. oz | 12               | 79742            | 2 lbs.         | \$12.99 🛡     |
| PD16C  | Serenity Blue/Black Dye - pint | 16 fl. oz | 12               | 49741            | 2 lbs.         | \$12.99 🛡     |

## pH Down • pH Up

- Safe, effective way to control pH
- Treats fresh or salt water and is phosphate free
- Safe for use with fish and plants

| Part #  | Description      | Size       | Case<br>Quantity | Stocking<br>Code | Ship<br>Weight | List<br>Price |
|---------|------------------|------------|------------------|------------------|----------------|---------------|
| EPHU16  | pH Up - pint     | 16 fl. oz  | 12               | 18995            | 2 lbs.         | \$11.99 🛡     |
| EPHD16  | pH Down - pint   | 16 fl. oz  | 12               | 310499           | 2 lbs.         | \$13.99 🛡     |
| EPHD128 | pH Down - gallon | 128 fl. oz | 4                | 349876           | 10 lbs.        | \$66.49 🖱     |

EASYPRO.COM

1 fl. oz. per 600 gallons



## EasyP<u>ro Water Treatments</u>





**Easy**Pro

BULK

**Sludge Remover** 

### Defoamer

Concentrated formula

Can be used in water gardens, koi ponds, fish hauling trucks, etc.

|        |                   |             | Case     | Stocking | Ship    | List    |
|--------|-------------------|-------------|----------|----------|---------|---------|
| Part # | Description       | Size        | Quantity | Code     | Weight  | Price   |
| DEF16  | Defoamer - pint   | 16 fl. oz.  | 12       | 19742    | 2 lbs.  | \$12.99 |
| DEF128 | Defoamer - gallon | 128 fl. oz. | 4        | 544995   | 10 lbs. | \$59.99 |
|        |                   |             |          |          |         |         |

Our most popular water treatment products in bulk packages. Ideal for service and maintenance companies, refill programs at retail stores or large volume users where POP packaging is not a concern. Save money buying in bulk!

### **Bulk Treatments - Dry**

MAP

| Bacter       | la 3 gr  | . Pell   | ets       |  |
|--------------|--|--|-----------|--|
|              |  |  |           |  |
|              |  |  | -         |  |
| 1000         | -  | -  | -         |  |
|              | 101  | THE R. LANSING   |           |  |
|              | Sludge   | Remover  |           |  |
|              | The second secon | And and a second |           |  |
|              | And Street of St |  | 5%        |  |
| 10           | 1  | 105  | EDISCOUNT |  |
| 142          | L AL   |  |           |  |
| • 50 lb. box | bulk 3 gran  | n pellets  |           |  |
|              | Stooking   | Chin   | Liet      |  |

| ·  | 50 lb. bo | 50 lb. box bulk 3 gram pellets |                |               |  |  |  |
|----|-----------|--------------------------------|----------------|---------------|--|--|--|
| Pa | art #     | Stocking<br>Code               | Ship<br>Weight | List<br>Price |  |  |  |
| A  | BB-50B    | 3454997                        | 53 lbs.        | \$649.99 🖱    |  |  |  |

### Sludge Remover Bacteria 1 oz. Blocks



| SO ID. DOX DUIK 1 OZ. DIOCKS |                  |                |               |  |  |  |
|------------------------------|------------------|----------------|---------------|--|--|--|
| Part #                       | Stocking<br>Code | Ship<br>Weight | List<br>Price |  |  |  |
| SBB-50B                      | 2468998          | 53 lbs.        | \$669.99 🛡    |  |  |  |

### Sludge Remover Bacteria 1 oz. Packets



50 lb. box bulk 1 oz. water soluble packets
 Part # Code Weight Price
 SRB-50B 2454997 53 lbs. \$649.99 (\*\*\*)

**T**LOOD

### Pond-Vive Bacteria 8 oz. Packets

- Reduce sludge buildup
- Eliminate pond odors
- Reduce oxygen demand
- Eliminate excess nutrients
- Improve water clarity
- Safe for fish, family and animals
- 50 lb. box bulk 8 oz. water soluble packets

| Part#   | Description   | Stocking<br>Code | Ship<br>Weight | List<br>Price |
|---------|---------------|------------------|----------------|---------------|
| PBX-50B | 8 oz. packets | 2465498          | 53 lbs.        | \$664.99 🖤    |

### Pond-Vive Bacteria Loose Powder

- Reduce sludge buildup
- Eliminate pond odors
- Reduce oxygen demand
- Eliminate excess nutrients
- Improve water clarity
- Safe for fish, family and animals
- 50 lb. box bulk loose powder includes 8 oz. scoop

| Description      | Stocking<br>Code | Ship<br>Weight   | List<br>Price           |
|------------------|------------------|------------------|-------------------------|
| Loose powder 50# | 3425593          | 53 lbs.          | \$607.99 🖤              |
|                  |                  | Description Code | Description Code Weight |



### **EasyPro Bulk Water Treatments** -⊧**197**0

## **Bulk Treatments - Liquid**

### **All Season Liquid Pond Bacteria**

EasyPro

- Works in water temperatures down to 45°F
- Removes ammonia, nitrites, nitrates, phosphates and sludge
- Maintains a healthy, balanced ecosystem

#### 55 gallon drum Stocking Approx.Ship List Part # Code Weight Price 500 lbs. \$1999.99 21499998 ASB-55G

### **Barley Straw Liquid Extract**

- All natural liquid formula - easier to use than pellets or bales
- Safe for use with aquatic life and pets
- Keeps water clean and clear
- Works faster than straw

| MAP<br>ROTECTED | 55 ga            | 55 gallon drum         |                 |  |  |  |  |
|-----------------|------------------|------------------------|-----------------|--|--|--|--|
| Part #          | Stocking<br>Code | Approx. Ship<br>Weight | D List<br>Price |  |  |  |  |
| BSE-55G         | 71949994         | 500 lbs.               | \$2599.99 🛡     |  |  |  |  |

#### Water Clarifier Concentrated formula clears murky water fast Attracts suspended

particles together allowing them to settle out of water column

| MAP<br>PROTECTED | 55 ga            | llon drum              |                 |
|------------------|------------------|------------------------|-----------------|
| Part #           | Stocking<br>Code | Approx. Ship<br>Weight | ) List<br>Price |
| EWC-55G          | 31574992         | 500 lbs.               | \$2099.99 🖤     |
|                  |                  |                        |                 |



### Water Conditioner

- · Removes chlorine and destroys chloramines
  - Detoxifies heavy metals
- Apply directly to new ponds or immediately after water changes

| ROTECTED | 55 ga    | llon drum    |             |
|----------|----------|--------------|-------------|
|          | Stocking | Approx. Ship | List        |
| Part #   | Code     | Weight       | Price       |
| CON-55G  | 12062493 | 500 lbs.     | \$2749.99 🖱 |





Available in

55 gallon drum

250 gallon tote

for large bodies

of water

## Pond-Vive L

### Liquid lake and pond bacteria

- A convenient alternative to Pond-Vive in a liquid
- Similar formula to Pond-Vive powder, can be used to treat golf course ponds, farm ponds, municipal areas and similar applications
- Works to remove ammonia, nitrates, phosphates & sludge
- Application rate is one gallon per surface acre weekly for four weeks, then every two to four weeks for maintenance
- Two gallons will treat 1/4 acre pond for 10-16 weeks

| Part # Description |                 | Stocking<br>Code | Approx. Ship<br>Weight | List<br>Price |  |
|--------------------|-----------------|------------------|------------------------|---------------|--|
| PB-55G             | 55 Gallon Drum  | 81499991         | 490 lbs.               | \$1999.99 🛡   |  |
| PB-250T            | 250 Gallon Tote | 53674993         | 2100 lbs.              | \$4899.99 🛡   |  |

### **Concentrated Blue Lake Dye** Now available in bulk!

· One quart is equal to one gallon of other dyes on the market

List

Price

500 lbs. \$3299.99

Weight

- · This is a non-toxic and harmless pond dye for use in ponds and lakes
- Waters can be used for swimming and irrigation once product is dispersed
- Compatible with most aquatic herbicides and algaecides
- See our Lake & Pond Management Catalog for other dye colors

30 & 55 gallon drums

|          |                |                  |                        | PROTECTED     |
|----------|----------------|------------------|------------------------|---------------|
| Part #   | Description    | Stocking<br>Code | Approx. Ship<br>Weight | List<br>Price |
| ECPD-30G | 30 Gallon Drum | 41650007         | 300 lbs.               | \$2999.99 🛡   |
| ECPD-55G | 55 Gallon Drum | 62585007         | 500 lbs.               | \$5499.99 🛡   |

## EASYPRO.COM



## Algae<u>cides</u>





## GreenClean — Granular Algaecide

Ideal string algae control in ponds, waterfalls, fountains and streams. GreenClean Granular works through oxidation, breaking down algae cells on contact. Dead matter floats to the surface where it is removed by a skimmer or a net. Ideal for use with bacteria. Once it kills algae, bacteria go to work cleaning up organic material.

#### Features & Benefits

- Kills algae on contact visible results in minutes
- For use in water features containing live fish and plants
- Effective, eco-friendly chemistry no copper residue
- Controls string algae in ponds, streams or waterfalls .
- An EPA registered, organic algaecide, so you can feel good about what is in your water
- Eco-friendly chemistry and Organic Materials Review Institute (ORMI) listed •

#### Application Rates & Tips for Green Clean Granular

Use 1/2 pound (1 cup) per 1000 gallons of water to control existing problems, use 1/4 pound (1/2 cup) per 1000 gallons as maintenance dosage

- 1. Apply early in the morning on clear sunny day
- 2. Turn off circulation
- 3. Apply to affected areas, including waterfalls and streams
- 4. Turn circulation back on after 10-20 minutes

5. Skimming/netting dead algae helps prevent further algae

Note: Always read and follow label directions



| Part # | Description         | Size     | Treats Up To  | Case Quantity | Stocking Code | Ship Weight | List Price | Manual     |
|--------|---------------------|----------|---------------|---------------|---------------|-------------|------------|------------|
| GC2    | GreenClean granular | 2.5 lbs. | 5000 gallons  | 12            | 217544        | 3 lbs.      | \$23.39    |            |
| GC8    | GreenClean granular | 8 lbs.   | 16000 gallons | 4             | 636291        | 9 lbs.      | \$48.39    | $\sim$     |
| GC20** | GreenClean granular | 20 lbs.  | 7 acre ft     | _             | 467493        | 24 lbs.     | \$89.99    | 5%         |
| GC50** | GreenClean granular | 50 lbs.  | 17 acre ft    | _             | 3122097       | 55 lbs.     | \$162.79   | CASE DISCO |

\*\*Does not qualify for case discount

## **Best Seller**



## AlgAway 5.4 Algaecide

#### Ideal treatment for string algae

- · Controls algae growth and eliminates green water in ponds
- This product is safe for use with fish and plants (not snails, shrimp and crustaceans)
- Keeps your water surface clear and beautiful
- For ponds with heavy algae growth, first clean off excess algae from the sides of the pond and any ornaments or water features - then add one cap full per 60 gallons of water for complete algae treatment
- When treating a pond with fish, be sure it is well aerated
- Not for sale in Rhode Island



1 fl. oz. treats 350 gallons 16 fl. oz. treats 5678 gallons 32 fl. oz. treats 11,356 gallons 128 fl. oz. treats 45,424 gallons 320 fl. oz. treats 113,560 gallons

Note: Always read and follow label directions

| Part # | Description              | Size       | Case<br>Quantity | Stocking<br>Code | Ship<br>Weight | List<br>Price |
|--------|--------------------------|------------|------------------|------------------|----------------|---------------|
| ALG16  | AlgAway 5.4 - pint       | 16 fl. oz. | 12               | 311547           | 2 lbs.         | \$15.39 🛡     |
| ALG32  | AlgAway 5.4 - quart      | 32 fl. oz. | 12               | 818141           | 3 lbs.         | \$24.19 🛡     |
| ALG128 | AlgAway 5.4 - gallon     | 128 fl. oz | . 4              | 260896           | 10 lbs.        | \$81.19 🛡     |
| ALG320 | AlgAway 5.4 - 2.5 gallon | 320 fl. oz | . 2              | 3109271          | 23 lbs.        | \$145.69 🖱    |
|        |                          |            |                  |                  |                |               |





## Microbe-Lift

## AlgAway 60

- EPA registered algae control for ponds, formal fountains, Just-A-Falls and other bodies of water not containing fish or plants, safe for irrigation, turf and shrubs
- Not for use in waters containing fish or aquatic plants
- Highly concentrated formula. One ounce treats up to 1000 gallons of water
- Eliminates most planktonic and filamentous algae quickly and efficiently and there's no phytotoxicity so water is safe for irrigation, turf and shrubs
- Eliminates plugging of irrigation lines and pumps
- · Not for sale in California, New York, Rhode Island or Canada

| Part # | Description         | Size        | Case<br>Quantity | Stocking<br>Code | Ship<br>Weight | List<br>Price |
|--------|---------------------|-------------|------------------|------------------|----------------|---------------|
| ALG60Q | AlgAway 60 - quart  | 32 fl. oz.  | 12               | 153094           | 3 lbs.         | \$70.79 🛡     |
| ALG60G | AlgAway 60 - gallon | 128 fl. oz. | 4                | 5164623          | 10 lbs.        | \$219.49 🛡    |



## **Aquatic Planting Media**

- Kiln fired, will not break down, float or cloud pond water
- All inert ingredients that retain oxygen and is safe for all fish and plants
- 10% natural minerals, containing no algae-promoting nutrients, fertilizer, peat or compost
- Not for sale in Oregon

| Part # | Description            | Size    | Case<br>Quantity | Stocking<br>Code | Ship<br>Weight | List<br>Price |
|--------|------------------------|---------|------------------|------------------|----------------|---------------|
| APM10  | Aquatic planting media | 10 lbs. | 6                | 415899           | 11 lbs.        | \$21.19 🛡     |
| APM20  | Aquatic planting media | 20 lbs. | 3                | 730976           | 22 lbs.        | \$41.29 🛡     |

## **Broad Spectrum Disease Treatment**

- The premier product in the field of disease treatment because it is formulated with malachite green chloride
  instead of the more toxic oxalate salt
- The most effective treatment for the control of diseases caused by ich, costia, trichodina, chilodonella, oodinium and fungal infections

| Part # | Description            | Size       | Case<br>Quantity | Stocking<br>Code | Ship<br>Weight | List<br>Price |
|--------|------------------------|------------|------------------|------------------|----------------|---------------|
| BSDT16 | Broad Spectrum - pint  | 16 fl. oz. | 12               | 720846           | 2 lbs.         | \$27.79 🛡     |
| BSDT32 | Broad Spectrum - quart | 32 fl. oz. | 12               | 632995           | 3 lbs.         | \$43.99 👹     |





## Spring/Summer Cleaner

- · Accelerate the breakdown of leaves, twigs and other accumulated dead organic waste
- Helps to jump start your pond to a healthier environment in the spring
- Each box contains eight 2 ounce water soluble packets of cellulase enzymes and cellulase producing bacteria

| Part # | Description           | Size  | Case<br>Quantity | Stocking<br>Code | Ship<br>Weight | List<br>Price |
|--------|-----------------------|-------|------------------|------------------|----------------|---------------|
| MLSC   | Spring/Summer cleaner | 1 lb. | 12               | 327221           | 3 lbs.         | \$36.29 🛡     |



## EASYPRO.COM



## Microbe-Lift



## **Microbe-Lift Bacteria**

- 100% natural, safe and beneficial bacteria and will not harm fish or plants
- Reduces ammonia, nitrogen levels and noxious odors; improves dissolved oxygen levels
- Dissolves away organic sludge and slime
- Microbe-Lift Bacteria works in water temperatures below 55° but will not be harmed if frozen; bacteria will retain viability after thawing

| Part # | Description                    | Size        | Case<br>Quantity | Stocking<br>Code | Ship<br>Weight | List<br>Price |
|--------|--------------------------------|-------------|------------------|------------------|----------------|---------------|
| MLBP   | Microbe-Lift bacteria - pint   | 16 fl. oz.  | 12               | 616794           | 2 lbs.         | \$22.39 🛡     |
| MLBQ   | Microbe-Lift bacteria - quart  | 32 fl. oz.  | 12               | 825273           | 3 lbs.         | \$33.69 🛡     |
| MLBG   | Microbe-Lift bacteria - gallon | 128 fl. oz. | 6                | 260821           | 10 lbs.        | \$81.09 🛡     |

EasyPro



## **Professional Blend Microbe-Lift Bacteria**

Maintains a healthy environment for pond, fish and plants all in one treatment!

- · Allows for treatment of all the areas of water quality in one easy step
- · Ideal for pond maintenance companies eliminates the need for multiple bottles of product

| Part # | Description                          | Size        | Case<br>Quantity | Stocking<br>Code | Ship<br>Weight | List<br>Price |
|--------|--------------------------------------|-------------|------------------|------------------|----------------|---------------|
| PBLQ   | Professional Blend bacteria - quart  | 32 fl. oz.  | 12               | 421223           | 2 lbs.         | \$28.29 🛡     |
| PBLG   | Professional Blend bacteria - gallon | 128 fl. oz. | 6                | 852424           | 11 lbs.        | \$69.89 🛡     |

### **Microbe-Lift Sludge Away**

### A special blend of bacteria specifically designed to remove sludge, this is especially helpful in ponds that have rock bottoms.

- Binds phosphates and helps improve pond clarity
- 100% active ingredients that disperse quickly

|        |                      |             | Case     | Stocking | Ship    | List      |
|--------|----------------------|-------------|----------|----------|---------|-----------|
| Part # | Description          | Size        | Quantity | Code     | Weight  | Price     |
| MLSQ   | Sludge Away - quart  | 32 fl. oz.  | 12       | 324741   | 2 lbs.  | \$32.99 🛡 |
| MLSG   | Sludge Away - gallon | 128 fl. oz. | 6        | 359691   | 11 lbs. | \$79.59 🛡 |
|        |                      |             |          |          |         |           |

### **Autumn/Winter Prep**

- Quart packages contain one quart of liquid bacteria and four 2 ounce water soluble packets with a blend of cellulase enzymes, cellulase producing bacteria and a cold weather bacteria
- Gallon kits are ideal for treating large ponds, these kits include one gallon of liquid bacteria and eight 2 ounce water soluble packets

#### See EasyPro<sup>®</sup> Seasonal Boost Package alternative on page 73

| # Description                  | Size                       | Case<br>Quantity                        | Stocking<br>Code                           | Ship<br>Weight                                    | List<br>Price  |
|--------------------------------|----------------------------|---|--|---|--|
| AP Autumn/Winter Prep - quart  | 32 fl. oz.                 | 12                                      | 327976                                     | 3 lbs.  | \$37.29 🛡  |
| AK Autumn/Winter Prep - gallon | 128 fl. oz                 | . 4                                     | 383994                                     | 10 lbs.   | \$111.99 🛡   |
| ١                              | Autumn/Winter Prep - quart | P Autumn/Winter Prep - quart 32 fl. oz. | P Autumn/Winter Prep - quart 32 fl. oz. 12 | P Autumn/Winter Prep - quart 32 fl. oz. 12 327976 | P Autumn/Winter Prep - quart 32 fl. oz. 12 327976 3 lbs. |



## 800-448-3873

×82 t





## **5-in-1 Test Strips**

### Tests for nitrate, nitrite, total hardness, total alkalinity and pH

- · Fresh water use
- Water should be tested regularly to maintain good water quality
- 50 test strips in each bottle





| Part # | Stocking<br>Code | Ship<br>Weight | List<br>Price | PROTECTED |
|--------|------------------|----------------|---------------|-----------|
| TS5    | 917398           | 1 lb.          | \$23.19 🖤     | PROTECTED |

### **ECO pH+ Tester**

- This simple to use tester gives fast, accurate pH readings, is water resistant and floats if dropped in pond
- Controlling pH levels will help balance water chemistry, enhance fish colors, promote spawning and control CO2 level
- Includes protective case
- Auto shutoff, drop shock, 150 hour battery life, water resistant, low battery warning





| Part # | Stocking | Ship   | List     |
|--------|----------|--------|----------|
|        | Code     | Weight | Price    |
| КРН    | 984632   | 1 lb.  | \$105.79 |

### Koi Medic **Salinity Meter**

#### Very accurate, easy to use salinity meter

- · Simply turn on and dip into pond, LCD display will display salt content
- Includes protective case
- Auto shutoff, drop shock 6', 150 hour battery life, water resistant, low battery warning, 0.00 - 1.00% range 0.01 resolution, includes four 1.5v button cell batteries



| Part # | Stocking | Ship   | List     |
|--------|----------|--------|----------|
|        | Code     | Weight | Price    |
| KMS    | 5103832  | 2 lbs. | \$129.79 |

### **Pond & Water Garden** Thermometer

- Can be used as a floating thermometer (with cap on) or sinking (with cap off)
- Made from ABS plastic and shatterproof lens, reads in both F° and C°
- 3' cord included
- Retail ready packaging
- Twelve per case



| Part # | Stocking | Ship   | List    |
|--------|----------|--------|---------|
|        | Code     | Weight | Price   |
| P180   | 716274   | 1 lb.  | \$21.69 |

## EASYPRO.COM

0

0

0

0



## Filter Media



### // The key to good water quality is proper filtration.

Filter media is designed to remove solid particles from the water or create large surface areas on which beneficial bacteria colonize. Our media can be used by do-it-yourselfers to build their own filters or as replacement media for existing filters. The key to good water guality is proper filtration. Ponds that are under filtered will likely be cloudy, green and unattractive. Likewise aquatic systems that do not have properly sized filters can have high ammonia, high nitrites and low feed conversions.

In addition to good biological filtration, a UV sterilizer is another good option in many cases. A UV uses high intensity light to destroy algae cells that cause green water. They also eliminate disease causing pathogens, protecting fish health. A properly designed filtration system is vital to the success of any water system. Please feel free to contact us for technical and design assistance.



For best results mix layers of Matala using a coarse layer first for large solids removal followed by denser layers for fine debris. Due to its unique material design, Matala media is much more rigid than traditional polyester media. This makes it easier to clean but does not allow it to be rolled up like other media.



Matala®

### **Filtration Media**

EasyPro® is pleased to offer Matala filter media. This media is the finest biological media available and although it costs a little more — it will outlast all other similar products.

#### Matala is sold in two sizes of flat sheets

- Half sheets 39" x 24" can ship UPS
- Full sheets 39" x 48" can be folded in half\* to ship dimensional rates or must ship via freight when flat, folding may leave a small crease in media but will not affect filtering

#### Matala is available in four different densities for various types of filtration

- Black Very coarse, open weave good for high flow applications
- Green Coarse, semi-open weave allows good flow yet filters well
- Blue Medium, fairly dense weave traps a lot of debris, medium flow

• Gray Fine, dense weave — lower flow but thorough filtration

#### All densities are 1<sup>1</sup>/<sub>2</sub>" thick

| Easy to cut into           | Part # | Description               | Case<br>Quantity | Stocking<br>Code | Ship<br>Weight | List<br>Price | MAP                 |
|----------------------------|--------|---------------------------|------------------|------------------|----------------|---------------|---------------------|
| custom sizes or<br>shapes! | MBK48  | Full sheet black material | 5                | 251653           | 8 lbs.         | \$73.79 🛡     |                     |
|                            | MGN48  | Full sheet green material | 5                | 851727           | 9 lbs.         | \$73.89 🛡     | DIMENSIONAL         |
|                            | MBE48  | Full sheet blue material  | 5                | 853051           | 9 lbs.         | \$75.79 🛡     | RATES APPLY         |
|                            | MGY48  | Full sheet gray material  | 5                | 760192           | 10 lbs.        | \$85.99 🛡     |                     |
|                            | MBK24  | Half sheet black material | 10               | 325684           | 4 lbs.         | \$36.69 🛡     |                     |
|                            | MGN24  | Half sheet green material | 10               | 625968           | 5 lbs.         | \$37.09 🛡     | Flat full           |
|                            | MBE24  | Half sheet blue material  | 10               | 927431           | 5 lbs.         | \$39.19 🛡     | sheets<br>ship moto |
|                            | MGY24  | Half sheet gray material  | 10               | 330512           | 6 lbs.         | \$43.59 🛡     | freight             |

## Matala®

Part #

**BIO11** 

BIO20

### **Biological Prefilter**

Description

Use on all brands of mag drive submersible pumps as well as small external pumps to prevent plugging

- Made from durable Matala filter media for years of use
- Can be connected to each other end to end for increased capacity
- Dual filter media (green and blue) for complete mechanical and some biological filtration
- 1", 11/4" and 11/2" hose tails included, fitting on filter . is 1<sup>1</sup>/<sub>2</sub>" female pipe thread

Prefilter, small - 4" x 8"

Prefilter, large - 8" x 8"

• Maximum flow rate: 1900 gph on BIO11 and 3400 gph on BIO20

**Case Quantity** 

18

8

620785

234646







## Filter Media

Roll of PFM4

### **Solids Filter Material**

#### Save money — cut your own filter pads!

Bulk media that can easily be cut to fit popular brands of skimmers, pressure filters, waterfall filter boxes or pump pre-filters

- PFM3-5 material is made from long lasting polyester can be rinsed clean and reused over and over
- Most commonly used as a solids filter material before water enters biological media (page 86)
- For maximum savings buy full rolls and cut to length as needed

#### PFM4

- 1" coarse density, off white
- · Removes medium to large particles, cuts easily
- Ideal for higher flow
- . Average life - 2 to 3 years

#### PFM5

- 2" coarse density, off white
- Used in waterfall filter boxes .
- 56" wide roll for large jobs
- Average life 2 to 3 years •

| Part # | Description    | Thickness x Width x Length | UPS-able     | Stocking Code | Ship Weight | List Price | DIMENSIONAL<br>RATES APPLY |
|--------|----------------|----------------------------|--------------|---------------|-------------|------------|----------------------------|
| PFM4*  | Coarse density | 1" x 28" x per yard        | 11 yard max. | 317002        | 4 lbs.      | \$21.29    | -                          |
| PFM4B* | Coarse density | 1" x 28" x 6 yard box      | yes          | 990678        | 10 lbs.     | \$113.39   |                            |
| PFM4R  | Coarse density | 1" x 28" x 40 yard roll    | no           | 6543995       | 78 lbs.     | \$679.99   |                            |
| PFM5*  | Coarse density | 2" x 28" x per yard        | 6 yard max.  | 624001        | 5 lbs.      | \$29.99    |                            |
| PFM5B* | Coarse density | 2" x 28" x 6 yard box      | yes          | 5128002       | 17 lbs.     | \$159.99   |                            |
| PFM5R  | Coarse density | 2" x 28" x 30 yard roll    | no           | 4575996       | 90 lbs.     | \$719.99   | PFM3R<br>PFM4R             |
| PFM5F  | Coarse density | 2" x 56" x 30 yard roll    | no           | 21159995      | 105 lbs.    | \$1449.99  | PFM5R<br>PFM5F             |

Roll of PFM5



### **Filter Brushes**

Filter brushes have long been used in the koi industry as a great filter media. Brushes will collect large amounts of debris yet will not restrict water flow even when dirty. Filter brushes work well for both solids removal and biological filtration. Available 15" or 23" long x 4" diameter and can be cut down in length if needed.

- 15" used in PSMFB, PS1FB and all PSA skimmers
- 23" used in PS2FB skimmers

| Part # | Description       | Case Quantity | Stocking Code | Ship Weight | List Price | •         | _             |
|--------|-------------------|---------------|---------------|-------------|------------|-----------|---------------|
| FB15   | Filter brush, 15" | 12            | 76013         | 1 lb.       | \$8.59 🛡   | PROTECTED | 5%            |
| FB23   | Filter brush, 23" | 12            | 49097         | 2 lbs.      | \$12.99 🖤  | 9         | CASE DISCOUNT |





MB21

EMB2

Holds all types of media

## **Mesh Media Bags**

- EMB1, EMB2 and EMB3 are 1/8" mesh and have drawstring with push button release
- MB21 and MB22 are 1/4" mesh and have drawstring with push button release
- MB18F is 3/16" fine mesh and has drawstring with push button release

| Part # | Description                | Dimensions | Case<br>Quantity | Stocking<br>Code | Ship<br>Weight | List<br>Price | RELADY           |
|--------|----------------------------|------------|------------------|------------------|----------------|---------------|------------------|
| EMB1   | Mesh media bags, 1⁄8" mesh | 12" x 12"  | 12               | 36747            | 1 lb.          | \$8.99        | 5%               |
| EMB2   | Mesh media bags, ¼" mesh   | 12" x 18"  | 12               | 68625            | 1 lb.          | \$11.49       | CASE DISCOUNT    |
| EMB3   | Mesh media bags, ¼" mesh   | 18" x 18"  | 12               | 710492           | 1 lb.          | \$13.99       |                  |
| MB18F  | Media bag, ¾6" fine mesh   | 18" x 30"  | 12               | 316721           | 1 lb.          | \$22.29       |                  |
| MB21   | Media bag, ¼" mesh         | 21" x 30"  | 12               | 414241           | 1 lb.          | \$18.99       | $\sim$           |
| MB22   | Media bag, ¼" mesh         | 22" x 26"  | 12               | 714243           | 1 lb.          | \$18.99       | MB Media<br>Bags |





## Filter <u>Media</u>



## **Best Value**!



## **Bio-Blox Filter Media**

## EasyPro<sup>®</sup> grinds this media in-house, allowing us to offer very competitive pricing

- Great low-cost choice for large volume applications
- Approximately 500 square feet of surface area in every cubic foot of material, this allows for maximum filtration in a given area and the polyester material will last for years

| Part # | Description                              | Stocking Code | Ship Weight | List Price |   |
|--------|--|---------------|-------------|------------|---|
| BBM05* | Bio-Blox, ½ cubic foot - box w/media bag | 714242        | 2 lbs.      | \$18.99 🛡  |   |
| BBM1*  | Bio-Blox, one cubic foot - box           | 216496        | 4 lbs.      | \$21.99 🛡  |   |
| BBM10* | Bio-Blox, ten cubic feet - box           | 2134994       | 50 lbs.     | \$179.99 🛡 | В |
| BBM25  | Bio-Blox, 25 cubic feet - box            | 8254991       | 130 lbs.    | \$339.99 🛡 | _ |
| BBM2B* | Bio-Blox, two cubic feet w/MB21 mesh bag | 232991        | 8 lbs.      | \$43.99 🛡  |   |
|        |  |               |             |            |   |



## Contains nearly 500 square feet of surface area in every cubic foot of media

 Round media with multiple internal baffles which create tremendous additional surface area

| Description                                      | Stocking Code | Ship Weight | List Price  |
|--|---------------|-------------|-------------|
| Ultimate Tube media, one cubic foot              | 139742        | 11 lbs.     | \$52.99 🛡   |
| <sup>•</sup> Ultimate Tube media, ten cubic feet | 6374995       | 105 lbs.    | \$499.99 🛡  |
| Ultimate Tube media, 25 cubic feet               | 2899993       | 180 lbs.    | \$1199.99 🛡 |
|  |               |             |             |





## **Bio-Balls**

Part # UTM1\* UTM10\* UTM25

These plastic Bio-Balls are a great media for use in all types of filters

- Can be used as a loose media or put in mesh bags (page 85) for easy removal and cleaning
- Will not compact like other soft media, reduces channeling of water
- 11/2" in diameter, black in color approximately 660 pieces per cubic foot

| Part # | Description                          | Stocking Code | Ship Weight | List Price |
|--------|--------------------------------------|---------------|-------------|------------|
| BB05*  | Bio-Balls, approx. 200 ct. box w/bag | 322495        | 3 lbs.      | \$29.99 🛡  |
| BB15*  | Bio-Balls, one cubic foot            | 438991        | 12 lbs.     | \$51.99 🛡  |
| BB15B* | Bio-Balls, 4.5 cubic feet            | 7172492       | 38 lbs.     | \$229.99 🖱 |

## **Filter Floss Bio-Media**

## Flat strapping embossed on both sides creating additional surface area for bacteria

- · Light weight ribbon type material commonly used in our AquaFalls pond filters
- Each box fills three MB21 mesh bags (below) and contains approximately 6 cubic feet of media
- Save 5% when ordering in case quantities, four per case

| Part # | Description   | Stocking Code | Ship Weight | List Price |
|--------|---|---------------|-------------|------------|
| FFM*   | Filter Floss bio-media, 3000' roll                                  | 651378        | 9 lbs.      | \$68.49 🛡  |
| FFM2B  | * MB21 media bag with <sup>1</sup> / <sub>3</sub> roll filter floss | 534357        | 4 lbs.      | \$44.79 🛡  |



**800-448-3873** 

## **EasyPro Pond Filters**





### **Filter Replacement Parts**

**For previous ECF Canister Filters** Sold 2020 & Earlier

BARB1 / BARB2

#### Inlet/Outlet Hose Barb Set

EasyPro

NCE1970

| Part # | Description          | Stocking Code | List Price |  |
|--------|----------------------|---------------|------------|--|
| BARB1  | For ECF10 units      | 59592         | \$12.79    |  |
| BARB2  | For ECF25 & 40 units | 110729        | \$14.29    |  |

O-Ring Kits Include large o-ring for filter and two o-rings for hose barbs. Ship weight 1 lb. each.

| ECFK1 | For ECF10 units      | 417623 | \$23.49 |
|-------|----------------------|--------|---------|
| ECFK2 | For ECF25 & 40 units | 819498 | \$25.99 |



#### **Filter Pad Sets**

| Part # | Description                   | Stocking Code | List Price |  |
|--------|-------------------------------|---------------|------------|--|
| ECF10F | For ECF10 units (2 pads)      | 416499        | \$21.99    |  |
| ECF25F | For ECF25 & 40 units (3 pads) | 333371        | \$44.49    |  |

### **ESF1250 Replacement Parts**

| ESF1250B / E | ESF12505            | ESF1250F         | ESF1250I      |
|--------------|---------------------|------------------|---------------|
| Part #       | Description         | Stocking<br>Code | List<br>Price |
| ESF1250B     | UV bulb             | 829692           | \$39.59       |
| ESF1250S     | UV sleeve           | 423327           | \$31.09       |
| ESF1250F     | Filter pads & media | 315891           | \$21.19       |
| ESF1250I     | Impeller for pump   | 214775           | \$19.69       |
|              |                     |                  |               |



#### **UV Bulbs & Sleeves**

| Part #                               | Description               | Stocking Code | List Price |
|--------------------------------------|---------------------------|---------------|------------|
| 10UB                                 | 7 watt bulb for ECF10U    | 532996        | \$43.99    |
| <b>10US</b> 7 watt sleeve for ECF10U |                           | 844843        | \$59.79    |
| 25UB                                 | 9 watt bulb for ECF25U    | 437497        | \$49.99    |
| 25US                                 | 9 watt sleeve for ECF25U  | 949873        | \$66.49    |
| 40UB                                 | 13 watt bulb for ECF40U   | 140492        | \$53.99    |
| 40US                                 | 13 watt sleeve for ECF40U | 250245        | \$66.99    |
|                                      |                           |               |            |

## EASYPRO.COM 3



## **Eco-Clear Pressurized Filters**





### **Eco-Clear Pressurized Pond Filters**

EasyPro® Eco-Clear Pressure Filters provide excellent, dual filtration for ponds. Ideal for preformed ponds and small water features needing effective filtration.

- Sturdy filter housings can be partially buried up to cleaning ring for easy concealment
- Dual filtration filter pads collect solid debris while bio-media provides biological filtration
- Optional UV for crystal clear water
- · Filters are easy to disassemble and clean, making maintenance a snap!
- Multi-step connectors inlet/outlet fittings accept a variety of tubing sizes
- Three year warranty

#### EC2600 and EC3900 unit bonus features

- . Cleaning indicator shows when filter needs to be cleaned
- . Backwash valve to extend time between full cleanouts









**Backwash** 

Port







**Optional UV** 

Cleaning Indicator



Valve

Multi-Step Connectors

**Sturdy Filter** Housings

Dual Filtration

| Model   | UV<br>Wattage | Cord<br>Length | Pond Size*                   | Fittings<br>Included                     | Unit Size<br>W x D x H |  |  |  |
|---|---------------|----------------|------------------------------|--|------------------------|--|--|--|
| EC1300  |               |                | 650 gallons<br>with fish     | 1/2", 3/4", 1" Step barb fitting (2)     | 15" x 12" x 16"        |  |  |  |
| EC1300U   | 9W            | 16 ft.         | 1300 gallons<br>without fish | 1/2 , 3/4 , 1 Step barb fitting (2)      | 15" x 12" x 16"        |  |  |  |
| EC2600  |               |                | 1300 gallons<br>with fish    | 1", 1 1/4", 1 1/2" Step barb fitting (3) | 21" x 15" x 18"        |  |  |  |
| EC2600U   | 18W           | 16 ft.         | 2600 gallons<br>without fish | 1, 1, 1, 4, 1, 1, 2 Step barb inting (5) | 21" x 15" x 18"        |  |  |  |
| EC3900  |               |                | 1950 gallons<br>with fish    | 1", 1 1/4", 1 1/2" Step barb fitting (3) | 21" x 15" x 24"        |  |  |  |
| EC3900U   | 24W           | 16 ft.         | 3900 gallons<br>without fish | 1, 11/4, 11/2 Step barb fitting (3)      | 21" x 15" x 24"        |  |  |  |
| *Fish load, feeding rates, amount of sunlight and other factors affect actual maximum gallons filtered. |               |                |                              |  |                        |  |  |  |

| Part #  | UV      | Recommended<br>Max gph Flow | Stocking<br>Code | Ship<br>Weight | List<br>Price |
|---------|---------|-----------------------------|------------------|----------------|---------------|
| EC1300  | No      | 1300                        | 1104993          | 10 lbs.        | \$139.99 🛡    |
| EC1300U | 9 Watt  | 1300                        | 2149996          | 11 lbs.        | \$199.99 🛡    |
| EC2600  | No      | 2600                        | 7164993          | 17 lbs.        | \$219.99 🛡    |
| EC2600U | 18 Watt | 2600                        | 4217495          | 19 lbs.        | \$289.99 🛡    |
| EC3900  | No      | 3900                        | 8194999          | 19 lbs.        | \$259.99 🛡    |
| EC3900U | 24 Watt | 3900                        | 6262492          | 21 lbs.        | \$349.99 🛡    |

### **Complete Pond Filtration Made** Simple

**Eco-Clear Filters are also** available in a complete kit with our new Eco-Clear Pumps. See next page for complete kits and page 98 for Eco-Clear Pumps.



88 1

### Eco-Clear Complete Pond Filtration Systems

### Pond filtration has never been easier! These kits combine our new Eco-Clear UV Pressure Filters and Submersible Pond Pumps for complete pond filtration.

#### Included:

- Eco-Clear Submersible Pond Pump (details on page 98)
- Eco-Clear Pressurized Pond Filter (details on page 88)
- Kink free tubing and clamps

see chart below for details

How IT



MAL

| Part #    | Max Pond Size             | Filter  | UV<br>Wattage | Pump    | Max Flow<br>GPH | Kink Free<br>Tubing Included | Stocking<br>Code | Ship<br>Weight | List<br>Price |                            |
|-----------|---------------------------|---------|---------------|---------|-----------------|------------------------------|------------------|----------------|---------------|----------------------------|
| ECK13U*   | 1300 gallons <sup>+</sup> | EC1300U | 9 Watts       | EPS1300 | 1400*           | 10 ft 1"                     | 7327544          | 23 lbs.        | \$438.19 🛡    |                            |
| ECK13UDX* | 1300 gallons <sup>+</sup> | EC2600U | 18 Watts      | EPS1300 | 1400*           | 25 ft 1¼"                    | 6397882          | 37 lbs.        | \$533.69 🛡    |                            |
| ECK26U*   | 2600 gallons <sup>†</sup> | EC2600U | 18 Watts      | EPS2500 | 2480*           | 25 ft 1¼"                    | 7426767          | 37 lbs.        | \$572.29 🛡    | DIMENSIONAL<br>RATES APPLY |
| ECK39U*   | 3900 gallons <sup>+</sup> | EC3900U | 24 Watts      | EPS3700 | 3680*           | 25 ft 1¼"                    | 5503355          | 40 lbs.        | \$674.29 🛡    | $\mathbf{X}$               |

<sup>†</sup> Fish load, feeding rates, amount of sunlight and other factors affect actual maximum gallons filtered. \*Performance data provided for reference only and may vary slightly.

> The Eco-Clear Pump sends dirty pond water to the pressurized filter. The dirty water passes through

multiple densities of foam filters and is cleaned of solid debris.

Water then passes through bio-media for excellent biological filtration. Filters in these kits have high-intensity UV lights that destroy algae cells, eliminating green water.

Cleaned water is returned to your pond.



#### **Replacement UV Bulbs & Sleeves**

| Part #   | Description  | Stocking Code | List Price |
|----------|--|---------------|------------|
| EC13UB   | 9 Watt UV Lamp for EC1300U Filter  | 621743        | \$28.99    |
| EC13US   | Quartz Sleeve Assembly for EC1300U Filter                                    | 818745        | \$24.99    |
| EC26UB   | 18 Watt UV Lamp for EC2600U Filter   | 627749        | \$36.99    |
| EC26US   | Quartz Sleeve Assembly for EC2600U Filter                                    | 426247        | \$34.99    |
| EC39UB   | 24 Watt UV Lamp for EC3900U Filter   | 532248        | \$42.99    |
| EC39US   | Quartz Sleeve Assembly for EC3900U Filter                                    | 427746        | \$36.99    |
| Replacem | ent Filter Pads, O-Rings, Clamps and Barb Hose Connector Sets                |               |            |
| EC13F    | Filter Pads (Includes 1 Coarse Pad, 1 Fine Pad) for EC1300/EC1300U           | 718746        | \$24.99    |
| EC26F    | Filter Pads (Includes 1 Coarse, 1 Fine) for EC2600/EC2600U                   | 633743        | \$44.99    |
| EC39F    | Filter Pads (Includes 1 Coarse, 1 Medium, 1 Fine) for EC3900/EC3900U         | 648747        | \$64.99    |
| EC13L    | O-Ring - Seals Lid and Tub for EC1300/EC1300U                                | 37492         | \$9.99     |
| EC2639L  | O-Ring - Seals Lid and Tub for EC2600/EC2600U/EC3900/EC3900U                 | 411243        | \$14.99    |
| EC13C    | Clamp - Secures Lid for EC1300/EC1300U                                       | 69747         | \$12.99    |
| EC2639C  | Clamp - Secures Lid for EC2600/EC2600U/EC3900/EC3900U                        | 314992        | \$19.99    |
| EC13BK   | Barb Hose Connector Set  |               |            |
|          | (Includes 2 Connectors, 2 Nuts, 2 Gaskets) for EC1300/EC1300U                | 89742         | \$12.99    |
| EC2639BK | Barb Hose Connector Set  |               |            |
|          | (Includes 3 Connectors, 3 Nuts, 3 Gaskets) for EC2600/EC2600U/EC3900/EC3900U | 914997        | \$19.99    |

## EasyPro Pond Filters



Mechanical and biological filtration for water gardens, koi ponds and hybrid ponds

#### **Filter Features**

- Uses six position control head
- Strong, heavy duty, polyethylene filter body
- Has clear section to monitor cleaning cycle
- Simple to set up and assemble, great filters for fish displays
- Free unions included for plumbing lines



Ultimate Tube Media included for maximum filtration and minimal back pressure Replacement media sold on page 86



## The **POWER** of Air Blower





PBF10000BL

**Consider it a ninja pre-wash cycle for filters!** Regular backflushing is required to clear bead filters of waste. Using an Air Blower first to loosen debris makes backflushing faster, more efficient and more effective.

#### Saves on electrical costs

Inefficient high-pressure and two-speed pumps are great for backflushing but are expensive to operate.

3 Year

Warranty!

Using an Air Blower first to loosen debris allows the backflush to be completed with an energy-efficient, low-head circulation pump.

#### Faster backflushing using less pond water

Agitating the beads with an air blower prior to backflushing reduces the amount of pond water needed to clean the filter when backflushing.

Without an air blower, it can take more water and more backflush cycles to clean the filter when only the circulation pump is used.

## Improves filtration capabilities

Preventing the beads from clumping together as the filter ages, the Air Blower helps to keep the surface area of the beads cleaner for maximum filtration.

EasyPro

For filters with the backflush blower option, look for part numbers below that end in "BL".

|            |                                       |                                      |                      |                 |                  | DIMENSIONAL<br>RATES APPLY | PBF10000 models ship freight only |
|------------|---------------------------------------|--------------------------------------|----------------------|-----------------|------------------|----------------------------|-----------------------------------|
| Part #     | Maximum Pond Size                     | Diameter**<br>x Height <sup>++</sup> | Inlet/Outlet<br>Size | Maximum<br>Gpm† | Stocking<br>Code | Ship<br>Weight             | List<br>Price                     |
| PBF1800*   | 1800 Gallons                          | 16" x 31"                            | 11⁄2"                | 30              | 7599998          | 38 lbs.                    | \$799.99 🛡                        |
| PBF1800BL* | PBF1800 filter with backflush blower  |                                      | 11⁄2"                | 30              | 5922493          | 38, 12 lbs.                | \$1229.99 🖤                       |
| PBF3600*   | 3600 Gallons                          | 19" x 36"                            | 11⁄2"                | 50              | 1802492          | 62 lbs.                    | \$1069.99 🛡                       |
| PBF3600BL* | PBF3600 filter with backflush blower  |                                      | 11⁄2"                | 50              | 61124992         | 62, 12 lbs.                | \$1499.99 🛡                       |
| PBF6000*   | 6000 Gallons                          | 24" x 43"                            | 2"                   | 70              | 41049993         | 45, 40 lbs.                | \$1399.99 🛡                       |
| PBF6000BL* | PBF6000 filter with backflush blower  |                                      | 2"                   | 70              | 91387495         | 45, 40, 12 lbs.            | \$1849.99 🖤                       |
| PBF10000   | 10000 Gallons                         | 31" x 51"                            | 2"                   | 90              | 81574993         | 139 lbs.                   | \$2099.99 🖤                       |
| PBF10000BL | PBF10000 filter with backflush blower |                                      | 2"                   | 90              | 91912493         | 151 lbs.                   | \$2549.99 🛡                       |

<sup>++</sup>Height is measured from floor to top of handle. \*\*Diameter measurement is tank only, control valve not included. <sup>+</sup>Higher flow rates are possible but filter effectiveness is reduced.





## EasyPro Pond Filters

## Deluxe **Skid Mounted Pond Filtration Systems Plug and Go!**

These deluxe filtration systems combine a pressurized bead filter with an external self priming pump and a UV clarifier into one completely plumbed, ready to install, "plug and go" filter system. Simply plumb your incoming and outgoing water lines and you are ready to go!

- allowing for easy maintenance down the road
- Electrical post complete with 115v power outlet and 15' power cord for easy "plug and go" installation
- Plumbing includes a bypass line around filter/UV
- Filter comes complete with backflush blower upgrade

### We also custom-build to your specs!

#### Three year warranty on entire filtration package (excludes UV bulb)

| Part #   | Maximum Pond Size   | Filter Model | Pump Model | UV Model | Skid Size | Stocking Code | Ship Weight | List Price  |            |
|----------|---------------------|--------------|------------|----------|-----------|---------------|-------------|-------------|------------|
| SMF1800  | 1800 gallon system  | PBF1800      | EXP3200    | EPU36N   | 32" x 32" | 72789993      | 109 lbs.    | \$3599.99 🛡 | ASSEMBLED  |
| SMF3600  | 3600 gallon system  | PBF3600      | EXP5000    | EPUV35   | 32" x 32" | 13022498      | 146 lbs.    | \$3899.99 🖤 | IN THE USA |
| SMF6000  | 6000 gallon system  | PBF6000      | EXP6800    | EPUV55   | 36" x 36" | 63487494      | 166 lbs.    | \$4499.99 🖱 | PROTECTED  |
| SMF10000 | 10000 gallon system | PBF10000     | EXP7800    | EPUV75   | 48" x 48" | 24262497      | 230 lbs.    | \$5499.99 🖤 | PROTECTED  |

SMF6000

## **Built with EasyPro's Innovation, Quality and Experience!**

Each Skid Mounted System is manufactured and pressure tested in our facility before shipping. If one of the systems shown above does not fit your needs, we can custom-build one just for you.







SMF10000

-

Custom-Built

Systems

## EASYPRO.COM ON



## EasyP<u>ro UV Clarifiers</u>



## **UV** Clarifiers

### Big results in a small package!

EasyPro<sup>®</sup> offers a line of high quality, affordable UV clarifiers to keep water crystal clear

- True quartz glass sleeve not plastic like some other brands
- Multi-step barb connectors for  $^{3}\!/_{4}$ ", 1", 1 $^{1}\!/_{4}$ " and 1 $^{1}\!/_{2}$ " tubing
- Threaded housing is  $1^{1}/_{2}$ " mpt for PVC connection
- Dual outlets choose the side of the UV easiest for your plumbing layout. Outlet can be on the same side as inlet or the opposite side.
- Tough, impact resistant housings
- Weatherproof ballasts with 15' power cord

## 3 Year Warranty!



These in-line units can be easily concealed with Mock Rock™ Landscape Boulders found on page 67.

| Part # | Watts | Maximum<br>Flow gph | Maximum<br>Pond Size | Stocking<br>Code | Ship<br>Weight | List<br>Price | RELADY    |
|--------|-------|---------------------|----------------------|------------------|----------------|---------------|-----------|
| EPU18N | 18    | 2100                | 4000 gallons         | 6148495          | 7 lbs.         | \$197.99 🖱    | MAP       |
| EPU36N | 36    | 3900                | 7000 gallons         | 3223496          | 9 lbs.         | \$297.99 🖤    | PROTECTED |

## Order DMBR to conceal EPU18N

Order DLB1F to conceal EPU36N



### Stainless Steel Commercial UV Clarifiers

### Commercial grade at an affordable price!

### Keep water crystal clear with commercial grade clarifiers. Great addition to existing filtration!

- Dual inlets and outlets allow for multiple plumbing options
- Sight indicator shows when unit is on at a glance
- UV-C grade bulbs have 9000 hour life rating
- Polished stainless interior reflector increases reflection up to 35%
- 2" PVC inlet/outlets includes union connections
- 15' power cord and five year limited warranty on housing

# 





| Part #  | Description    | Maximum<br>Flow | Maximum Pond<br>Size (gal.) | Qty/<br>Size Bulb | Stocking<br>Code | Ship<br>Weight | List<br>Price |     |
|---------|----------------|-----------------|-----------------------------|-------------------|------------------|----------------|---------------|-----|
| EPUV35  | 35w Clarifier  | 2800 gph        | 4800                        | 1/35w             | 2375541          | 10 lbs.        | \$517.99 🛡    | MAP |
| EPUV55  | 55w Clarifier  | 3600 gph        | 7500                        | 1 / 55w           | 5413249          | 12 lbs.        | \$569.99 🖤    |     |
| EPUV75  | 75w Clarifier  | 4800 gph        | 10000                       | 1 / 75w           | 8565494          | 15 lbs.        | \$779.99 🛡    |     |
| EPUV110 | 110w Clarifier | 6500 gph        | 14000                       | 2 / 55w           | 3797496          | 23 lbs.        | \$1099.99 🛡   |     |
| EPUV150 | 150w Clarifier | 6500 gph        | 19000                       | 2 / 75w           | 61087497         | 29 lbs.        | \$1499.99 🛡   |     |
| EPUV225 | 225w Clarifier | 9000 gph        | 24000                       | 3 / 75w           | 21652997         | 43 lbs.        | \$2279.99 🛡   |     |





## <u>Aqua Ultra</u>violet

### **EPUV Clarifier Replacement Parts** 18W and 36W



| Part # | Description | Stocking<br>Code | Ship<br>Weight | List<br>Price |
|--------|-------------|------------------|----------------|---------------|
| EP18BN | 18w bulb    | 437497           | 2 lbs.         | \$49.99       |
| EP36BN | 36w bulb    | 747995           | 2 lbs.         | \$63.99       |
| EP18SN | 18w sleeve  | 552492           | 3 lbs.         | \$69.99       |
| EP36SN | 36w sleeve  | 863743           | 3 lbs.         | \$84.99       |

### **EPUV Commercial UV Clarifier** Replacement Parts - 35W, 55W, 75W

| Transform | ers  |               |             |            |
|-----------|------|---------------|-------------|------------|
| Part #    | Size | Stocking Code | Ship Weight | List Price |
| EPUVT35   | 35w  | 289995        | 3 lbs.      | \$119.99   |
| EPUVT55   | 55w  | 3100791       | 4 lbs.      | \$134.39   |
| EPUVT75   | 75w  | 6110394       | 4 lbs.      | \$147.19   |
| Bulbs     |      |               |             |            |
| EPUVB35   | 35w  | 152499        | 2 lbs.      | \$69.99    |
| EPUVB55   | 55w  | 859993        | 2 lbs.      | \$79.99    |
| EPUVB75   | 75w  | 583996        | 2 lbs.      | \$111.99   |
| Sleeves   |      |               |             |            |
| EPUVS35   | 35w  | 747691        | 2 lbs.      | \$63.59    |
| EPUVS55   | 55w  | 254742        | 2 lbs.      | \$72.99    |
| EPUVS75   | 75w  | 366294        | 2 lbs.      | \$88.39    |
|           |      |               |             |            |



### **Ultima II Filters**

Ultima II Filters are superior to bead filters because of their patented Bio-Tube media which do not clump together like beads. No need for a blower for backwashing!

- Very easy to backwash never get your hands wet
- Unique media allows for high flow rates with minimal back pressure •
- Bury in ground (up to control head) for easy hiding when used as a pond filter

Patented Bio-Tube Filter media has an extremely high surface area (one cubic foot of media has 750 square feet of surface area) for maximum filtration. This lightweight, non-clogging media is seeded with natural bacteria for quick filter start up after installation.

All units ship factory direct and will incur a \$20 Aqua UV drop ship fee.

| Part #       | <sup>†</sup> Maximum<br>Pond Size (Gallons) | Maximum<br>Pounds of Fish | Maximum<br>gpm Flow | Inlet<br>Outlet Size | Filter Size<br>Height x Diameter | Stocking<br>Code | Ship<br>Weight (Ibs.) | List Price  | THEUSA           |
|--------------|---|---------------------------|---------------------|----------------------|----------------------------------|------------------|-----------------------|-------------|------------------|
| AA200        | 20,000                                      | 1225                      | 125                 | 2"                   | 48" x 31"                        | 72586603         | 190                   | \$3979.39 🛡 | MAP<br>PROTECTED |
| AA300        | 30,000                                      | 1750                      | 125                 | 2"                   | 53" x 36"                        | 43433232         | 270                   | \$5281.89 🛡 |                  |
| AA300S**     | 30,000                                      | 1750                      | 340                 | 3"                   | 40" x 49" x 31"                  | 24667641         | 290                   | \$7180.99 🛡 |                  |
| AA600S**     | 60,000                                      | 2400                      | 340                 | 3"                   | 46" x 55" x 37"                  | 86458394         | 345                   | \$9935.99 🛡 |                  |
| ** AA300S al | nd AA600S have 3" si                        | de mount control h        | eads                |                      |                                  |                  |                       |             | AA200            |

<sup>†</sup>Maximum pond size is for water garden applications which typically have a light fish load. Use "Maximum Pounds of Fish" column for aquaculture and fish holding systems where density of fish is much higher.

Industrial UV



• 3" inlet/outlet and stainless steel body

· 240 gpm maximum flow

Includes flow switch to shut off bulb in low • Service kit includes bulb, seals and sleeve flow situations

| Part #  | Description        | Stocking Code | Ship Weight     | List Price  |          |           |
|---------|--------------------|---------------|-----------------|-------------|----------|-----------|
| VIP43   | 115v industrial UV | 62778094      | 38, 14, 30 lbs. | \$4273.99 🛡 | MADE IN  | MAP       |
| VIP432  | 230v industrial UV | 82639127      | 38, 14, 38 lbs. | \$4060.19 🛡 | THE USA  | PROTECTER |
| VIP43SK | Service kit        | 4431799       | 5 lbs.          | \$664.29 🖤  | $\smile$ | v         |

### **Replacement Parts**

| BUIDS  |       |                  |                |               |
|--------|-------|------------------|----------------|---------------|
| Part # | Watts | Stocking<br>Code | Ship<br>Weight | List<br>Price |
| AUB8   | 8w    | 254852           | 1 lb.          | \$84.39 🛡     |
| AUB15  | 15w   | 956356           | 2 lbs.         | \$86.69 👹     |
| AUB25  | 25w   | 157783           | 2 lbs.         | \$88.89 🖤     |
| AUB40  | 40w   | 764991           | 2 lbs.         | \$99.99 🖤     |
| AUB57  | 57w   | 869289           | 2 lbs.         | \$106.59 🖤    |

| Sieeves |       | Ctooking         | Chin           | List      |
|---------|-------|------------------|----------------|-----------|
| Part #  | Watts | Stocking<br>Code | Ship<br>Weight | Price     |
| AUS8    | 8w    | 652061           | 1 lb.          | \$80.09 🛡 |
| AUS15   | 15w   | 252067           | 2 lbs.         | \$80.09 🛡 |
| AUS25   | 25w   | 256358           | 2 lbs.         | \$86.69 🛡 |
| AUS40   | 40w   | 763563           | 3 lbs.         | \$97.79 👹 |
| AUS57   | 57w   | 756351           | 2 lbs.         | \$86.69 🛡 |
| -       |       |                  |                |           |

| Transfomers |       | Stocking | Ship   | List       |
|-------------|-------|----------|--------|------------|
| Part #      | Watts | Code     | Weight | Price      |
| AUT8        | 8w    | 177997   | 3 lbs. | \$119.99 🛡 |
| AUT15       | 15w   | 980921   | 3 lbs. | \$124.49 🖤 |
| AUT25       | 25w   | 285213   | 3 lbs. | \$131.09 🖤 |
| AUT40       | 40w   | 7116992  | 4 lbs. | \$179.99 🖤 |
| AUT57       | 57w   | 4119854  | 7 lbs. | \$184.39 🛡 |



to

AA600S

EasyPro<sup>®</sup> offers one of the largest selections of pumps in the country. In addition to the many pages of pumps shown, we have hundreds of additional pumps available. We specialize in high volume pumps and can supply you with virtually any size pump you could ever need. Contact us for all your pumping needs. We are glad to help you size and select the proper pump for your application.

## Selecting The Right Pump



otal Dynamic Head

Head Pressure

Lnow Your Applicatio

Extending Pump Lir

It takes approximately 36 gallons per minute of flow to make a waterfall 1' wide x 1" deep (1" deep water is considered an average depth for residential applications). The first step in determining how much water you need is to multiply the width of the waterfall in feet x 36 = gallons per minute. This helps determine how much volume you need.



EasvPro

Example: A 3' wide waterfall would need 108 gallons per minute to be 1" thick.

Determine how much static head (vertical lift) there is from the surface of the pond to the top of the waterfall. On a small, simple waterfall the vertical lift is all you need, however on large applications you also need to factor in friction loss from the pipe as well as each fitting to get the total dynamic head (TDH). How to calculate friction loss is covered on page 105.

#### Static Head + Friction Loss = TDH

Knowing the water volume needed and the total dynamic head makes selecting a pump much easier. Start by looking at our chart on page 104. This chart lists all of our popular pumps on one page.

In the yellow columns on the right side of the chart — find the column of head closest to your application and follow that column down until you find a pump that delivers the gallons per minute (gpm) you need.

Selecting the correct pump for the job will increase the overall performance of the feature and decrease the frustration of frequent call backs and unhappy customers.

#### Unique application? Using an external pump? Have questions? Please do not hesitate to call.

Improper pump application is the leading cause of pump failure - we want to help you select the best pump for your application.

When calling, you will be asked for:

1. The flow rate needed (volume)

2. Length of pipe run and diameter of pipe

3. Static head 4. Voltage and phase of power available

### The single most important thing you can do to ensure long pump life, particularly on larger motors...

The life of any pump is directly related to the operating conditions it works under. One of the most common causes of premature pump failure is LOW head. Pumps are designed to work under a certain amount of load. In low head applications, not enough back pressure is put on the pump and it spins too freely. This causes the motors to run hot and shortens their life considerably.

In every plumbing system you should incorporate a valve somewhere in the discharge line. This valve can then be closed part way to simulate back pressure if not enough natural pressure is created.

How do you know if your pump has enough back pressure? The best way to test this is through the electrical draw of the motor. Every pump has a label on it which shows the amp draw of the motor. If you have too little back pressure then the amp draw will be high. As you close the valve on the discharge line and increase pressure the amp draw will go down.

By using a simple device like the "Kill-A-Watt" meter for 115 volt applications you can easily dial-in the amp draw of the motor. When you are done, the pump's electric draw should be equal to or less than the amp draw listed on the pump label. You are then within the safe operating range of the motor. For 230 volt motors you can have your electrician test the running amp draw for you or purchase a 230 volt amp meter from a local electrical supply store. Proper plumbing and adequate electrical supply are also critical in the life of a pump. Please visit our web site for more information.





## EasyPro Mag Drive Pumps

### **Tranquil Décor Mag Drive Pumps**

#### Perfect submersible pump for fountains and bubbler features

- Compact, energy efficient design
- Oil free, environmentally safe •
- Built in adjustable flow control
- 115 volts 60 Hz •
- One year warranty • MP295, MP425, MP575 have 1/2" female
- threaded outlet
- MP1000 has <sup>3</sup>/<sub>4</sub>" female threaded outlet



| rt#   | Maximum<br>gph                                      | Watts  | Barb Outlet<br>Sizes   | Cord<br>Length  | Maximum<br>Head   | Dimensions<br>(H x W x D)   | Case<br>Quantity  | Stocking<br>Code  | Ship<br>Weight   | List<br>Price   |
|-------|---|--|--|---|---|---|---|---|--|---|
| P85   | 85  | 2  | 1⁄2"   | 6'  | 26"   | 1.22" x 1.73" x 1.97"   | 6   | 211193  | 2 lbs.   | \$15.99   |
| P125  | 125   | 5  | 1⁄2"   | 6'  | 28"   | 2.01" x 1.61" x 2.36"   | 6   | 812593  | 2 lbs.   | \$17.99   |
| P155  | 155   | 5  | 1⁄2"   | 6'  | 37"   | 2.01" x 1.61" x 2.56"   | 6   | 613997  | 2 lbs.   | \$19.99   |
| P230  | 230   | 13   | 1⁄2"   | 13'   | 60"   | 2.60" x 2.01" x 2.95"   | 6   | 720991  | 2 lbs.   | \$29.99   |
| P295  | 295   | 17   | 1/2", 5/8", 3/4"   | 13'   | 60"   | 2.95" x 2.24" x 3.54"   | 6   | 136675  | 3 lbs.   | \$52.39   |
| P425  | 425   | 27   | 1⁄2", 5⁄8", 3⁄4"   | 13'   | 98"   | 3.35" x 2.68" x 4.02"   | 4   | 842901  | 3 lbs.   | \$61.29   |
| P575  | 575   | 44   | 1⁄2", 5⁄8", 3⁄4"   | 13'   | 98"   | 3.82" x 2.91" x 4.41"   | 4   | 151793  | 3 lbs.   | \$73.99   |
| P1000 | 1000  | 93   | 1⁄2", 3⁄4", 1"   | 13'   | 108"  | 4.53" x 3.27" x 5.20"   | 4   | 883992  | 4 lbs.   | \$119.99  |
|       | P85<br>P125<br>P155<br>P230<br>P295<br>P425<br>P575 | gph           p85         85           p125         125           p155         155           p230         230           p295         295           p425         425           p575         575 | gph         Watts           P85         85         2           P125         125         5           P155         155         5           P230         230         13           P295         295         17           P425         425         27           P575         575         44 | gph         Watts         Sizes           P85         85         2         ½"           P125         125         5         ½"           P155         155         5         ½"           P230         230         13         ½"           P295         295         17         ½", %", ¾"           P425         425         27         ½", %", ¾"           P575         575         44         ½", %", ¾" | gph         Watts         Sizes         Length           P85         85         2         ½"         6'           P125         125         5         ½"         6'           P155         155         5         ½"         6'           P230         230         13         ½"         13'           P295         295         17         ½", %", ¾"         13'           P425         425         27         ½", %", ¾"         13'           P575         575         44         ½", %", ¾"         13' | t #         gph         Watts         Sizes         Length         Head           P85         85         2         ½"         6'         26"           P125         125         5         ½"         6'         28"           P155         155         5         ½"         6'         37"           P230         230         13         ½"         13'         60"           P295         295         17         ½", %4", ¾"         13'         60"           P425         425         27         ½", %4", ¾"         13'         98"           P575         575         44         ½", %4", ¾"         13'         98" | t #         gph         Watts         Sizes         Length         Head         (H x W x D)           P85         85         2         ½"         6'         26"         1.22" x 1.73" x 1.97"           P125         125         5         ½"         6'         28"         2.01" x 1.61" x 2.36"           P155         155         5         ½"         6'         37"         2.01" x 1.61" x 2.56"           P230         230         13         ½"         13'         60"         2.60" x 2.01" x 2.95"           P295         295         17         ½", %i", ¾"         13'         60"         2.95" x 2.24" x 3.54"           P425         425         27         ½", %i", ¾"         13'         98"         3.35" x 2.68" x 4.02"           P575         575         44         ½", %i", ¾"         13'         98"         3.82" x 2.91" x 4.41" | t #         gph         Watts         Sizes         Length         Head         (H x W x D)         Quantity           P85         85         2         ½"         6'         26"         1.22" x 1.73" x 1.97"         6           P125         125         5         ½"         6'         28"         2.01" x 1.61" x 2.36"         6           P155         155         5         ½"         6'         37"         2.01" x 1.61" x 2.56"         6           P230         230         13         ½"         13'         60"         2.60" x 2.01" x 2.95"         6           P295         295         17         ½", %4", ¾4"         13'         60"         2.95" x 2.24" x 3.54"         6           P425         425         27         ½", %4", ¾4"         13'         98"         3.35" x 2.68" x 4.02"         4           P575         575         44         ½", %4", ¾4"         13'         98"         3.82" x 2.91" x 4.41"         4 | t#         gph         Watts         Sizes         Length         Head         (H x W x D)         Quantity         Code           P85         85         2         ½"         6'         26"         1.22" x 1.73" x 1.97"         6         211193           P125         125         5         ½"         6'         28"         2.01" x 1.61" x 2.36"         6         812593           P155         155         5         ½"         6'         37"         2.01" x 1.61" x 2.56"         6         613997           P230         230         13         ½"         13'         60"         2.60" x 2.01" x 2.95"         6         720991           P295         295         17         ½", %", ¾"         13'         60"         2.95" x 2.24" x 3.54"         6         136675           P425         425         27         ½", ¾", ¾"         13'         98"         3.35" x 2.68" x 4.02"         4         842901           P575         575         44         ½", ¾", ¾"         13'         98"         3.82" x 2.91" x 4.41"         4         151793 | t #         gph         Watts         Sizes         Length         Head         (H x W x D)         Quantity         Code         Weight           P85         85         2         ½"         6'         26"         1.22" x 1.73" x 1.97"         6         211193         2 lbs.           P125         125         5         ½"         6'         28"         2.01" x 1.61" x 2.36"         6         812593         2 lbs.           P155         155         5         ½"         6'         37"         2.01" x 1.61" x 2.56"         6         613997         2 lbs.           P230         230         13         ½"         13'         60"         2.60" x 2.01" x 2.95"         6         720991         2 lbs.           P295         295         17         ½", %", ¾"         13'         60"         2.95" x 2.24" x 3.54"         6         136675         3 lbs.           P425         425         27         ½", %", ¾"         13'         98"         3.35" x 2.68" x 4.02"         4         842901         3 lbs.           P575         575         44         ½", %", ¾"         13'         98"         3.82" x 2.91" x 4.41"         4         151793         3 lbs. |

## **Pump Pro-Tectors**

Protect against plugging by creating a large surface area around the pump

- Designed to fit all brands of small pumps
- Has a polyester filter media pad inside of a nylon mesh bag •
- Drawstring top with push button release keeps the top closed around the pump . yet makes for easy pump removal
- PP8 has an 8" diameter and 1" thick sidewalls allowing pumps up to 6" diameter
- PP12 has a 12" diameter and has 2" thick sidewalls allowing pumps up to 8" diameter



| Part # | Max. gph Flow | Case Quantity | Stocking Code | Ship Weight | List Price |                        |
|--------|---------------|---------------|---------------|-------------|------------|------------------------|
| PP8    | 1250          | 6             | 322495        | 2 lbs.      | \$29.99 🛡  |                        |
| PP12   | 2550          | 4             | 429991        | 3 lbs.      | \$39.99 🛡  | READY WITHEUSS COMPANY |

See our website for videos

### **Fountain Nozzles**

- Ideal for use with mag drive pumps
- · Diverter valve (below) required for installation
- 3/4" mpt for use with EP850 through EP1350 or pumps of similar size



### Diverter

Complete Set - EP3N

EP3N

Valve Set - EPD10 Includes diverter valve with 3/4" MPT inlet, 1/2" and 3/4" barbed adapters for tubing connection and a 51/2" extension pipe for use with nozzle of choice.

#### of EasyPro<sup>®</sup> Fountain Nozzles



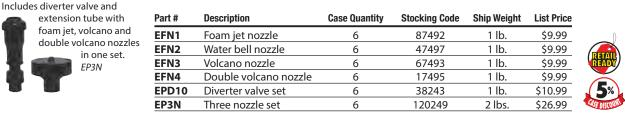


EFN1 (Swivel base)









## EASYPRO.CON



## EasyPro Mag Drive Pumps

EasyPro<sup>®</sup> Mag Drive pumps stand out from the crowd in features, benefits and durability. With sixteen models ranging from 200 gph to 9460 gph, EasyPro<sup>®</sup> offers a model for just about any need. For low head applications Mag Drive pumps are unbeatable and with few moving parts, their reliability is unsurpassed.

## **Pond & Water Feature Pumps**

The industry standard for smaller water features

- · Washable foam prefilter
- Free fountain nozzles with every pump. See chart below for details and page 95 for fountain pictures.



| Max.<br>Flow | Cord<br>Length   | Threaded<br>Outlet   | Stocking<br>Code   | Case<br>Qty.  | Ship<br>Weight   | List<br>Price   |  |
|--------------|--|--|--|---|--|---|--|
| 200 gph      | 12'  | 1/2"   | 233749   | 12  | 4 lbs.   | \$44.99 🛡   | D  |
| 400 gph      | 12'  | 1/2"   | 159994   | 12  | 4 lbs.   | \$79.99 🛡   |  |
| 600 gph      | 16'  | 1/2"   | 780995   | 6   | 6 lbs.   | \$107.99 🛡  | (RETAIL)<br>READY  |
| 850 gph      | 16'  | 3/4"   | 988342   | 6   | 7 lbs.   | \$117.79 🛡  |  |
| 1050 gph     | 16'  | 3/4"   | 6107923  | 6   | 7 lbs.   | \$143.89 🛡  | 5%   |
| 1350 gph     | 20'  | 3/4"   | 5142491  | 4   | 8 lbs.   | \$189.99 🖤  | CASE DISCOUNT  |
|              | Flow<br>200 gph<br>400 gph<br>600 gph<br>850 gph<br>1050 gph | Flow         Length           200 gph         12'           400 gph         12'           600 gph         16'           850 gph         16'           1050 gph         16' | Flow         Length         Outlet           200 gph         12'         1/2"           400 gph         12'         1/2"           600 gph         16'         1/2"           850 gph         16'         3/4"           1050 gph         16'         3/4" | Flow         Length         Outlet         Code           200 gph         12'         1/2"         233749           400 gph         12'         1/2"         159994           600 gph         16'         1/2"         780995           850 gph         16'         3/4"         988342           1050 gph         16'         3/4"         6107923 | Flow         Length         Outlet         Code         Qty.           200 gph         12'         1/2"         233749         12           400 gph         12'         1/2"         159994         12           600 gph         16'         1/2"         780995         6           850 gph         16'         3/4"         988342         6           1050 gph         16'         3/4"         6107923         6 | FlowLengthOutletCodeOty.Weight200 gph12'1/2"233749124 lbs.400 gph12'1/2"159994124 lbs.600 gph16'1/2"78099566 lbs.850 gph16'3/4"98834267 lbs.1050 gph16'3/4"610792367 lbs. | FlowLengthOutletCodeOty.WeightPrice200 gph12'1/2"233749124 lbs.\$44.99 •400 gph12'1/2"159994124 lbs.\$79.99 •600 gph16'1/2"78099566 lbs.\$107.99 •850 gph16'3/4"98834267 lbs.\$117.79 •1050 gph16'3/4"610792367 lbs.\$143.89 • |



EasyPro



EasyPro

## **Pond & Water Feature Pumps**

#### The industry standard for medium water features

- These larger pumps have screened inlet but no foam prefilter
- Purchase fountain nozzles separately on page 95

Three year warranty

| Part #  | Max.<br>Flow | Cord<br>Length | Threaded<br>Outlet | Stocking<br>Code | Case<br>Qty. | Ship<br>Weight | List<br>Price |                         |
|---------|--------------|----------------|--------------------|------------------|--------------|----------------|---------------|-------------------------|
| EP1750  | 1750 gph     | 20'            | 3/4"               | 8175494          | 12           | 8 lbs.         | \$233.99 🛡    |                         |
| EP2200  | 2200 gph     | 26'            | 1"                 | 6198527          | 12           | 11 lbs.        | \$264.69 🛡    | 5% MAP                  |
| EP3200N | 3200 gph     | 26'            | 1"                 | 7223495          | 6            | 15 lbs.        | \$297.99 🛡    | CASE DISCOUNT PROTECTED |

|         |       | MA   | G DR      | IVE P     | UMP        | PERF      | ORM. | ANC   | E DATA   |         |
|---------|-------|------|-----------|-----------|------------|-----------|------|-------|--|---------|
|         |       | Gall | ons per l | hour (gpl | h) flow at | feet of h | ead  | Max.  | Fountain   | FEATURE |
| Model   | Watts | 0'   | 3'        | 6'        | 9'         | 12'       | 15'  | Lift  | Nozzles  | SIZE    |
| EP200   | 17    | 200  | 160       | 48        | -          | -         | -    | 7'    | volcano, waterbell                                 | XS      |
| EP400   | 20    | 400  | 292       | 204       | 61         | -         | -    | 10'   | volcano, waterbell                                 | S       |
| EP600   | 35    | 600  | 452       | 310       | 93         | -         | -    | 12'   | volcano, waterbell, double volcano                 | S       |
| EP850   | 60    | 850  | 637       | 439       | 131        | -         | -    | 12'   | volcano, waterbell, double volcano                 | S       |
| EP1050  | 70    | 1050 | 892       | 740       | 518        | 232       | -    | 13.5' | volcano, waterbell, double volcano                 | S/M     |
| EP1350  | 90    | 1350 | 1215      | 1032      | 722        | 467       | -    | 15'   | volcano, double volcano,<br>waterbell, foaming jet | M       |
| EP1750  | 130   | 1750 | 1530      | 1150      | 915        | 782       | 463  | 20'   | -  | M       |
| EP2200  | 190   | 2200 | 1848      | 1478      | 1108       | 819       | 573  | 20'   | -  | L       |
| EP3200N | 195   | 3200 | 2720      | 2284      | 1598       | 878       | 474  | 20'   | -  | L       |





## EasyPro Mag Drive Pumps

EasyPro



### **Pond & Waterfall Pumps**

Asynchronous, mag drive pumps. Where power and efficiency meet!

- Seven models for all larger features •
- Very quiet and energy efficient •
- Fully submersible •
- No oil fish safe! •
- · Can be run vertically or horizontally

- Removable prefilter screen
- Epoxy filled 115v motors
- Two year warranty



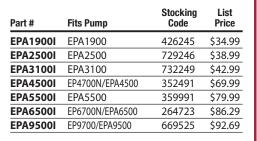
| Part #  | Max.<br>Flow | Cord<br>Length | Threaded<br>Outlet | Stocking<br>Code | Case<br>Qty. | Ship<br>Weight` | List<br>Price |               |
|---------|--------------|----------------|--------------------|------------------|--------------|-----------------|---------------|---------------|
| EPA1900 | 1922 gph     | 20'            | 1"                 | 2186143          | 2            | 8 lbs.          | \$248.19 🛡    | RETAIL        |
| EPA2500 | 2510 gph     | 20'            | 11⁄2"              | 4202498          | 2            | 9 lbs.          | \$269.99 🖱    |               |
| EPA3100 | 3120 gph     | 20'            | 11⁄2"              | 3224327          | 2            | 9 lbs.          | \$299.09 🛡    | 5%            |
| EPA4500 | 4620 gph     | 30'            | 2"                 | 8272476          | 2            | 18 lbs.         | \$363.29 👹    | CASE DISCOUNT |
| EPA5500 | 5360 gph     | 30'            | 2"                 | 7326024          | 2            | 18 lbs.         | \$434.69 🖱    |               |
| EPA6500 | 6760 gph     | 30'            | 2"                 | 8372829          | 2            | 19 lbs.         | \$497.09 🖱    | MAP           |
| EPA9500 | 9460 gph     | 30'            | 2"                 | 3490574          | 2            | 20 lbs.         | \$654.09 🛡    | •             |
|         |              |                |                    |                  |              |                 |               |               |



| ŀ       | HIGH VOLUME MAG DRIVE PUMP PERFORMANCE DATA |     |     |            |           |           |            |         |     |     |      |         |
|---------|---|-----|-----|------------|-----------|-----------|------------|---------|-----|-----|------|---------|
|         |   |     | G   | iallons pe | er minute | (gpm) flo | ow at feet | of head |     |     | Max. | FEATURE |
| Model   | Watts                                       | 0'  | 4'  | 8'         | 12'       | 16'       | 20'        | 24'     | 28' | 32' | Lift | SIZE    |
| EPA1900 | 175   | 32  | 25  | 15         | 3         | -         | -          | -       | -   | -   | 13'  | L       |
| EPA2500 | 200   | 42  | 34  | 25         | 16        | 5         | -          | -       | -   | -   | 18'  | L       |
| EPA3100 | 210   | 52  | 44  | 34         | 24        | 13        | -          | -       | -   | -   | 20'  | L       |
| EPA4500 | 400   | 77  | 71  | 65         | 57        | 48        | 37         | 17      | -   | -   | 26'  | XL      |
| EPA5500 | 420   | 89  | 81  | 72         | 63        | 53        | 41         | 23      | -   | -   | 26'  | XL      |
| EPA6500 | 490   | 113 | 102 | 90         | 78        | 63        | 44         | 18      | -   | -   | 26'  | XL      |
| EPA9500 | 710   | 158 | 133 | 112        | 93        | 75        | 58         | 39      | 17  | -   | 30'  | XL      |

#### **Replacement Impellers** Stocking

| Part #   | Fits Pump | Code   | Price   |
|----------|-----------|--------|---------|
| EP120I   | EP120     | 36741  | \$8.99  |
| EP200I   | EP200     | 26743  | \$8.99  |
| EP400I   | EP400     | 611475 | \$15.29 |
| EP600I   | EP600     | 612595 | \$16.79 |
| EP850I   | EP850     | 614245 | \$18.99 |
| EP1050I  | EP1050    | 620545 | \$27.39 |
| EP1350I  | EP1350    | 627825 | \$37.09 |
| EP1750I  | EP1750    | 328041 | \$37.39 |
| EP2200I  | EP2200    | 233143 | \$44.19 |
| EP3200I  | EP3200    | 645375 | \$60.49 |
| EP3200IN | EP3200N   | 745376 | \$60.49 |



# EPA45001

#### **Replacement Foam Filters**

| Part #  | Fits Pump   | Stocking<br>Code | List<br>Price |
|---------|-------------|------------------|---------------|
| EP120F  | Pump EP120  | 35241            | \$6.99        |
| EP200F  | Pump EP200  | 25993            | \$7.99        |
| EP400F  | Pump EP400  | 75994            | \$7.99        |
| EP600F  | Pump EP600  | 85995            | \$7.99        |
| EP850F  | Pump EP850  | 86744            | \$8.99        |
| EP1050F | Pump EP1050 | 36746            | \$8.99        |
| EP1350F | Pump EP1350 | 26749            | \$8.99        |







Liet



## Eco-<u>Clear Pumps</u>



## **Eco-Clear Submersible Pond Pumps**



EasyPro

### Our newest line of submersible mag drive pumps offers maximum power AND energy efficiency.

- Permanent magnet motor for high efficiency and continuous duty
- Epoxy sealed motor no oil to leak out! Safe for fish.
- Ceramic impeller provides high wear resistance and long life designed for passing debris up to 3/8" diameter
- Adjustable direction outlet includes 1", 1¼" or 1½" step barb fitting
- Available as a kit with EasyPro<sup>®</sup> Eco-Clear Pressurized Filters. See page 89.
- Variable flow model EPS4900VF available with external flow control module
- 30' power cord

Buy more and save! Save 5% when you buy a case of 4.















Powerful **Mag Drive** Pump

**Protective** Housing

Convenient Handle

**Multi-Step & PVC Fittings** 

Adjustable Outlet

2" Outlet for **Higher Flows** 

**Flow Control** (EPS4900VF Model)

### **ECO-CLEAR PUMP PERFORMANCE DATA\***

|           |                  |      | Gallons per hour (gph) flow at feet of head |      |      |      |      |     |     |     |          | COMPATIBLE       |
|-----------|------------------|------|---|------|------|------|------|-----|-----|-----|----------|------------------|
| Model     | <b>Max Watts</b> | 0'   | 3'  | 6'   | 9'   | 12'  | 15'  | 18' | 21' | 24' | Max Lift | ECO-CLEAR FILTER |
| EPS1300   | 55               | 1400 | 1125  | 710  | 430  | 150  | -    | -   | -   | -   | 14.5'    | EC1300 / EC1300U |
| EPS2500   | 87               | 2480 | 1680  | 1140 | 815  | 449  | 185  | -   | -   | -   | 16'      | EC2600 / EC2600U |
| EPS3700   | 150              | 3680 | 2900  | 2310 | 1815 | 1390 | 875  | 180 | -   | -   | 19'      | EC3900 / EC3900U |
| EPS4900   | 190              | 4850 | 4090  | 3215 | 2425 | 1800 | 1400 | 832 | 195 | -   | 22'      | -                |
| EPS4900VF | 190              | 4850 | 4090  | 3215 | 2425 | 1800 | 1400 | 832 | 195 | -   | 22'      | -                |

### **Three-Way Valve**

Splits the water flow so you can operate two features from a single pump.

1 1/4", 1 1/2", 2" inlet step barb

1", 1 1/4", 1 1/2" outlet step barb

Part # ECM3V **Stocking Code** 

723679



| Part #       | Watts    | Max. Flow<br>gph | Max.<br>Lift | Case<br>Quantity | Stocking<br>Code | Ship<br>Weight | List<br>Price | RETAIL    |
|--------------|----------|------------------|--------------|------------------|------------------|----------------|---------------|-----------|
| EPS1300      | 55       | 1400             | 14.5'        | 4                | 2156899          | 10 lbs.        | \$209.19 🛡    | READY     |
| EPS2500      | 87       | 2480             | 16'          | 4                | 3169194          | 10 lbs.        | \$225.59 🛡    |           |
| EPS3700      | 150      | 3680             | 19'          | 4                | 7217425          | 11 lbs.        | \$289.89 🛡    | 5%        |
| EPS4900      | 190      | 4850             | 22'          | 4                | 9243442          | 11 lbs.        | \$324.59 🛡    | ADE DISCO |
| EPS4900VF    | 190      | 4850             | 22'          | 4                | 9347392          | 13 lbs.        | \$463.19 🛡    | MAP       |
| *Performance | e data p | rovided for re   | eference c   | only and may     | vary slightly.   |                |               | PROTECTED |

#### **Replacement Impellers**

|                                  | Stocking  | List  |
|----------------------------------|---|---|
| Fits Pump                        | Code  | Price   |
| fits pump EPS1300                | 833741  | \$44.99   |
| fits pump EPS2500                | 735993  | \$47.99   |
| fits pump EPS3700                | 250249  | \$66.99   |
| fits pumps EPS4900 and EPS4900VF | 652495  | \$69.99   |
|                                  | fits pump EPS1300<br>fits pump EPS2500<br>fits pump EPS3700 | Fits Pump         Code           fits pump EPS1300         833741           fits pump EPS2500         735993           fits pump EPS3700         250249 |

0-448-3873  $\mathbf{H}(\mathbf{0})$ 

List Price

\$29.59





TLS1850

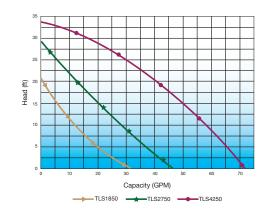
## Spirit Pond & Waterfall Pumps

### Waterfall pumps with Italian engineering — reliable and energy efficient with a unique design

- Triple sealed, 115 volt motors for maximum life span
- Oil-less design is fish and plant safe
- 16' power cords
- Can be run vertically or horizontally for compact applications
- 1<sup>1</sup>/<sub>4</sub>" female threaded outlet, 1<sup>1</sup>/<sub>4</sub>" x 1<sup>1</sup>/<sub>2</sub>" threaded elbow included
- Energy efficient direct drive pump



Can be run in vertical or horizontal applications



2 Year

Warranty

EasyPro Pumps

| Part #  | Maximum<br>gph | Watts | hp  | Amps | Maximum<br>Head | Dimensions<br>(H x W x D)   | Stocking<br>Code | Ship<br>Weight | List<br>Price | RETAIL    |
|---------|----------------|-------|-----|------|-----------------|---|------------------|----------------|---------------|-----------|
| TLS1850 | 1850           | 260   | 1/4 | 2.4  | 21'             | 10 <sup>1</sup> / <sub>2</sub> " x 5 <sup>1</sup> / <sub>2</sub> " x 6" | 2157494          | 11 lbs.        | \$209.99 🛡    |           |
| TLS2750 | 2750           | 370   | 1/3 | 3.4  | 29'             | 10 <sup>1</sup> /2" x 5 <sup>1</sup> /2" x 6"                           | 3187496          | 12 lbs.        | \$249.99 🛡    | MAP       |
| TLS4250 | 4250           | 820   | 1/2 | 7.6  | 33'             | 12" x 5 <sup>1</sup> / <sub>2</sub> " x 6"                              | 2247497          | 16 lbs.        | \$329.99 🛡    | PROTECTED |



ETP05N



### **Submersible Trash Pumps**

### This submersible trash pump handles sand, solids, leaves, algae and other debris up to 3/8" x 1" in size

- Great pond cleanout pumps
- 115v motors with 20' power cord and 2" fpt discharge

#### **Cleanout Package**

Includes 25' or 50' of roll-up hose and premium cam-lock . fittings to easily connect hose to pump

|          |                      |                                       |   |  |   |   |  |   |   | •   |
|----------|----------------------|---------------------------------------|---|--|---|---|--|---|---|---|
|          |                      |                                       | g   | pm @ fe  | et of hea   | d   |  | Stocking  | Ship  | List  |
| hp       | Amps                 | 5'                                    | 10'   | 15'  | 20'   | 25'   | 30'  | Code  | Weight  | Price   |
| 1/2      | 6.6                  | 57                                    | 53  | 46   | 39  | 23  | 6463647  | \$618.19 🛡  |   |   |
| 1        | 11.5                 | 95                                    | 87  | 78   | 72  | 63  | 57   | 3559797   | 34 lbs.   | \$746.39 🛡  |
| 25' roll | -up hose             | e for po                              | nd clea   | nouts  |   |   |  | 774993  | 7 lbs.  | \$99.99   |
| 50' roll | -up hose             | e for po                              | nd clea   | nouts  |   |   |  | 5123742   | 12 lbs.   | \$164.99  |
|          | 1/2<br>1<br>25' roll | 1/2 6.6<br>1 11.5<br>25' roll-up hose | 1/2         6.6         57           1         11.5         95           25' roll-up hose for point         50         50 | hp         Amps         5'         10'           1/2         6.6         57         53           1         11.5         95         87           25' roll-up hose for point clear | hp         Amps         5'         10'         15'           1/2         6.6         57         53         46 | hp         Amps         5'         10'         15'         20'           1/2         6.6         57         53         46         39           1         11.5         95         87         78         72           25' roll-up hose for pond cleanouts         50         50         50         50 | 1/2         6.6         57         53         46         39         32           1         11.5         95         87         78         72         63           25' roll-up hose for pond cleanouts | hp         Amps         5'         10'         15'         20'         25'         30'           1/2         6.6         57         53         46         39         32         23           1         11.5         95         87         78         72         63         57           25' roll-up hose for pond cleanouts         57         55         55         55         55         55 | hp         Amps         5'         10'         15'         20'         25'         30'         Code           1/2         6.6         57         53         46         39         32         23         6463647           1         11.5         95         87         78         72         63         57         3559797           25' roll-up hose for pond cleanouts         774993 | hp         Amps         5'         10'         15'         20'         25'         30'         Code         Weight           1/2         6.6         57         53         46         39         32         23         6463647         27 lbs.           1         11.5         95         87         78         72         63         57         3559797         34 lbs.           25' roll-up hose for pond cleanouts         774993         7 lbs. |

### An EasyPro® Favorite!

### **18 Month** Warranty





MAP

## EasyPro TH Pumps



Life Style Creations (MN)



## SERIES Over 90,000 TH Pumps Sold!

EasyPro

SUBMERSIBLE POND & WATERFA

SERIES

waterf

EasyP

## **Stainless Steel Pumps**

# Energy efficient, long lasting — great pumps for waterfalls and streams

The "TH Series" of pumps has proven to be a great choice for ponds, waterfalls, fountains and similar applications. Thousands of these pumps are in use throughout North America in a wide variety of continuous duty applications. Compact design is ideal for use in skimmers. One of the industry's best selling pumps.

- Rugged motor designed for long life, continuous duty operation; motor housing is corrosion-resistant stainless steel
- Low maintenance pump casing is made from abrasion-resistant, fiber reinforced plastic for maximum life
- Vortex design prevents clogging
- Built-in overload and overheat motor protection
- 2" female threaded outlet
- 20' power cords







### Refer to page 94 for tips to selecting the right pump for your job

| Part # | gph    | hp      | Amps/Volts         | 0'       | gpn<br>5' | n @ feet o<br>10' | of head<br>15' | 20'       | 25'   | Maximum<br>Head | Stocking<br>Code | Ship<br>Weight | List Price |
|--------|--------|---------|--------------------|----------|-----------|-------------------|----------------|-----------|-------|-----------------|------------------|----------------|------------|
| TH150  | 3100   | 1/4     | 2.6-3.1/115        | 52       | 46        | 35                | 23             | 10        | -     | 23'             | 1371993          | 19 lbs.        | \$495.99 🛡 |
| TH1502 | 3100   | 1/4     | 1.3-1.5/230        | 52       | 46        | 35                | 23             | 10        | -     | 23'             | 5374472          | 19 lbs.        | \$499.29 🛡 |
| TH250  | 4100   | 1/3     | 3.0-4.2/115        | 68       | 65        | 54                | 43             | 30        | 15    | 30'             | 6456071          | 22 lbs.        | \$608.09 🛡 |
| TH2502 | 4100   | 1/3     | 1.5-2.1/230        | 68       | 65        | 54                | 43             | 30        | 15    | 30'             | 7459145          | 22 lbs.        | \$612.19 🛡 |
| TH400  | 5100   | 1/2     | 3.7-6.0/115        | 85       | 83        | 73                | 60             | 46        | 34    | 36'             | 2527246          | 25 lbs.        | \$702.99 🖤 |
| TH4002 | 5100   | 1/2     | 1.8-3.0/230        | 85       | 83        | 73                | 60             | 46        | 34    | 36'             | 9530778          | 25 lbs.        | \$707.69 🛡 |
| TH750  | 6000   | 1       | 6.0-9.9/115        | 100      | 98        | 91                | 83             | 73        | 62    | 46'             | 2642595          | 28 lbs.        | \$856.79 🛡 |
| TH7502 | 6000   | 1       | 3.0-4.9/230        | 100      | 98        | 91                | 83             | 73        | 62    | 46'             | 7646872          | 28 lbs.        | \$862.49 🛡 |
| THPS   | Bottor | n scree | en for all sizes o | f TH pun | nps (fits | mid 20            | 09 mod         | lels & ne | ewer) | -               | 317842           | 1 lb.          | \$23.79 🖤  |

**THPS** Bottom screen for all sizes of TH pumps (fits mid 2009 models & newer)

## 115 Volt TH Pumps with 50' or 100' Cords

#### TH Pumps with 50' cord

| Part #   | Stocking<br>Code | Ship<br>Weight | List<br>Price |
|----------|------------------|----------------|---------------|
| TH150-50 | 1443995          | 22 lbs.        | \$591.99 🛡    |
| TH250-50 | 8525296          | 25 lbs.        | \$700.39 🛡    |
| TH400-50 | 3594071          | 28 lbs.        | \$792.09 🛡    |
| TH750-50 | 2751043          | 31 lbs.        | \$1001.39 🛡   |
|          |                  |                |               |

### TH Pumps with 100' cord

| Part #    | Stocking<br>Code | Ship<br>Weight | List<br>Price |
|-----------|------------------|----------------|---------------|
| TH150-100 | 5584694          | 28 lbs.        | \$779.59 🛡    |
| TH250-100 | 3665991          | 31 lbs.        | \$887.99 🛡    |
| TH400-100 | 9734772          | 34 lbs.        | \$979.69 🛡    |
| TH750-100 | 4931723          | 39 lbs.        | \$1242.29 🛡   |





## EasyPro TM & TB Pumps



### Perfect for streams and waterfalls

- Ideal for low to medium head waterfalls .
- Up to 17,500 gph flow
- . 3" outlets with 30' power cords and thermal overload protection
- Top quality Japanese double mechanical seals for maximum life
- High volume in a compact design allows for use in large skimmers



| Part #    | hp  | Maximum<br>Amps | Voltage | Maximum<br>gph | Maximum<br>gpm | Power<br>Cord | Outlet<br>Size | Stocking<br>Code | Ship<br>Weight | List Price  |           |
|-----------|-----|-----------------|---------|----------------|----------------|---------------|----------------|------------------|----------------|-------------|-----------|
| T dift in | 114 | Junpo           | Tonago  | 9911           | 90111          | 0010          | 0120           | 0000             | Hoight         | 210111100   |           |
| TM9500    | 1   | 10.9            | 115     | 9500           | 158            | 30'           | 3"             | 4814498          | 54 lbs.        | \$1085.99 🛡 | PROTECTED |
| TM9502    | 1   | 5.5             | 230     | 9500           | 158            | 30'           | 3"             | 6814494          | 54 lbs.        | \$1085.99 🛡 |           |
| TM13500   | 1.5 | 12              | 115     | 13500          | 225            | 30'           | 3"             | 7972823          | 63 lbs.        | \$1297.09 🛡 |           |
| TM13502   | 1.5 | 6               | 230     | 13500          | 225            | 30'           | 3"             | 9972821          | 63 lbs.        | \$1297.09 🛡 |           |
| TM17500   | 2   | 10              | 230     | 17500          | 290            | 30'           | 3"             | 41205242         | 74 lbs.        | \$1606.99 🛡 |           |

2 Year

Warranty

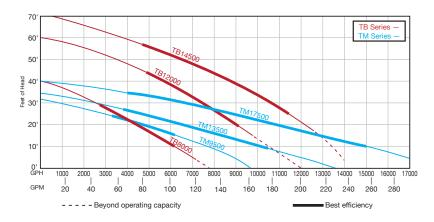


Smalls Landscaping (IN)



#### The best choice for water features above 20'

- 3" outlets with 20' power cords and thermal overload protection •
- Top quality Japanese double mechanical seals over 100,000 hour • life expectancy 2 Year
- 230 volt (1 hp available in 230v or 115v)
- Designed for use with higher head pressure
- Applications: A minimum of 20' head pressure required . for TB12000 and TB14500, use ball valve to create back pressure if system has less than 20' head pressure





|           |         |    | Maximum |         | Maximum | Maximum | Power | Outlet | Stocking | Ship    |             |
|-----------|---------|----|---------|---------|---------|---------|-------|--------|----------|---------|-------------|
|           | Part #  | hp | Amps    | Voltage | gph     | gpm     | Cord  | Size   | Code     | Weight  | List Price  |
| PROTECTED | TB8000  | 1  | 11      | 115     | 8000    | 133     | 20'   | 3"     | 1673422  | 43 lbs. | \$897.89 🖤  |
|           | TB8002  | 1  | 5.5     | 230     | 8000    | 133     | 20'   | 3"     | 6673425  | 43 lbs. | \$897.89 🛡  |
|           | TB12000 | 2  | 9.7     | 230     | 12000   | 200     | 20'   | 3"     | 11105425 | 68 lbs. | \$1473.89 🛡 |
|           | TB14500 | 3  | 14.5    | 230     | 14500   | 240     | 20'   | 3"     | 81226991 | 74 lbs. | \$1635.99 🛡 |

Warranty

## EASYPRO.COM



## Matala<sup>®</sup> Horizontal Skimmer Pumps

Horizontal design allows use in shallow water applications without overheating

gpm @ feet of head

14

93 91 90 84 68 51 29

60 46 24

10' 15' 20' 25'

59 45 30 11

2



Maximum Maximum

Amps

2.8

3.2

5.3

7.3

gph

3200

3900

4700

5600

Pumps

· Operates in horizontal or vertical position

- Vortex style intake reduces plugging
- Removable inlet screen prevent objects from plugging pump
- · Continuous duty rated motors

30'

- Energy efficient design reduces
- 115v motor with 2" outlets and

| nlet screen<br>plugging p | prevents larg<br>oump | ge             | Warranty      | / Č |       |
|---------------------------|-----------------------|----------------|---------------|-----|-------|
| luty rated n              | notors                |                |               |     |       |
| ent design r              | educes oper           | ating cost     | S             | 1   |       |
| ith 2" outle              | ets and 20' po        | ower cord      |               |     |       |
| Maximum<br>Head           | Stocking<br>Code      | Ship<br>Weight | List<br>Price |     | -10 - |
| 19'                       | 5371854               | 20 lbs.        | \$512.89 🛡    | MAP |       |
| 23'                       | 4391421               | 20 lbs.        | \$539.89 🛡    | •   |       |
| 30'                       | 7521992               | 27 lbs.        | \$719.99 🛡    |     |       |
| 0 =1                      |                       |                |               |     |       |
| 37'                       | 6750443               | 30 lbs.        | \$1035.09 🛡   |     |       |

2 Year



Part #

**MHP32** 

**MHP39** 

MHP47

MHP56

hp

1/5

1/3

1/2

1

### **High Volume Submersible Pumps**

These heavy duty, cast iron pumps are an economical choice for waterfalls. While these pumps are not as long lasting as Munro and EasyPro® Pumps, the high flow and low cost make them a popular choice for large waterfalls. They are the largest 115v submersible pumps we offer.

- All pumps available in 115v or 230v
- 30' power cords
- 3" discharge

0' 5'

64

78 71

54 48 34

One year warranty





|        |     |       |      |     | gpm @ feet of head |     |     |     |     | Maximum |           | Stocking | Ship     | List      |
|--------|-----|-------|------|-----|--------------------|-----|-----|-----|-----|---------|-----------|----------|----------|-----------|
| Part # | hp  | Volts | Amps | 5'  | 10'                | 15' | 20' | 25' | 30' | Head    | Discharge | Code     | Weight   | Price     |
| WQ75   | 3/4 | 115   | 11   | 178 | 152                | 120 | 60  | -   | -   | 23'     | 3"        | 7593806  | 100 lbs. | \$848.29  |
| WQ752  | 3/4 | 230   | 5.5  | 178 | 152                | 120 | 60  | -   | -   | 23'     | 3"        | 2593802  | 100 lbs. | \$848.29  |
| WQ100  | 1   | 115   | 13   | 195 | 176                | 150 | 66  | 17  | -   | 26'     | 3"        | 8648687  | 105 lbs. | \$926.69  |
| WQ1002 | 1   | 230   | 6.5  | 195 | 176                | 150 | 66  | 17  | -   | 26'     | 3"        | 1648684  | 105 lbs. | \$926.69  |
| WQ150  | 1.5 | 115   | 16   | 285 | 245                | 180 | 132 | 65  | 40  | 32'     | 3"        | 4723519  | 115 lbs. | \$1033.59 |
| WQ1502 | 1.5 | 230   | 8    | 285 | 245                | 180 | 132 | 65  | 40  | 32'     | 3"        | 9723517  | 115 lbs. | \$1033.59 |

5 Year Warranty/

### **Inline Flow Meter**

This inline flow meter allows for accurate and reliable flow rate measurement without sticking floats or paddle wheels.

- Great for filter systems and UVs, 95-98% accuracy •
- · Can be installed right next to tees or elbows in any position
- 2" model has integrated check valve
- 2" body is CPVC, 3" and 4" body are PVC .
- Fits schedule 40 or 80 pipe

| Part # | Description               | gpm     | Stocking Code | Ship Weight | List Price |
|--------|---------------------------|---------|---------------|-------------|------------|
| FMV20  | 2" Flow meter/check valve | 10-110  | 1143322       | 2 lbs.      | \$191.09   |
| FMV30  | 3" Flow meter             | 90-220  | 4374248       | 4 lbs.      | \$498.99   |
| FMV40  | 4" Flow meter             | 160-300 | 7395994       | 6 lbs.      | \$527.99   |



## **800-448-3873**



## Extreme Waterfall Pumps

# 

#### Industry leading performance, value & reliability

- Stainless steel pumps designed to run for years, internal water flow dissipates heat quickly allowing for longer life span
- High efficiency motors pump more water using less energy than most competitors
- 1/2 and 1 hp units are low head, high volume pumps — do not restrict piping or valve back these models
- 2 hp and larger are medium head pumps and can be valved as needed for desired flow
- 24' power cords on 2-5 hp, 30' power cords on 1/2 and 1 hp models



|        |     | Amps/    | Outlet   |     | gp  | m @ feet | t of head |     |     | Maximum | Ship    | List    |  |
|--------|-----|----------|----------|-----|-----|----------|-----------|-----|-----|---------|---------|---------|--|
| Part # | hp  | Volts    | Diameter | 2'  | 4'  | 6'       | 8'        | 10' | 12' | Head    | Weight  | Price   |  |
| MRP05  | 1/2 | 8.4/115  | 3"       | 185 | 180 | 151      | 139       | 115 | -   | 10'     | 55 lbs. | Call*** |  |
| MRP10  | 1   | 10.4/115 | 4"       | 278 | 255 | 237      | 215       | 192 | 160 | 13'     | 58 lbs. | Call*** |  |
| MRP102 | 1   | 5.2/230  | 4"       | 278 | 255 | 237      | 215       | 192 | 160 | 13'     | 58 lbs. | Call*** |  |

Recommended operation in shaded area

|                                      |    | Amps @    | Outlet   |     | gp  | m @ feet | t of head |     |     | Maximum | Ship     | List    |   |
|--------------------------------------|----|-----------|----------|-----|-----|----------|-----------|-----|-----|---------|----------|---------|---|
| Part #                               | hp | 230 Volts | Diameter | 15' | 20' | 30'      | 40'       | 50' | 60' | Head    | Weight   | Price   | _ |
| MRP20                                | 2  | 9         | 3"       | 175 | 155 | 125      | 89        | 48  | -   | 59'     | 95 lbs.  | Call*** |   |
| MRP30**                              | 3  | 13.4      | 4"       | 300 | 276 | 224      | 157       | 100 | 40  | 63'     | 103 lbs. | Call*** |   |
| MRP50**                              | 5* | 12.8      | 4"       | 360 | 344 | 291      | 238       | 181 | 125 | 84'     | 103 lbs. | Call*** |   |
| Recommended operation in shaded area |    |           |          |     |     |          |           |     |     |         |          |         | - |

\*5 hp is 230v, 3 phase power only

\*\*No built-in thermal protection. Fuse panel supplied locally and installed by licensed electrician is recommended.

\*\*\* Due to exteme volatility in the market, pumps are priced at the time of sale. Please inquire.



### Ideal for Low-Head, High-Flow Water Features

These high-volume, low-head pumps are truly in a class of their own! All Carry Pumps feature axial-flow lift for smooth, low-vibration, low-pressure operation.

### **Carry Pump Features**

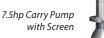
- Stainless steel motor housings and impellers
- Include 30' of power cord (longer lengths available)
- High density intake screens to prevent debris from plugging pump
- Single and Three Phase motor options
- Control panels with variety of options (required to operate all Carry Pumps)
- Prices start around \$2,000 for smaller pumps to nearly \$10,000 for larger units.

### Let us help you select the proper pump and plumbing for your project

Carry Pumps axial-flow units have no minimum head pressure unlike most submersible pumps. Their unique design makes them ideal for low-head applications. Wide, expansive waterfall systems require high flow rates to make an impact. These pumps create impressive waterfalls in commercial, golf course and high end residential applications.



### Powerful High Volume Submersible Pumps





## **Pump Selection Simplified**

As described on page 94, selecting a pump involves: 1) determine the flow needed: multiply width (in feet) x 36 gpm = flow needed in gpm 2) determine the head pressure in feet (total dynamic head, see page 105)

To find a pump go to the yellow box on the right side of this page. Find the feet of head column that is closest to your application (always round up to next column). Now scroll down that column looking for a pump that provides the gpm you determined you needed in step 1. If multiple pumps fit your application you can compare cost to operate, outlet size, etc. to finalize your selection.

| Submers  | Submersible Pumps |            |                       |            |               |          |            |            |              |           |                 |                 |                 |                 |          |        |            |
|--|-------------------|------------|-----------------------|------------|---------------|----------|------------|------------|--------------|-----------|-----------------|-----------------|-----------------|-----------------|----------|--------|------------|
|  |                   |            |                       |            | Cost for      | Outlet   | Cord       | Dime       | nsion        |           |                 | Flow Rate       | es (gpm) (      | @ feet o        |          |        | Max.       |
| Part#  | Pg #              | Нр         | Amps @                |            | 24 hrs**      | Size     | Length     |            | - J          | 5'        | 10'             | 15'             | 20'             | 25              | 5' ;     | -      | Head       |
| TLS1850*   | 99                | 1/4        | 2.4                   | 115        | 60¢           | 1.5"     | 16'        | 6"         | 10.5"        | 20        | 12              | 6               | 1               | -               |          |        | 21'        |
| TLS2750*   | 99                | 1/3        | 3.4                   | 115        | 84¢           | 1.5"     | 16'        | 6"         | 10.5"        | 36        | 28              | 20              | 13              | 6               |          |        | 29'        |
| TLS4250*   | 99                | 1/2        | 7.6                   | 115        | \$1.77        | 1.5"     | 16'        | 6"         | 12"          | 65        | 58              | 50              | 41              | 30              |          |        | 33'        |
| EPA4500  | 97                | N/R        | 3.4                   | 115        | \$0.86        | 2"       | 30'        | 13"        | 8"           | 70        | 61              | 51              | 37              | 9               |          |        | 26'        |
| EPA5500  | 97                | N/R        | 3.6                   | 115        | \$0.91        | 2"       | 30'        | 13"        | 8"           | 78        | 67              | 55              | 41              | 14              |          |        | 26'        |
| EPA6500  | 97                | N/R        | 4.2                   | 115        | \$1.06        | 2"       | 30'        | 13"        | 8"           | 99        | 84              | 67              | 44              | 1               |          |        | 26'        |
| EPA9500  | 97                | N/R        | 6.1                   | 115        | \$1.53        | 2"       | 30'        | 13"        | 8"           | 128       | 103             | 79              | 58              | 33              | 3        |        | 30'        |
| MHP32  | 102               | 1/5        | 2.8                   | 115        | 70¢           | 2"       | 20'        | 14"        | 7"           | 48        | 34              | 14              | -               | -               |          |        | 19'        |
| MHP39  | 102               | 1/3        | 3.2                   | 115        | 79¢           | 2"       | 20'        | 14"        | 7"           | 60        | 46              | 24              | 2               | -               |          |        | 23'        |
| MHP47  | 102               | 1/2        | 5.3                   | 115        | \$1.32        | 2"       | 20'        | 15"<br>16" | 7"<br>7"     | 71        | 59              | 45              | 30              | 1               |          |        | 30'        |
| MHP56  | 102               | 1          | 7.3                   | 115        | \$1.81        | 2"       | 20'        |            |              | 91        | 90              | 84              | 68              | 5               |          |        | 37'        |
| TH150*   | 100               | 1/4        | 2.6-3.1               | 115        | 72¢           | 2"<br>2" | 20'        | 10"        | 15"          | 46        | 35              | 23              | 10              | -               |          |        | 23'        |
| TH250*   | 100               | 1/3<br>1/2 | 3.0-4.2               | 115        | 99¢<br>\$1.39 | 2<br>2"  | 20'<br>20' | 10         | 15"<br>17.5" | 65        | <u>54</u><br>73 | 43<br>60        | 30<br>46        | 15              |          |        | 30'<br>36' |
| TH400*<br>TH750*   | 100               | 1/2        | 6.0-9.9               | 115<br>115 | \$1.39        | 2<br>2"  | 20         | 10         | 17.5         | 83<br>98  | <u>73</u><br>91 | 83              | 73              | 62              |          |        | 43'        |
| TM9500*  | 100               | 1          | 10.9                  | 115        | \$2.30        | ∠<br>3"  | 30'        | 10         | 17.5         | 142       | 127             | 108             | 81              | 50              |          |        | 45<br>31'  |
| TM9500*  | 101               | 1.5        | 10.9                  | 115        | \$2.70        | 3"       | 30'        | 12         | 21"          | 142       | 127             | 141             | 106             | 76              | -        |        | 34'        |
| TM15500*   | 101               | 2          | 12                    | 230        | \$4.96        | 3"       | 30'        | 12"        | 21"          | 275       | 250             | 215             | 183             | 14              | -        | -      | 40'        |
| TB8000*  | 101               | 1          | 10                    | 115        | \$2.73        | 3"       | 20'        | 11"        | 18"          | 116       | 101             | 90              | 73              | 58              |          |        | 40'        |
| TB12000*   | 101               | 2          | 9.7                   | 230        | \$4.81        | 3"       | 20'        | 12"        | 21"          | -         | -               | 165             | 150             | 13              |          |        | 60'        |
| TB12000*   | 101               | 3          | 14.5                  | 230        | \$7.20        | 3"       | 20'        | 12"        | 22.5"        | -         | -               | 211             | 203             | 19              |          |        | 72'        |
| ETP05N*  | 99                | 1/2        | 5.6                   | 115        | \$1.27        | 2"       | 20'        | 10"        | 13"          | 57        | 53              | 46              | 39              | 32              |          |        | 38'        |
| ETP10N*  | 99                | 1          | 12                    | 115        | \$2.98        | 2"       | 20'        | 10"        | 15"          | 95        | 87              | 78              | 72              | 63              |          |        | 57'        |
| WQ75   | 102               | 3/4        | 11                    | 115        | \$2.73        | 3"       | 33'        | 15"        | 21"          | 178       | 152             | 120             | 60              | -               |          |        | 23'        |
| WQ100  | 102               | 1          | 13                    | 115        | \$3.23        | 3"       | 33'        | 15"        | 21"          | 195       | 176             | 150             | 66              | 17              | 7        |        | 26'        |
| WQ150  | 102               | 1-1/2      | 16                    | 115        | \$3.97        | 3"       | 33'        | 15"        | 21"          | 285       | 245             | 180             | 132             | 6               |          |        | 32'        |
| External   | Low               | Hoad       |                       | nc         |               |          |            |            |              |           | Flow Do         | haa (amm)       | @ faat a        | fhood           |          |        |            |
| Part#  | Pg #              | Am         |                       |            | ost - 24 hrs* | * Outle  | et Size 🛛  | Cord Lengt | h 5'         | 10        |                 |                 | @ feet o<br>20' | 25'             | 30'      | Max. H | lead       |
| EX3600*  | 108               | 1.4        |                       |            | \$0.34        |          | .5"        | 8'         | 52           | 34        |                 |                 | -               | -               | -        | 12     |            |
| EX4500*  | 108               | 2.7        |                       |            | \$0.67        |          | .5"        | 8'         | 67           | 56        |                 |                 | 15              | -               | -        | 21     |            |
| EX6100*  | 108               | 3.         |                       |            | \$0.77        |          | .5"        | 8'         | 92           | 79        |                 |                 | 10              | -               | -        | 23     |            |
| EX8800*  | 108               | 4.4        |                       |            | \$0.99        |          | 2"         | 8'         | 120          | 10        |                 | -               | 18              | -               | -        | 22     |            |
| EXP3200*   | 109               | 2.7        |                       |            | \$0.69        |          | 2"         | 8'         | 42           | 27        | -               |                 | -               | -               | -        | 15     |            |
| EXP5000*   | 109               | 3.3        |                       |            | \$0.84        |          | 2"         | 8'         | 72           | 57        | ′ <u>3</u>      | 8               | -               | -               | -        | 18     |            |
| EXP6800*   | 109               | 3.9        | ) 11                  | 15         | \$0.97        | 2        | 2"         | 8'         | 96           | 80        | ) 5             | 2               | -               | -               | -        | 19     |            |
| EXP7800*   | 109               | 5.0        | ) 11                  | 5          | \$1.24        | 2        | 2"         | 8'         | 118          | 10        | 1 8             | 1 5             | 54              | -               | -        | 24     |            |
| External High Head Pumps Flow Rates (gpm) @ feet of head |                   |            |                       |            |               |          |            |            |              |           |                 |                 |                 |                 |          |        |            |
| Part#  | Pg #              | Am         |                       | -          | ost - 24 hrs* | * Outle  | et Size 🛛  | Cord Lenat | h 10'        | 20'       | 30 <sup>1</sup> | 40 <sup>1</sup> | 50 <sup>1</sup> | 60 <sup>1</sup> | 70'      | Max. H | heal       |
| EX8500*  | 108               | 5.4        |                       |            | \$2.68        |          | .5"        | 8'         | -            | 116       | 100             | 80              | 51              |                 |          | 55     |            |
| EX11000*   | 108               | 8.6        |                       |            | \$4.27        |          | .5"        | 8'         | -            | -         | 143             | 125             | 106             | 80              | 33       | 72     |            |
| EXP6000HP*   | 109               | 8.7        |                       |            | \$4.32        |          | 2"         | 8'         | -            | 84        | 72              | 59              | 38              | -               | -        | 60     |            |
| EX11200*   | 108               | 9.6        |                       |            | \$4.77        |          | 2"         | 8'         | -            | -         | -               | 138             | 122             | 102             | 75       | 80     |            |
| EX13200*   | 108               | 11.        |                       |            | \$5.71        |          | 2"         | 8'         | -            | -         | -               | 175             | 150             | 141             | 117      | 80     |            |
| GV50S*   | 107               | 6.5        |                       |            | \$1.61        |          | .5"        | 6'         | 55           | 46        | 35              | 21              | 9               | -               | -        | 55     |            |
| GV75S*   | 107               | 8.8        |                       |            | \$2.19        |          | .5"        | 6'         | 71           | 65        | 56              | 42              | 21              | 2               | -        | 60     |            |
| GV100S*  | 107               | 12         |                       |            | \$2.48        |          | .5"        | 6'         | 89           | 85        | 77              | 66              | 52              | 30              | -        | 68     |            |
| GV100*   | 107               | 12         |                       |            | \$2.98        |          | .5"        | 6'         | 117          | 106       | 86              | 50              | -               | -               | -        | 47     |            |
| GV150*   | 107               | 16         |                       |            | \$3.97        |          | .5"        | 6'         | 140          | 129       | 116             | 96              | 37              | -               | -        | 58     | <u></u>    |
|  | *Indicat          | es Easyl   | Pro <sup>®</sup> bran | d pump     | os **Calcu    | ated at  | .09¢ pe    | r kilowatt | hour, act    | ual costs | may var         | y, for con      | nparison        | purpos          | ses only |        |            |
|  |                   |            |                       |            |               |          |            |            |              |           |                 |                 |                 |                 |          |        |            |



#### PRO-TIP PVC Pipe: Friction Loss (in feet of head) per 100' of Pipe

Feet of head is typically measured in terms of vertical lift. However, the diameter and length of pipe can have a significant effect on the performance of the pump as well, especially if the pipe diameter is too small. A pump must have the power to not only push the water up to the vertical height of the waterfall, but to also overcome the friction loss created by the pipe. Total Dynamic Head is the feet of head (lift) added to the friction loss created by the pipe. In most small ponds with short pipe runs friction loss is not typically a problem. However, in a feature with long streams or high flow rates, friction loss can have a big impact on the performance of the pump. To determine the Total Dynamic Head you would add the feet of head and the friction loss. The chart at the right lists the feet of head equivalent created by flow and pipe diameter. (Figures based on 100' pipe.)

#### Example

We are pumping 70 gpm (4200 gph). The chart shows that 70 gpm through 100' of 2" pipe equals 7.76' of head while a 3" pipe only equals 1.13' of head. If your waterfall is 10' high and 100' away, you will have a total head of 17.76' using 2" pipe but only 11.13' using 3" pipe.

- 10.00' Vertical Lift
- + 1.13' Friction Loss + 7.76' Friction Loss

10.00' Vertical Lift

= 17.76' Total Dynamic Head = 11.13'Total Dynamic Head

| gpm  | gph    | 1"    | 1¼"   | 11⁄2" | 2"    | 3"    | 4"   | 6"   | 8"   | 10"  |
|------|--------|-------|-------|-------|-------|-------|------|------|------|------|
| 20   | 1,200  | 21.75 | 5.59  | 2.61  | .76   | .11   |      |      |      |      |
| 30   | 1,800  |       | 11.85 | 5.53  | 1.62  | .23   |      |      |      |      |
| 40   | 2,400  |       | 20.18 | 9.43  | 2.75  | .40   | .12  |      |      |      |
| 50   | 3,000  |       |       | 10.51 | 4.25  | .66   | .17  |      |      |      |
| 60   | 3,600  |       |       | 19.98 | 5.84  | .85   | .25  |      |      |      |
| 70   | 4,200  |       |       |       | 7.76  | 1.13  | .33  |      |      |      |
| 80   | 4,800  |       |       |       | 9.94  | 1.44  | .41  |      |      |      |
| 90   | 5,400  |       |       |       | 12.37 | 1.80  | .52  |      |      |      |
| 100  | 6,000  |       |       |       | 15.03 | 2.18  | .63  | .08  |      |      |
| 125  | 7,500  |       |       |       |       | 3.31  | .95  | .13  |      |      |
| 150  | 9,000  |       |       |       |       | 4.63  | 1.33 | .18  |      |      |
| 175  | 10,500 |       |       |       |       | 6.16  | 1.78 | .23  |      |      |
| 200  | 12,000 |       |       |       |       | 7.88  | 2.07 | .30  |      |      |
| 250  | 15,000 |       |       |       |       | 11.93 | 3.16 | .45  | .12  |      |
| 300  | 18,000 |       |       |       |       |       | 4.45 | .63  | .17  |      |
| 350  | 21,000 |       |       |       |       |       | 5.87 | .84  | .22  |      |
| 400  | 24,000 |       |       |       |       |       | 7.52 | 1.08 | .28  |      |
| 500  | 30,000 |       |       |       |       |       |      | 1.66 | .42  | .14  |
| 600  | 36,000 |       |       |       |       |       |      | 2.35 | .59  | .19  |
| 700  | 42,000 |       |       |       |       |       |      | 3.65 | .79  | .26  |
| 800  | 48,000 |       |       |       |       |       |      |      | 1.02 | .33  |
| 900  | 54,000 |       |       |       |       |       |      |      | 1.27 | .41  |
| 1000 | 60,000 |       |       |       |       |       |      |      | 2.15 | .50  |
| 1250 | 75,000 |       |       |       |       |       |      |      | 2.20 | .73  |
| 1500 | 90,000 |       |       |       |       |       |      |      | 3.07 | 1.01 |

#### QUESTIONS? Give one of our technical advisors a call and we'll walk you through it!


#### **Pipe Comparison**

Many people mistakenly think that there really isn't much difference between (for example) 11/2" and 2" pipe or between 3" to 4" pipe.

The chart to the right shows how many square inches of surface area are on the inside of flexible PVC pipe.

| Pipe Size (diameter) | Square Inches of Surface Area |
|----------------------|-------------------------------|
| 1"                   | .79                           |
| 11⁄2"                | 1.77                          |
| 2"                   | 3.14                          |
| 3"                   | 7.07                          |
| 4"                   | 12.57                         |
| 6"                   | 28.27                         |
| 8"                   | 50.26                         |

difference between 11/2" and 2" pipe almost 80% more space! This shows why using the correct size pipe is important to the output of your pump.



<u>P</u>umps

### Low Water Pump Shut-Offs

Low water shut off switches for submersible pumps — prevents costly damage to water cooled motors!



#### **Tether Style Shut Off Switches**

Prevent costly motor damage to submersible pumps from low water with these tether style float switches.

- Ideal for pumps used in skimmers!
- Easy to install, plug in connection eliminates electrical wiring.
- 15' long power cable
- Maximum amps 13

| Part # | Description     | Stocking<br>Code | Ship<br>Weight | List<br>Price |
|--------|-----------------|------------------|----------------|---------------|
| LGS1   | 115 volt switch | 966391           | 2 lbs.         | \$82.99       |
| LGS2   | 230 volt switch | 566396           | 2 lbs.         | \$82.99       |



### **Diaphragm Style** Shut Off Switches

115 or 230 volt

Diaphragm switches are ideal for use in tight spaces where the tether style switches would be too big.

- · Maximum amp load -10 amps
- 115v has plug in style connections and 10' power cord, 230v has pigtail wiring and 8' power cord

| Part # | Description     | Stocking<br>Code | Ship<br>Weight | List<br>Price |
|--------|-----------------|------------------|----------------|---------------|
| LGS3   | 115 volt switch | 769598           | 3 lbs.         | \$86.99       |
| LGS4   | 230 volt switch | 469596           | 3 lbs.         | \$86.99       |

## EASYPRO.COM (105)



EasyPro<sup>®</sup> offers a variety of external pumps in both non-priming and self-priming styles. External pumps offer several advantages over submersible pumps including reduced energy costs and longer average life span.

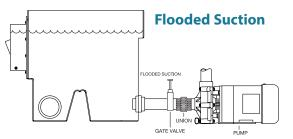
**Non-priming pumps** are best used in flooded suction applications. This means the pump sits below the water level it is pumping. Examples would be alongside of a fish tank or in a pump chamber buried alongside of a pond. These pumps can sit above the water level, however, a check valve must be used on the end of the suction line to keep the pump primed.

**Self-priming pumps** have the capability of purging some air from the suction line and priming themselves (after filling the pump with water the first time). These pumps can sit above the water level without a check valve in the suction line, however, using a check valve speeds up the priming process and ensures a quick flow when the pump is plugged in.

See comparison chart (page 104) of our most popular external pumps. Use this chart to help select which pump is best for your application. Start by finding the feet of head column on the right side of the chart. Look down the numbers under the feet of head in your application to find a pump that provides the amount of water needed.

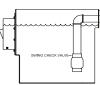


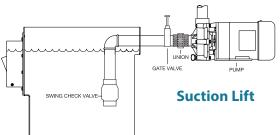
Proper plumbing selection and set up is important when choosing to use an external pump. Below are some ways to set up an external pump with a skimmer. There are limits to how high a pump can be placed in a suction lift set up. Each pump is different, but these general layouts show how an external pump can be used. There are two basic set ups with an external pump: flooded suction or suction lift.



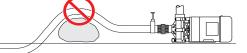
A flooded suction set up is where the pump is situated below the water level and the water flows by gravity to the pump.







A *suction lift* set up is where the pump is located above the water level. "Suction lift" is a technical term for this set up, it does not mean that the pump acts like a vacuum cleaner.



Never create a high spot between pump and skimmer/pond, it will create an air lock in the line and your system will not work correctly.



See easypro.com for more information on selecting the right pump



EasvPro



## External Pumps



### **Medium Head External Pumps**

### If you are looking for great quality and an affordable price point, look no further!

- UL listed, 115v energy efficient motors with 6' power cords on all models
- · Strainer basket with clear lid for easy inspection
- Safety rated for pool use
- Two year warranty
- GV100 and GV150 have horizontal/vertical discharge in one assembly
- 11/2" fpt inlet/outlet with free unions on GV50S, GV75S and GV100S
- 11/2" slip PVC inlet/outlet with free unions on GV100 and GV150

### All pumps performance tested before leaving factory

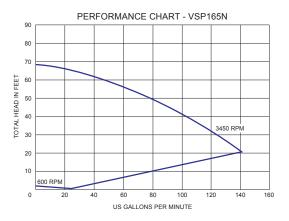


|        |     | 115v | Self    |     | gpm | ı @ feet of h | nead |     | Max. | Stocking | Ship    | List       |            |
|--------|-----|------|---------|-----|-----|---------------|------|-----|------|----------|---------|------------|------------|
| Part # | hp  | Amps | Priming | 10' | 20' | 30'           | 40'  | 50' | Head | Code     | Weight  | Price      |            |
| GV50S  | 1/2 | 6.5  | Yes     | 55  | 46  | 35            | 21   | 9   | 55'  | 6392552  | 20 lbs. | \$490.69 🛡 | MAP        |
| GV75S  | 3/4 | 8.8  | Yes     | 71  | 65  | 56            | 42   | 21  | 60'  | 1399357  | 21 lbs. | \$499.19 🛡 | PROTECTED  |
| GV100S | 1   | 12   | Yes     | 89  | 85  | 77            | 66   | 52  | 68'  | 2448232  | 23 lbs. | \$560.29 🛡 |            |
| GV100  | 1   | 12   | No      | 117 | 106 | 86            | 50   | -   | 47'  | 9418954  | 33 lbs. | \$523.69 🛡 | ASSEMBLED  |
| GV150  | 1.5 | 16   | No      | 140 | 129 | 116           | 96   | 37  | 58'  | 5548638  | 34 lbs. | \$685.79 🛡 | IN THE USA |

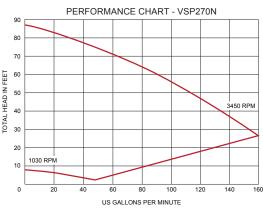
## Variable Speed Pumps

### Allows user to speed up or slow down motor for maximum energy savings

- Unique design allows motor to operate at various rpms
- · Easy to use digital keypad allows for single programming
- · Not self priming, use with check valve or flooded suction
- Free Unions Included!
- No power cord set up to be hard wired •
- Safety rated for pool use
- Totally enclosed, fan cooled motors, no weather protection needed
- VSP165N 115/230 volt single phase power input
- VSP270N 230 volt single phase power input
- Two year warranty







| Part #  | Max. hp | Max.230v Amp | Inlet/Outlet | Max. Flow (gph) | Max. Head (ft) | Stocking Code | Ship Weight | List Price |            |
|---------|---------|--------------|--------------|-----------------|----------------|---------------|-------------|------------|------------|
| VSP165N | 1.65    | 6.8*         | 2"           | 8,400           | 68'            | 81085757      | 28 lbs.     | \$1324.09  | ASSEMBLED  |
| VSP270N | 2.70    | 11.1*        | 2"           | 9,600           | 87'            | 21744308      | 55 lbs.     | \$2127.19  | IN THE USA |

\* Actual amp draw will depend on operating rpm speed

## EASYPRO.COM

## Exter<u>nal Pumps</u>



**Operation!** 



EX6100

### **External Low Head Pumps**

Ideal for koi ponds, external filters and low head water falls, these reliable pumps are a great value!

- Continuous duty, weatherproof motors can be used outdoors without additional protection from weather
- 8' power cord included
- Not self-priming use in flooded suction applications or with check valve on suction line to maintain prime
- All sizes (except EX3600) have dual voltage motors, pumps are shipped 115v but can easily be field changed to 230v

|        | Max. Flow |       | Max. Amps | Inlet/ | g   | pm @ fe | et of hea | nd  | Max. |           | Stocking | Ship    |            |            |
|--------|-----------|-------|-----------|--------|-----|---------|-----------|-----|------|-----------|----------|---------|------------|------------|
| Part # | gph       | Watts | 115v      | Outlet | 5'  | 10'     | 15'       | 20' | Head | Warranty  | Code     | Weight  | List Price |            |
| EX3600 | 3600      | 139   | 1.4       | 2"/1½" | 52  | 34      | -         | -   | 12'  | 18 months | 8417897  | 21 lbs. | \$557.19 🛡 | ASSEMBLED  |
| EX4500 | 4500      | 252   | 2.7       | 11⁄2"  | 67  | 56      | 41        | 15  | 21'  | 18 months | 5437242  | 25 lbs. | \$582.99 🛡 | IN THE USA |
| EX6100 | 6100      | 366   | 3.1       | 11⁄2"  | 92  | 79      | 65        | 40  | 23'  | 18 months | 1452629  | 25 lbs. | \$603.49 🛡 |            |
| EX8800 | 8200      | 449   | 4.4       | 2"     | 120 | 103     | 84        | 48  | 22'  | 3 years   | 2725623  | 32 lbs. | \$967.49 🛡 | PROTECTED  |
|        |           |       |           |        |     |         |           |     |      |           |          |         |            |            |



### **External High Head Pumps**

The perfect choice for tall waterfalls, fountain nozzles and long or restrictive plumbing applications

- Continuous duty, weatherproof motors can be used outdoors without additional protection from weather, 8' power cord included
- Not self-priming use in flooded suction applications or with check valve on suction line to maintain prime
- EX8500 and EX11000 have dual voltage motors, pumps are shipped 230v but can easily be field changed to 115v
- EX11200 and EX13200 are 230v only



|         | Maximum  |       | Maximum   | Inlet/ |     | gp  | m @ fe | et of he | ead |     | Maximum | 1        | Stocking | Ship    |             |
|---------|----------|-------|-----------|--------|-----|-----|--------|----------|-----|-----|---------|----------|----------|---------|-------------|
| Part #  | Flow gph | Watts | Amps 230v | Outlet | 20' | 30' | 40'    | 50'      | 60' | 70' | Head    | Warranty | Code     | Weight  | List Price  |
| EX8500  | 8500     | 1385  | 5.4       | 11⁄2"  | 116 | 100 | 80     | 51       | -   | -   | 55'     | 3 years  | 6835791  | 50 lbs. | \$1114.39 🛡 |
| EX11000 | 11000    | 2056  | 8.6       | 11⁄2"  | -   | 143 | 125    | 106      | 80  | 33  | 72'     | 3 years  | 4935242  | 53 lbs. | \$1246.99 🛡 |
| EX11200 | 11200    | 2162  | 9.6       | 2"     | -   | -   | 138    | 122      | 102 | 75  | 80'     | 3 years  | 81019924 | 63 lbs. | \$1359.89 🖱 |
| EX13200 | 13200    | 2595  | 11.5      | 2"     | -   | -   | 175    | 150      | 141 | 117 | 80'     | 3 years  | 31069572 | 68 lbs. | \$1426.09 🖤 |

• Use as a prefilter before the pump

· Can be used with other brand pumps

2" slip half union on both for inlet

plumbing from pond

## **Optional Strainer Baskets for EX Pumps**



- Clear lids for easy inspection
  - Includes unions on inlet/outlet for easy removal of pump



Removable strainer basket

| Part # | Size       | Pump Connection | Stocking Code | Ship Weight | List Price |
|--------|------------|-----------------|---------------|-------------|------------|
| EXS901 | 90 cu. in. | 1½" mpt         | 7110778       | 5 lbs.      | \$147.69 🖤 |
| EXS902 | 90 cu. in. | 2" mpt          | 2110774       | 5 lbs.      | \$147.69 🛡 |

# INCE1970 Self-Priming External Pumps

# **EXP Series - The all-in-one!**

The EXP Series integrates a basket-type pre-filter and self-priming capabilities into one efficient package for trouble free operation. An internal diffuser allows for displacement of trapped air, allowing the pump to continue moving water for a short period of time, even when there is some air in the line. This provides a small cushion of comfort to the owners should the water level drop below the intake point.

- · Rugged, weatherproof motors are energy efficient and long lasting
- Integrated 90 cubic inch strainer basket helps protect the internal rotating parts of the pump from damage due to external debris
- · Simple cover allows for quick cleaning and replacement.
- Very guiet operation. Motor is totally enclosed and fan cooled for durability.
- Dual voltage: supplied with 8 foot, 115 volt power cord that can easily be field changed to 230 volt.
- Includes free 2" inlet/outlet unions

EasyPro<sup>®</sup>

3 year limited warranty

### **EXP Self-Priming, Low Head External Pumps**

- Dual voltage motors with 8' power cord, pumps are shipped 115v but can easily be field changed to 230v
- · Very quiet operation.



| Part #  | Maximum<br>Flow gph | Maximum<br>Watts | Maximum<br>Amps 115v | Inlet/<br>Outlet | g<br>5' | pm @ f<br>10' | eet of l<br>15' | nead<br>20' | Maximum<br>Head | Stocking<br>Code | Ship<br>Weight | List<br>Price |            |
|---------|---------------------|------------------|----------------------|------------------|---------|---------------|-----------------|-------------|-----------------|------------------|----------------|---------------|------------|
| EXP3200 | 3200                | 228              | 2.68                 | 2"               | 42      | 27            | -               | -           | 15'             | 2921821          | 53 lbs.        | \$1229.09 🛡   | ASSEMBLED  |
| EXP5000 | 5000                | 310              | 3.27                 | 2"               | 72      | 57            | 38              | -           | 18'             | 4962629          | 53 lbs.        | \$1283.49 🛡   | IN THE USA |
| EXP6800 | 6800                | 369              | 3.93                 | 2"               | 96      | 80            | 52              | -           | 19'             | 9989243          | 58 lbs.        | \$1318.99 🛡   | MAP        |
| EXP7800 | 7800                | 504              | 5.02                 | 2"               | 118     | 101           | 81              | 54          | 24'             | 51010472         | 58 lbs.        | \$1347.29 🛡   | PROTECTED  |

### EXP Self-Priming, High Head External Pumps

- · Powerful, continuous duty motors
- Ideal for formal fountains and other applications needing high pressure
- All sizes have dual voltage motors with 8' power cord, pumps are shipped 230v but can easily be field changed to 115v

|           | Maximum  | Maximum | Maximum   | Inlet/ |     | gpm | @ fee | t of he    | ad  |     | Maximum | Stocking | Ship    | List        | ASSEMBLED<br>W THE USA |
|-----------|----------|---------|-----------|--------|-----|-----|-------|------------|-----|-----|---------|----------|---------|-------------|------------------------|
| Part #    | Flow gph | Watts   | Amps 230v | Outlet | 20' | 30' | 40'   | <b>50'</b> | 60' | 70' | Head    | Code     | Weight  | Price       |                        |
| EXP6000HP | 6000     | 1418    | 8.74      | 2"     | 84  | 72  | 59    | 38         | -   | -   | 60'     | 61097323 | 63 lbs. | \$1463.09 🛡 | MAP                    |

2 Year Warrant

# Self Priming, External Pumps

### These pumps offer higher flow rates and higher head pressures

They are ideal for medium flow, medium head applications where the safety of an external pump and the convenience of a self primer are desired.

- Self priming will prime up to 5' above water level
- 3" inlet/outlet unions included
- Extra large strainer basket reduces cleaning frequency
- Very quiet motors open drip proof design does require protection from weather
- PCA75 is dual voltage and can be field changed to 230v 1.5, 3 and 5 hp are 208-230 volt only



|            |        |     | Maximum  | Maximum    | Inlet/ |     | g   | pm @ fe | et of h | ead |     | Maximun | Stocking | Ship    | List        |
|------------|--------|-----|----------|------------|--------|-----|-----|---------|---------|-----|-----|---------|----------|---------|-------------|
|            | Part # | hp  | Flow gph | Amps/Volts | Outlet | 0'  | 10' | 20'     | 30'     | 40' | 50' | Head    | Code     | Weight  | Price       |
| ASSEMBLED  | PCA75  | 3/4 | 10680    | 11/115v    | 3"     | 183 | 161 | 129     | 90      | -   | -   | 39'     | 31115997 | 61 lbs. | \$1439.99 🛡 |
| IN THE USA | PCA150 | 1.5 | 13560    | 9.2/230v   | 3"     | -   | 226 | 195     | 163     | 113 | -   | 48'     | 61278745 | 66 lbs. | \$1649.99 🛡 |
|            | PCA300 | 3   | 17800    | 13.4/230v  | 3"     | -   | 305 | 276     | 236     | 196 | 145 | 58'     | 71472492 | 67 lbs. | \$1899.99 🖤 |
| PROTECTED  | PCA500 | 5   | 19740    | 17.6/230v  | 3"     | -   | -   | 312     | 282     | 246 | 202 | 65'     | 21704998 | 75 lbs. | \$2199.99 🛡 |

3/4 hp pump includes 6' 115 volt power cord. 1.5, 3 and 5 hp pumps do not include cord

# EASYPRO.COM (109)

# External Pumps





# Our Largest 1154 External Pumps/

### Goulds High Volume, Low-Head Pumps

Goulds pumps are known world wide for their high performance and reliable, continuous duty operation

- Totally enclosed, fan cooled motors can be used outdoors without further protection
- All motors can be field wired 115, 208/230 volts, except 5 hp must be 208/230 volts only
- Discharge can be rotated 90° to accommodate plumbing
- · Stainless steel shaft and wear plate for long life
- Not self priming use a check valve on suction line for self priming applications



|  |    | 230v | Inlet/ |     | g   | pm @ fee | t of head | I   | Limited  | Ship     | List    |             |
|--|----|------|--------|-----|-----|----------|-----------|-----|----------|----------|---------|-------------|
| Part #   | hp | Amps | Outlet | 15' | 20' | 25'      | 30'       | 35' | Warranty | Weight   | Price   |             |
| GCP20  | 2  | 11.5 | 3"     | 310 | 250 | 200      | -         | -   | 1 year   | 100 lbs. | Call*** |             |
| GCP30  | 3* | 14.5 | 4"     | 425 | 375 | 200      | -         | -   | 1 year   | 175 lbs. | Call*** |             |
| GCP50**  | 5* | 19.5 | 4"     | -   | 540 | 500      | 460       | 400 | 1 year   | 175 lbs. | Call*** |             |
| GCP30FK 4" fpt flange with hardware and gasket for GCP30/50 outlet |    |      |        |     |     |          |           | _   | 8 lbs.   | Call***  |         | - ASSEMBLED |
| GCP30FKI 4" fpt flange with hardware and gasket for GCP30/50 inlet |    |      |        |     |     |          |           | _   | 8 lbs.   | Call***  |         | THE US      |

\*GCP30 and GCP50 have flanged inlet/outlet, flanges not included — please purchase separately above \*\*GCP50 is available as 230v only

\*\*\* Due to exteme volatility in the market, pumps are priced at the time of sale. Please inquire.



Mulligan Landscape (MI)



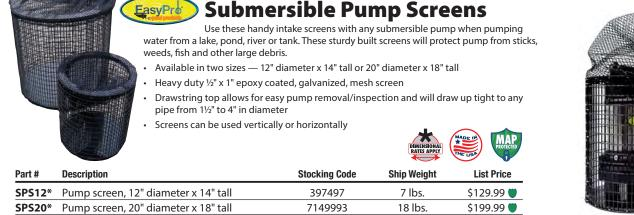
Triangle Associates, Inc. (MI)

Contact us and we'll help you select the best large pump for your job!

# <complex-block>

**800-448-3873** 





# **High Volume Centrifugal Pump Intake Filters**

For high volume pumping applications these heavy duty pump intake screens are the answer

For most high volume pumps, these filters are a better choice as they will allow fine particles through — so screens will not plug up as often yet will still keep out large objects such as sticks, fish and weeds.

· Epoxy coated heavy gauge galvanized wire, will not rust or corrode

INCE1970

• Mesh size is 1/2" x 1"

EasyPro

Includes PVC swing check valve to keep pumps primed •



Four PIF8 Intake Filters used to create a 5000 gpm waterfall

| Part # | Pipe<br>Size | <u>Scre</u><br>Length | <u>en Size</u><br>Diameter | Max. Recommended<br>Flow (gpm) | Stocking<br>Code | Ship<br>Weight | List Price |
|--------|--------------|-----------------------|----------------------------|--------------------------------|------------------|----------------|------------|
| PIF2*  | 2"           | 18"                   | 11"                        | 90                             | 2119996          | 10 lbs.        | \$159.99 🖤 |
| PIF3*  | 3"           | 30"                   | 11"                        | 225                            | 3194992          | 15 lbs.        | \$259.99   |
| PIF4*  | 4"           | 30"                   | 11"                        | 350                            | 7247495          | 20 lbs.        | \$329.99 🖤 |
| PIF6   | 6"           | 48"                   | 20"                        | 700                            | 6524997          | 51* lbs.       | \$699.99 🛡 |
| PIF8   | 8"           | 48"                   | 20"                        | 1250                           | 9749994          | 72* lbs.       | \$999.99 🖤 |

# **Intake Filter Supports**

- Supports attach to each end of EasyPro® intake filters to keep them up off the pond bottom
- Made of 14 gauge powder coated steel
- Set includes two supports and self-tapping screws
- Intake filter sold separately above.

| r I.                       | 725451 |
|----------------------------|--------|
|                            |        |
| PIF68ST shown<br>with PIF6 |        |

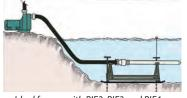
DIE23/ST

| Part #   | Size (w x h)   | Fits             | Stocking Code | Ship Weight | List Price |
|----------|----------------|------------------|---------------|-------------|------------|
| PIF234ST | 10.5" x 13.25" | PIF2, PIF3, PIF4 | 289996        | 4 lbs.      | \$119.99 🛡 |
| PIF68ST  | 19" x 16.25"   | PIF6, PIF8       | 3131242       | 6 lbs.      | \$174.99 🛡 |

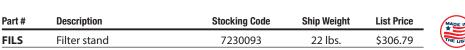
# **Filter Stand**

### Universal design — holds all types of screens up off the bottom

- Use to reduce the cleaning and maintenance of • submersible pumps or intake screens on shore mounted pumps by keeping them up off the bottom
- · Great for irrigation intake systems



Ideal for use with PIF2, PIF3 and PIF4





111>

**EASYPRO.COM** 



EasyPr





# Flexible PVC Pipe



### All EasyPro<sup>®</sup> flexible PVC pipe is made in the USA from virgin materials ensuring the highest quality

- Available in 1/2" through 4" diameters
- All sizes will glue into schedule 40 PVC fittings no special fittings or glue required
- Very flexible temperature range is -10°F to 130°F
- Eliminates back pressure caused by sharp turns in standard PVC fittings and increases flow
- Increases efficiency of system while reducing fittings and . installation time
- Rolls up to 2" can ship Small Parcel, 3" and larger rolls must ship via . motor freight





|       | Part #              | Size*     | Stocking Code | Ship Weight | List Price |
|-------|---------------------|-----------|---------------|-------------|------------|
| 1/2"  | BT5                 | 25' roll  | 432247        | 4 lbs.      | \$42.99 🛡  |
| 12    | BT50                | 50' roll  | 463748        | 11 lbs.     | \$84.99 🛡  |
|       | BT7                 | 25' roll  | 637493        | 6 lbs.      | \$49.99 🖤  |
| 3⁄4"  | BT75                | 50' roll  | 274996        | 12 lbs.     | \$99.99    |
|       | 0175                | 50 1011   | 274990        | 12 103.     | 222.22     |
| 1"    | BT10                | 25' roll  | 144996        | 8 lbs.      | \$59.99 🛡  |
|       | BT100               | 50' roll  | 487745        | 16 lbs.     | \$116.99 🛡 |
|       |                     |           |               |             |            |
| 11⁄4" | BT12                | 25' roll  | 756243        | 11 lbs.     | \$74.99 🛡  |
|       | BT125               | 50' roll  | 5112494       | 21 lbs.     | \$149.99 🛡 |
|       | BT15                | 25' roll  | 356248        | 13 lbs.     | \$74.99 🖱  |
| 11⁄2" | BT150               | 50' roll  | 2110248       | 26 lbs.     | \$146.99   |
|       | BT1501              | 100' roll | 5217496       | 50 lbs.     | \$289.99 🛡 |
|       |                     |           |               |             |            |
| 21    | BT20                | 25' roll  | 667497        | 19 lbs.     | \$89.99 🛡  |
| 2"    | BT200               | 50' roll  | 7134999       | 37 lbs.     | \$179.99 🛡 |
|       | BT2001              | 100' roll | 4269995       | 75 lbs.     | \$359.99 🛡 |
|       | DTaat               | 251       | 5120745       | 22.11.      | ¢104.00 🗯  |
| 21    | BT30 <sup>+</sup>   | 25' roll  | 5138745       | 32 lbs.     | \$184.99   |
| 3"    | BT300 <sup>+</sup>  | 50' roll  | 6262493       | 61 lbs.     | \$349.99 🛡 |
|       | BT3001 <sup>+</sup> | 100' roll | 1524998       | 122 lbs.    | \$699.99 🛡 |





# Vltimate Pond Flex



For over two decades we have sold this industrial grade pipe with great results. It will withstand cold Canadian winters to hot Texas summers and everywhere in between! Don't take chances on cheap imported pipe.

The original and absolute best quality pipe available

|       | Part #              | Size*     | Stocking Code | Ship Weight | List Price |
|-------|---------------------|-----------|---------------|-------------|------------|
| 11⁄2" | FP15                | 25' roll  | 364129        | 13 lbs.     | \$85.49 🛡  |
|       | FP150               | 50' roll  | 2123828       | 26 lbs.     | \$165.09 🛡 |
|       |                     |           |               |             |            |
|       | FP20                | 25' roll  | 699527        | 19 lbs.     | \$132.69 🛡 |
| 2"    | FP200               | 50' roll  | 7198979       | 37 lbs.     | \$265.29 🛡 |
|       | FP2001              | 100' roll | 4379425       | 75 lbs.     | \$505.89 🛡 |
|       |                     |           |               |             |            |
|       | FP30 <sup>+</sup>   | 25' roll  | 5170545       | 32 lbs.     | \$227.39 🛡 |
| 3"    | FP300 <sup>†</sup>  | 50' roll  | 6343193       | 61 lbs.     | \$457.59 🛡 |
|       | FP3001 <sup>+</sup> | 100' roll | 1690673       | 122 lbs.    | \$920.89 🛡 |
|       |                     |           |               |             |            |
| 4"    | FP40 <sup>+</sup>   | 25' roll  | 7381779       | 48 lbs.     | \$545.39   |
| 7     | FP400 <sup>+</sup>  | 50' roll  | 8753121       | 95 lbs.     | \$1075.89  |
|       |                     |           |               |             |            |



<sup>†</sup>3" rolls and larger all ship via motor freight only

Flexible PVC manufacturing continues to struggle with raw material supply. Prices and availability are subject to constant change.

### We offer one of the largest selections of sizes anywhere in the country!

3"

225 gpm (13,500 gph)

4" 350 gpm (21,000 gph)



- **Maximum Recommended Flow Rates for Flexible PVC Pipe**
- 1/2" 8 gpm (480 gph)
- 1¼" 45 gpm (2,700 gph) 3/4" 15 gpm (900 gph)

<sup>†</sup>3" rolls ship via motor freight only

- 11/2" 60 gpm (3,600 gph)
- 1" 25 gpm (1,500 gph)
- 2" 90 gpm (5,400 gph)

\*Direct drive pumps assumed





# Kink Free & Vinyl Tubing

# **Kink Free Tubing**

# High quality kink free tubing is a popular choice for pond and water garden applications

- Smooth inside for maximum flow, ribbed outside for increased strength
- Will not crimp or collapse around curves
- Installs with less fittings than rigid tubing due to flexibility
- Safe for fish and plants
- Temperature range of -15°F to 190°F

### Bulk Rolls for maximum savings



| Part #  | Description      | Size  | Similar<br>US Size | Roll<br>Length | Stocking<br>Code | Ship<br>Weight | List<br>Price |
|---------|------------------|-------|--------------------|----------------|------------------|----------------|---------------|
| MNK07B  | Kink Free Tubing | 19 mm | 3⁄4"               | 100'           | 483993           | 15 lbs.        | \$119.99      |
| MNK10B  | Kink Free Tubing | 25 mm | 1"                 | 100'           | 897992           | 17 lbs.        | \$139.99      |
| MNK12B  | Kink Free Tubing | 32 mm | 11⁄4"              | 100'           | 9115495          | 24 lbs.        | \$164.99      |
| MNK15B* | Kink Free Tubing | 38 mm | 11⁄2"              | 100'           | 3136496          | 30 lbs.        | \$194.99      |
| MNK20B* | Kink Free Tubing | 51 mm | 2"                 | 50'            | 776994           | 38 lbs.        | \$109.99      |
|         |                  |       |                    |                |                  |                |               |

# **Prepackaged 12' Rolls Kink Free Metric Tubing**

### **Ideal for retail sales**

- Same high quality kink free tubing sold above in rolls
- Smooth inside for maximum flow, ribbed outside for increased strength
- Precut lengths are ideal for use with mag drive pumps and filters

| (RELAIL) | Part #  | Size  | Similar US Size | Stocking Code | Ship Weight | List Price |  |
|----------|---------|-------|-----------------|---------------|-------------|------------|--|
|          | MNK0712 | 19 mm | 3⁄4"            | 313997        | 3 lbs.      | \$19.99 🛡  |  |
|          | MNK1012 | 25 mm | 1"              | 216796        | 3 lbs.      | \$23.99 🛡  |  |
| THEUSA   | MNK1212 | 32 mm | 1¼"             | 518898        | 4 lbs.      | \$26.99 🖤  |  |
| MAP      | MNK1512 | 38 mm | 11⁄2"           | 623097        | 5 lbs.      | \$32.99 🖤  |  |



# **Black Vinyl Tubing**

- Smooth inside and outside
- Flexible tubing has a temperature range of 5°F to 150°F
- 3%" 34" tubing has 1%" wall
- 1" tubing has <sup>3</sup>/16" wall

| Part #  | Size        | Stocking Code | Ship Weight | List Price |
|---------|-------------|---------------|-------------|------------|
| BVT375  | ³⁄8" x 100' | 434997        | 4 lbs.      | \$49.99    |
| BVT500  | 1⁄2" x 100' | 744791        | 6 lbs.      | \$63.99    |
| BVT750  | 3⁄4" x 100' | 483993        | 17 lbs.     | \$119.99   |
| BVT1000 | 1" x 100'   | 5115494       | 23 lbs.     | \$164.99   |



# **EASYPRO.COM**

# **PVC Fittings**



**"QUALITY BY DESIGN"** 

### **PVC Fitting & Plumbing Terms:**

SLP: Slip (smooth) MPT: Male threads FPT: Female threads SPG: Spigot fitting (fits inside of coupling)

> **Deep Socket** Couplings

5%



|        |       |                  | (SLP x SLP)      |               |  |
|--------|-------|------------------|------------------|---------------|--|
| Part # | Size  | Stocking<br>Code | Case<br>Quantity | List<br>Price |  |
| CO05   | 1⁄2"  | 2713             | 250              | \$1.09        |  |
| CO07   | 3⁄4"  | 4847             | 250              | \$1.29        |  |
| CO10   | 1"    | 81102            | 100              | \$1.69        |  |
| CO12   | 11⁄4" | 91296            | 50               | \$1.99        |  |
| CO15   | 1½"   | 11297            | 50               | \$1.99        |  |
| CO20   | 2"    | 61883            | 25               | \$2.89        |  |
| CO30   | 3"    | 24481            | 10               | \$6.89        |  |
| CO40   | 4"    | 77013            | 6                | \$10.79       |  |

|        |             | Reducer Bushings<br>(SPG X SLP) |                  |               |  |
|--------|-------------|---------------------------------|------------------|---------------|--|
| Part # | Size        | Stocking<br>Code                | Case<br>Quantity | List<br>Price |  |
| RB3412 | 3⁄4" x 1⁄2" | 1843                            | 250              | \$1.29        |  |
| RB1034 | 1" x ¾"     | 21298                           | 250              | \$1.99        |  |
| RB1210 | 1¼" x 1"    | 41817                           | 150              | \$2.79        |  |
| RB1510 | 1½" x 1"    | 51883                           | 100              | \$2.89        |  |
| RB1512 | 1½" x 1¼"   | 81881                           | 100              | \$2.89        |  |
| RB2010 | 2" x 1"     | 22596                           | 50               | \$3.99        |  |
| RB2012 | 2" x 1¼"    | 92597                           | 50               | \$3.99        |  |
| RB2015 | 2" x 1½"    | 62598                           | 50               | \$3.99        |  |
| RB3015 | 3" x 1½"    | 54543                           | 25               | \$6.99        |  |
| RB3020 | 3" x 2"     | 34541                           | 25               | \$6.99        |  |
| RB4020 | 4" x 2"     | 18907                           | 10               | \$13.69       |  |
| RB4030 | 4" x 3"     | 78906                           | 10               | \$13.69       |  |

|         |   | Redu<br>Stocking |          | shings<br>X FPT)<br>List |
|---------|---|------------------|----------|--------------------------|
| Part #  | Size                                    | Code             | Quantity | Price                    |
| RBT3412 | <sup>3</sup> /4" x <sup>1</sup> /2"     | 11291            | 500      | \$1.99                   |
| RBT1034 | 1" x <sup>3</sup> /4"                   | 81812            | 250      | \$2.79                   |
| RBT1210 | 1 <sup>1</sup> /4" x 1"                 | 32597            | 150      | \$3.99                   |
| RBT1510 | 1 <sup>1</sup> /2" x 1"                 | 42929            | 100      | \$4.49                   |
| RBT1512 | 1 <sup>1</sup> /2" x 1 <sup>1</sup> /4" | 12922            | 100      | \$4.49                   |
| RBT2010 | 2" x 1"                                 | 43895            | 50       | \$5.99                   |
| RBT2015 | 2" x 1 <sup>1</sup> /2"                 | 13899            | 50       | \$5.99                   |
| RBT3020 | 3" x 2"                                 | 74488            | 25       | \$6.89                   |
| RBT4030 | 4" x 3"                                 | 39095            | 25       | \$13.99                  |

|        |       |                  | Male Adapters<br>(MPT X SLP) |               |  |
|--------|-------|------------------|------------------------------|---------------|--|
| Part # | Size  | Stocking<br>Code | Case<br>Quantity             | List<br>Price |  |
| MA05   | 1⁄2"  | 2901             | 250                          | \$1.39        |  |
| MA07   | 3⁄4"  | 41037            | 250                          | \$1.59        |  |
| MA10   | 1"    | 71494            | 100                          | \$2.29        |  |
| MA12   | 11⁄4" | 71628            | 50                           | \$2.49        |  |
| MA15   | 11⁄2" | 82077            | 50                           | \$3.19        |  |
| MA20   | 2"    | 62409            | 25                           | \$3.69        |  |
| MA30   | 3"    | 36491            | 16                           | \$9.99        |  |
| MA40   | 4"    | 48253            | 12                           | \$12.69       |  |

|        |       | F                | emale A<br>(FP1  | dapters<br>TX SLP) |
|--------|-------|------------------|------------------|--------------------|
| Part # | Size  | Stocking<br>Code | Case<br>Quantity | List<br>Price      |
| FA05   | 1⁄2"  | 61031            | 250              | \$1.59             |
| FA07   | 3⁄4"  | 91293            | 250              | \$1.99             |
| FA10   | 1"    | 11298            | 100              | \$1.99             |
| FA12   | 11⁄4" | 21626            | 50               | \$2.49             |
| FA15   | 11⁄2" | 71811            | 50               | \$2.79             |
| FA20   | 2"    | 82276            | 25               | \$3.49             |
| FA30   | 3"    | 35842            | 10               | \$8.99             |
| FA40   | 4"    | 68318            | 5                | \$12.79            |

|        |                    |                  | eep Sock<br>SLP X SLF |               |
|--------|--------------------|------------------|-----------------------|---------------|
| Part # | Size               | Stocking<br>Code | Case<br>Quantity      | List<br>Price |
| TE05   | <sup>1</sup> /2"   | 81107            | 150                   | \$1.69        |
| TE07   | <sup>3</sup> /4"   | 31232            | 100                   | \$1.89        |
| TE10   | 1"                 | 22536            | 50                    | \$3.89        |
| TE12   | 1 <sup>1</sup> /4" | 52271            | 40                    | \$3.49        |
| TE15   | 1 <sup>1</sup> /2" | 62598            | 25                    | \$3.99        |
| TE20   | 2"                 | 33377            | 15                    | \$5.19        |
| TE30   | 3"                 | 612083           | 5                     | \$18.59       |
| TE40   | 4"                 | 221833           | 3                     | \$33.59       |

| Part # | Size  | Stocking<br>Code | Case<br>Quantity | Caps<br>(SLP)<br>List<br>Price |
|--------|-------|------------------|------------------|--------------------------------|
| CAP05  | 1⁄2"  | 2907             | 250              | \$1.39                         |
| CAP07  | 3⁄4"  | 1903             | 250              | \$1.39                         |
| CAP10  | 1"    | 51232            | 250              | \$1.89                         |
| CAP12  | 11⁄4" | 61555            | 125              | \$2.39                         |
| CAP15  | 1½"   | 11814            | 50               | \$2.79                         |
| CAP20  | 2"    | 52077            | 50               | \$3.19                         |
| CAP30  | 3"    | 35068            | 15               | \$7.79                         |
| CAP40  | 4"    | 89817            | 9                | \$15.09                        |

|        | J     |          |          | Elbows<br>X SLP) |
|--------|-------|----------|----------|------------------|
|        |       | Stocking | Case     | List             |
| Part # | Size  | Code     | Quantity | Price            |
| EL05   | 1⁄2"  | 3906     | 250      | \$1.39           |
| EL07   | 3⁄4"  | 2971     | 150      | \$1.49           |
| EL10   | 1"    | 61428    | 50       | \$2.19           |
| EL12   | 11⁄4" | 21947    | 50       | \$2.99           |
| EL15   | 1½"   | 62148    | 50       | \$3.29           |
| EL20   | 2"    | 33241    | 20       | \$4.99           |
| EL30   | 3"    | 68515    | 8        | \$13.09          |
| EL40   | 4"    | 115202   | 3        | \$23.39          |

| 45° Elbov<br>(SLP X SL |            |                |          |                  |  |
|------------------------|------------|----------------|----------|------------------|--|
|                        |            | Stocking       | Case     | List             |  |
| Part #                 | Size       | Code           | Quantity | Price            |  |
| ELL05                  | 1⁄2"       | 91163          | 250      | \$1.79           |  |
| ELL07                  | 3⁄4"       | 61621          | 100      | \$2.49           |  |
| ELL10                  | 1"         | 21814          | 100      | \$2.79           |  |
|                        |            |                |          |                  |  |
| ELL12                  | 11⁄4"      | 42277          | 50       | \$3.49           |  |
| ELL12<br>ELL15         | 1¼"<br>1½" | 42277<br>82989 | 50<br>50 | \$3.49<br>\$4.59 |  |
|                        |            |                |          |                  |  |

419105

3

4"

ELL40

\$29.39

| 7          |                           | ç                | 90° Stree<br>(SLP | t Elbow<br>X SPG) |
|------------|---------------------------|------------------|-------------------|-------------------|
| Part #     | Size                      | Stocking<br>Code | Case              | List<br>Price     |
| rait#      | SIZE                      | Coue             | Quantity          | Price             |
| STL05      | 1/2"                      | 31947            | 250               | \$2.99            |
| STL07      | <sup>3</sup> /4"          | 72408            | 150               | \$3.69            |
| STL10      | 1"                        | 23249            | 50                | \$4.99            |
| STL12      | <b>1</b> <sup>1</sup> /4" | 63899            | 50                | \$5.99            |
| STL15      | 1 <sup>1</sup> /2"        | 94023            | 50                | \$6.19            |
| STL20      | 2"                        | 45847            | 20                | \$8.99            |
| STL30*     | 3"                        | 423627           | 10                | \$31.49           |
| *No case o | discount                  | available        |                   |                   |



|       |  |                     |       | -3 | • - |  |
|-------|--|---------------------|-------|----|-----|--|
| F : 4 |  | <b>T</b> A <b>T</b> | A 🕨 😳 |    |     |  |
| • 1   |  |                     |       |    | • • |  |
|       |  |                     |       |    |     |  |





# PVC Fittings

### **PVC Primer/Glue**

- Medium bodied, fast setting
- For use on pipe up to 8" diameter
- Formulated for wet conditions
- Primer is recommended to clean pipe to ensure good glue bond

| Part # | Size  | Case Quantity | Stocking Code | List Price |
|--------|-------|---------------|---------------|------------|
| Glue   |       |               |               |            |
| G4     | 4 oz. | 24            | 25176         | \$7.39     |
| G8     | 8 oz. | 24            | 28395         | \$11.99    |
| Primer |       |               |               |            |
| PR4    | 4 oz. | 24            | 54613         | \$6.59     |
| PR8    | 8 oz. | 24            | 76851         | \$9.79     |



### **Schedule 40 Black PVC Fittings**

We offer the three most popular PVC fittings in black. Available in 1<sup>1</sup>/<sub>2</sub>" and 2" sizes. Compatible with flex PVC using normal PVC glue.

DN104

| Part # | Size  | Description  | <b>Case Quantity</b> | Stocking Code | Ship Weight | List Price |
|--------|-------|--------------|----------------------|---------------|-------------|------------|
| MAB15  | 11⁄2" | Male adapter | 50                   | 62857         | 1 lb.       | \$4.39     |
| MAB20  | 2"    | Male adapter | 25                   | 43761         | 1 lb.       | \$5.79     |
| ELB15  | 11⁄2" | 90° elbow    | 50                   | 33766         | 1 lb.       | \$5.79     |
| ELB20  | 2"    | 90° elbow    | 20                   | 25848         | 1 lb.       | \$8.99     |
| COB15  | 11⁄2" | Coupling     | 50                   | 52332         | 1 lb.       | \$3.59     |
| COB20  | 2"    | Coupling     | 25                   | 93506         | 1 lb.       | \$5.39     |



### **Schedule 80 PVC Nipples**

Male threads on both ends

| <br>111 B 21 |
|--------------|

| Part # | Diameter x Length | Stocking Code | Ship Weight | List Price |
|--------|-------------------|---------------|-------------|------------|
| DN104  | 1" x 4"           | 81292         | 1 lb.       | \$1.99     |
| DN125  | 1¼" x 5"          | 53631         | 1 lb.       | \$5.59     |
| DN155  | 1½" x 5"          | 83837         | 1 lb.       | \$5.89     |
| DN205  | 2" x 5"           | 74873         | 1 lb.       | \$7.49     |
| DN208  | 2" x 8"           | 66752         | 2 lbs.      | \$10.39    |
| DN306  | 3" x 6"           | 110856        | 2 lbs.      | \$16.69    |
| DN408  | 4" x 8"           | 218008        | 3 lbs.      | \$27.69    |
|        |                   |               |             |            |

### **Reducer Coupling**

Reduces PVC pipe down in size in one smooth step. Less back pressure than using a coupling with reducer bushing.

| Part # | Size    | Stocking Code | List Price |
|--------|---------|---------------|------------|
| REC32  | 3" x 2" | 228949        | \$38.59    |
| REC43  | 4" x 3" | 636143        | \$48.19    |
| REC64  | 6" x 4" | 547694        | \$63.59    |



REC32

# **Eccentric Reducer Coupling**

Use when reducing larger size plumbing down to pump inlet. Helps prevent turbulence going into the pump which can cause cavitation.

| Part # | Size    | Stocking Code | List Price |
|--------|---------|---------------|------------|
| ERC43  | 4" x 3" | 149727        | \$66.29    |
| ERC64  | 6" x 4" | 855943        | \$74.59    |
| ERC86  | 8" x 6" | 993074        | \$124.09   |

ERC43

### **PVC Unions**

SLIP x SLIP union glues onto PVC pipe or flex pipe.

| Part # | Size  | Stocking<br>Code | List<br>Price |
|--------|-------|------------------|---------------|
| UN1    | 11⁄2" | 46292            | \$8.99        |
| UN2    | 2"    | 310494           | \$14.99       |
| UN3    | 3"    | 754949           | \$78.49       |
| UN4    | 4"    | 276086           | \$108.69      |
| UN6    | 6"    | 8266622          | \$355.49      |



### **Specialty Fittings**

| Part #  | Size            | Stocking<br>Code | List<br>Price |
|---------|-----------------|------------------|---------------|
|         | 5126            | COUC             | FILCE         |
|         | SLP x SLP x fpt |                  |               |
| RTE15   | 1½" x 1½" x ½"  | 63701            | \$5.69        |
| RTE20   | 2" x 2" x ½"    | 44673            | \$7.19        |
|         | SLP x SLP x SLI | 2                |               |
| RT1510  | 1½" x 1½" x 1"  | 43053            | \$4.69        |
| RT2015  | 2" x 2" x 1½"   | 52986            | \$4.59        |
| RT3020  | 3" x 3" x 2"    | 713124           | \$20.19       |
| RT4030  | 4" x 4" x 3"    | 821832           | \$33.59       |
|         | MPT x SLP       |                  |               |
| RMA1520 | 2" x 1½"        | 63898            | \$5.99        |
|         | MPT X SLP       |                  |               |
| RM142   | 1¼" x 1½"       | 32591            | \$3.99        |
| RM122   | 1½" x 2"        | 73243            | \$4.99        |
| RM253   | 21⁄2" x 3"      | 814028           | \$18.69       |









| Reducing Male<br>Adapter |     |
|--------------------------|-----|
| RM142, RM122,<br>RM253   | ERA |

# **Plumbing Supplies**





# **Suction Strainers**

Use these polypropylene strainers to keep fish, rocks, sticks, etc. out of intakes on external pumps.

| Part # | Inlet Size | Stocking Code | Ship Weight | List Price |
|--------|------------|---------------|-------------|------------|
| SSP15  | 1½" fpt    | 49599         | 1 lb.       | \$12.79    |
| SSP20  | 2" fpt     | 69745         | 1 lb.       | \$12.99    |
| SSP30  | 3" fpt     | 723996        | 2 lbs.      | \$31.99    |

# **Nylon Tubing Fittings**

Use with vinyl & kink free tubing on page 113 or Quick Sink aeration tubing on page 67



### Elbow (barb x barb)

| Part # | Size  | Stocking Code | List Price |
|--------|-------|---------------|------------|
| TE38   | 3⁄8"  | 71321         | \$1.89     |
| TE50   | 1⁄2"  | 81322         | \$1.89     |
| TE75   | 3⁄4"  | 31674         | \$2.39     |
| TE100  | 1"    | 62797         | \$3.99     |
| TE125  | 1¼"   | 53491         | \$4.99     |
| TE150  | 11⁄2" | 23987         | \$5.69     |



### Male Adapters (mpt x barb)

| Part # | Size        | Stocking Code | List Price |
|--------|-------------|---------------|------------|
| TA1238 | ½" x ⅔"     | 91182         | \$1.69     |
| TA1212 | 1⁄2" x 1⁄2" | 31185         | \$1.69     |
| TA3438 | 3⁄4" x 3⁄8" | 81396         | \$1.99     |
| TA3412 | 3⁄4" x 1⁄2" | 11323         | \$1.89     |
| TA3434 | 3⁄4" x 3⁄4" | 61464         | \$2.09     |
| TA1034 | 1" x ¾"     | 21818         | \$2.59     |
| TA100  | 1" x 1"     | 42099         | \$2.99     |
| TA125  | 1¼" x 1¼"   | 82653         | \$3.79     |
| TA150  | 1½" x 1½"   | 92793         | \$3.99     |



### **Connectors (barb x barb)**

| Part # | Size        | Stocking Code | List Price |
|--------|-------------|---------------|------------|
| TC3838 | 3∕8" X 3⁄8" | 7977          | \$1.39     |
| TC1212 | ½" x ½"     | 21049         | \$1.49     |
| TC3814 | 3⁄8" x 1⁄4" | 11118         | \$1.59     |
| TC1238 | 1⁄2" x 3⁄8" | 91184         | \$1.69     |
| TC3434 | 3⁄4" x 3⁄4" | 31536         | \$2.19     |
| TC100  | 1" x 1"     | 81747         | \$2.49     |
| TC125  | 1¼" x 1¼"   | 22168         | \$3.09     |
| TC150  | 1½" x 1½"   | 15244         | \$7.49     |
|        |             |               |            |



### Tee (barb x barb x barb)

| Part # | Size  | Stocking Code | List Price |
|--------|-------|---------------|------------|
| TT38   | 3⁄8"  | 71181         | \$1.69     |
| TT50   | 1⁄2"  | 91326         | \$1.89     |
| TT75   | 3⁄4"  | 21675         | \$2.39     |
| TT100  | 1"    | 42448         | \$3.49     |
| TT125  | 11⁄4" | 33146         | \$4.49     |
| TT150  | 11⁄2" | 63633         | \$5.19     |



### Brass Male Adapters (mpt x barb)

| Part # | Size        | Stocking Code | List Price |
|--------|-------------|---------------|------------|
| BA37   | 1⁄4" x 3⁄8" | 92326         | \$3.09     |
| BA50   | 1⁄4" x 1⁄2" | 23745         | \$4.99     |



John Post Landscape Services, Inc. (MI)





# Plumbing Supplies

# **Cam Lock Fittings**

### Male Coupling x Female Thread

- · Thread fitting onto a male adapter on the opposite piece of hose from the female coupling below
- This will allow an easy connect and disconnect •

Female Coupling x Female Thread

lock closed for positive seal

Size

11⁄2"

2"

3"

4"

•

Part #

CFD15

CFD20

CFD30

CFD40

| Part # | Size | Stocking<br>Code | Ship<br>Weight | List<br>Price |
|--------|------|------------------|----------------|---------------|
| CFA15  | 1½"  | 36746            | 1 lb.          | \$8.99        |
| CFA20  | 2"   | 68098            | 1 lb.          | \$10.79       |
| CFA30  | 3"   | 412376           | 2 lbs.         | \$16.49       |
| CFA40  | 4"   | 727376           | 3 lbs.         | \$36.49       |

Glue a male adapter on the end of the hose then

Stocking

Code

716346

318596

628872

844091

thread this adapter onto the male adapter, handles

Ship

Weight

1 lb.

2 lbs. 2 lbs.

3 lbs.

List

Price

\$21.79

\$24.79

\$38.49 <u>\$5</u>8.79



CFA15



CFD20

Fast, easy disconnect fittings for pumps, hoses, etc. Locking handles ensure watertight seal



### Female Coupling x Male Thread

| Part # | Size | Stocking<br>Code | Ship<br>Weight | List<br>Price |
|--------|------|------------------|----------------|---------------|
| CFB15  | 1½"  | 514998           | 1 lb.          | \$19.99       |
| CFB20  | 2"   | 217846           | 2 lbs.         | \$23.79       |
| CFB30  | 3"   | 727373           | 2 lbs.         | \$36.49       |
| CFB40  | 4"   | 440491           | 3 lbs.         | \$53.99       |



CFB20

### Male Coupling x Male Thread

· Threads into outlet of pump or into female adapter

| Part # | Size | Stocking<br>Code | Ship<br>Weight | List<br>Price |
|--------|------|------------------|----------------|---------------|
| CFF15  | 1½"  | 65477            | 1 lb.          | \$7.29        |
| CFF20  | 2"   | 25994            | 1 lb.          | \$7.99        |
| CFF30  | 3"   | 512372           | 2 lbs.         | \$16.49       |
| CFF40  | 4"   | 119346           | 3 lbs.         | \$25.79       |



### **Replacement Gaskets -Female Couplings**

| Part # | Size | Stocking<br>Code | Ship<br>Weight | List<br>Price |
|--------|------|------------------|----------------|---------------|
| CFG15  | 1½"  | 32246            | 1 lb.          | \$2.99        |
| CFG20  | 2"   | 12248            | 1 lb.          | \$2.99        |
| CFG30  | 3"   | 42999            | 1 lb.          | \$3.99        |
| CFG40  | 4"   | 73745            | 1 lb.          | \$4.99        |



- · Heavy duty rubber couplings for joining PVC pipes and flexible PVC pipes together
- Stainless steel clamps on each end ensure a watertight seal •
- Ideal for use in repairing broken pipelines underground and for use in lines that will need to be taken apart in the future

| Part # | Size  | Stocking Code | List Price | Part # | Size     | Stocking Code | List Price |
|--------|-------|---------------|------------|--------|----------|---------------|------------|
| RC12   | 11⁄4" | 15947         | \$8.49     | RC40   | 4"       | 411549        | \$16.49    |
| RC15   | 11⁄2" | 36364         | \$9.09     | RC215  | 2" x 1½" | 87552         | \$10.79    |
| RC20   | 2"    | 76855         | \$9.79     | RC32   | 3" x 2"  | 28538         | \$12.19    |
| RC30   | 3"    | 49236         | \$13.19    | RC43   | 4" x 3"  | 111056        | \$15.79    |

# Valve Boxes

### Use these handy boxes to conceal the valve underground and yet have easy access

- The 10" round box is ideal for individual valves, while the 14" x 19" rectangle box is great for multiple valves
- Box is black in color, lids are green .
- Lids can be easily covered with mulch to disguise them in landscape areas

| Part # | Size                    | Stocking Code | Ship Weight | List Price |
|--------|-------------------------|---------------|-------------|------------|
| VB10   | 10" diameter x 10" deep | 320324        | 2 lbs.      | \$27.09    |
| VB14   | 14" x 19" x 12" deep    | 636828        | 7 lbs.      | \$49.09    |





117>

# **Plumbing Supplies**



# **Single Union PVC Ball Valves**

Provides an easy spot to disconnect a pump, filter or sterilizer

- Full port ball generates minimum back pressure on pump
- Use in water or air systems up to 150 psi
- Slip x slip connections

| Part # | Size  | Stocking Code | Ship Weight | List Price |
|--------|-------|---------------|-------------|------------|
| UBV10  | 1"    | 911897        | 1 lb.       | \$16.99    |
| UBV15  | 11⁄2" | 424699        | 1 lb.       | \$37.99    |
| UBV20  | 2"    | 732494        | 2 lbs.      | \$49.99    |



# **PVC Ball Valves**

### Full flow opening and quarter turn operation

- Rated to 150 PSI
- EPDM seals and seats
- Available in SLP x SLP only

|       |  | Stocking Code   | Ship Weight  | List Price  |
|-------|--|---|--|---|
| 1⁄2"  | 15                                       | 62791   | 1 lb.  | \$3.99  |
| 3⁄4"  | 15                                       | 43498   | 1 lb.  | \$4.99  |
| 1"    | 15                                       | 76992   | 1 lb.  | \$9.99  |
| 11⁄4" | 10                                       | 911051  | 1 lb.  | \$15.79   |
| 1½"   | 10                                       | 39792   | 1 lb.  | \$13.99   |
| 2"    | 10                                       | 212598  | 2 lbs.   | \$17.99   |
| 3"    | 6  | 539891  | 5 lbs.   | \$56.99   |
| 4"    | 4  | 683992  | 10 lbs.  | \$119.99  |
|       | 3/4"<br>1"<br>11/4"<br>11/2"<br>2"<br>3" | 34"         15           1"         15           1¼"         10           1½"         10           2"         10           3"         6 | 34"         15         43498           1"         15         76992           1¼"         10         911051           1½"         10         39792           2"         10         212598           3"         6         539891 | 34"         15         43498         1 lb.           1"         15         76992         1 lb.           1¼"         10         911051         1 lb.           1½"         10         39792         1 lb.           1½"         10         39792         1 lb.           2"         10         212598         2 lbs.           3"         6         539891         5 lbs. |





# **3-Way Ball Valve**

- Easy to turn and secure valve
- 50 psi maximum working pressure

| Part # | Size | Stocking Code | Ship Weight | List Price |
|--------|------|---------------|-------------|------------|
| TWV15N | 1½"  | 242501        | 2 lbs.      | \$65.39    |
| TWV20N | 2"   | 144978        | 2 lbs.      | \$69.19    |

# **PVC Gate Valves**

- Easy open/close operation
- Easy on/off
- Body is PVC (except 3" ABS plastic)

| Part # | Size | Maximum<br>PSI | Stocking<br>Code | Ship<br>Weight | List<br>Price |
|--------|------|----------------|------------------|----------------|---------------|
| GV15   | 1½"  | 50             | 49791            | 1 lb.          | \$13.99       |
| GV20   | 2"   | 40             | 613296           | 1 lb.          | \$18.99       |
| GV30   | 3"   | 20             | 824493           | 2 lbs.         | \$34.99       |
| GV40   | 4"   | 18             | 382597           | 5 lbs.         | \$117.99      |
| GV60   | 6"   | 18             | 2321998          | 16 lbs.        | \$459.99      |
| GV80   | 8"   | 18             | 7419992          | 20 lbs.        | \$599.99      |











# **Heavy Duty Threaded Bulkhead Fittings**

- Inside threads are female pipe thread, use male adapter to connect PVC flex pipe
- Locking nut is a left hand thread (counter clockwise to tighten)
- Thick EPDM gasket between head and tank/liner ensures leak free installations •
- · See chart below for hole size needed in tank wall for installation

| Part # | Size  | Hole Size | <b>Case Quantity</b> | Stocking Code | Ship Weight | List Price |
|--------|-------|-----------|----------------------|---------------|-------------|------------|
| BF50N  | 1⁄2"  | 1¼"       | 25                   | 28741         | 1 lb.       | \$12.49    |
| BF75N  | 3⁄4"  | 11⁄2"     | 25                   | 69093         | 1 lb.       | \$12.99    |
| BF100N | 1"    | 1¾"       | 25                   | 810493        | 1 lb.       | \$14.99    |
| BF125N | 11⁄4" | 21⁄4"     | 20                   | 310499        | 1 lb.       | \$14.99    |
| BF150N | 11⁄2" | 3"        | 20                   | 911893        | 1 lb.       | \$16.99    |
| BF200N | 2"    | 3"        | 20                   | 315048        | 1 lb.       | \$21.49    |
| BF300N | 3"    | 45⁄8"     | 10                   | 534994        | 2 lbs.      | \$49.99    |
| BF400N | 4"    | 5¾"       | 10                   | 390991        | 5 lbs.      | \$129.99   |





### SLIP x SLIP Bulkhead Fitting

The inside walls of these bulkheads are smooth, not threaded, allowing you to glue PVC pipe or flex pipe directly into fitting. Eliminates need for male adapter.

· Thick rubber gasket ensures water tight seal

| Part # | Size | Hole Size | Case Quantity | Stocking Code | Ship Weight | List Price |               |
|--------|------|-----------|---------------|---------------|-------------|------------|---------------|
| BF10S  | 1"   | 1¾"       | 25            | 57553         | 1 lb.       | \$10.79    | CASE DISCOUNT |

\$191.09

\$498.99

\$527.99

# **Inline Flow Meter**

This inline flow meter allows for accurate and reliable flow rate measurement without sticking floats or paddle wheels.

Great for filter systems and UVs, 95-98% accuracy

2" Flow meter/check valve

- Can be installed right next to tees or elbows in any position .
- 2" model has integrated check valve

3" Flow meter

4" Flow meter

- 2" body is CPVC, 3" and 4" body are PVC .
- Fits schedule 40 or 80 pipe Description



2 lbs.

4 lbs.

6 lbs.

5 Year Warranty/



# **PVC Check Valves**

### **Union Style**

Part #

FMV20

FMV30

FMV40

- Same as SLIP x SLIP with the addition of a union on each end
- The union allows you to glue your line together and still get it apart
- · Much more secure connection than rubber couplings in high pressure applications

# UCV20

apm

10-110

90-220

160-300

### **PVC Swing Check Valves with Unions:**

| Part # | Size | Stocking<br>Code | Ship<br>Weight | List<br>Price |
|--------|------|------------------|----------------|---------------|
| UCV15  | 1½"  | 728794           | 2 lbs.         | \$38.39       |
| UCV20  | 2"   | 243271           | 3 lbs.         | \$57.69       |
| UCV30  | 3"   | 992097           | 4 lbs.         | \$122.79      |

### **SLIP x SLIP Style**

7143328

4374248

7395996

- These PVC swing check valves are recommended whenever maximum flow is needed
- Swing checks have full flow design for maximum gpm and are completely non-metallic ensuring years of use in water
- Ideal for use in fresh or salt water, are rated to 100 PSI, mount vertical or horizontal, and can be used with schedule 40 or 80 PVC pipe
- SLIP x SLIP only

### **PVC Swing Check Valves without Unions:**

| Part # | Size | Stocking<br>Code | Ship<br>Weight | List<br>Price |
|--------|------|------------------|----------------|---------------|
| SCV10  | 1"   | 821892           | 1 lb.          | \$29.19       |
| SCV12  | 1¼"  | 422793           | 1 lb.          | \$30.39       |
| SCV15  | 1½"  | 724143           | 2 lbs.         | \$32.19       |
| SCV20  | 2"   | 337425           | 2 lbs.         | \$49.89       |
|        |      |                  |                |               |



SCV20

| Part # | Size       | Stocking<br>Code | Ship<br>Weight | List<br>Price |
|--------|------------|------------------|----------------|---------------|
| SCV30  | 3"         | 769224           | 3 lbs.         | \$92.29       |
| SCV40  | 4"         | 497947           | 5 lbs.         | \$130.59      |
| SCV60  | 6"         | 5191096          | 13 lbs.        | \$254.79      |
| SCV80  | SCV80 8" 9 |                  | 27 lbs.        | \$473.39      |
|        |            |                  |                |               |



# Fish Tanks & Systems

EasyPro<sup>®</sup> offers a variety of tanks and tank systems for both educational and aquaculture applications. Tanks are lightweight, inexpensive, freshwater or saltwater compatible and have a long life expectancy. These one piece tanks do not have factory installed drains, use bulkhead fittings on page 119 for water tight drain connections. Tanks are shipped FOB Minnesota, allow 10 to 14 days delivery time. All tanks on this page are available in black, green, blue or natural. Tanks ship blue if not specified.

PT9038

PT9650

### **Semi-Square Tanks**



Provide the most volume of water in a gross area. Neatly contoured for self cleaning. These nestable tanks also feature a sloped bottom for total tank drainage. Tanks do need a support stand.

Ideal for koi display tanks!

Stands are available for tanks - please inquire!

| Part # | Dimensions      | Capacity   | Stocking<br>Code | List<br>Price |
|--------|-----------------|------------|------------------|---------------|
| PT2618 | 26" x 26" x 18" | 50 gallon  | 4159032          | \$198.79      |
| PT3127 | 31" x 31" x 27" | 110 gallon | 3286791          | \$358.49      |
| PT4222 | 42" x 42" x 22" | 180 gallon | 6350237          | \$437.79      |
| PT6228 | 62" x 62" x 28" | 450 gallon | 7796958          | \$996.19      |

### **Round, Flat Bottom Tanks**

We've sold these tanks all over the United States and in Canada for a wide variety of applications including aquaculture production, koi display tanks, filtration tanks, holding tanks. etc. Tanks are nestable for reduced shipping cost.

| Part #  | Diameter | Depth | Capacity   | Stocking Code |  |
|---------|----------|-------|------------|---------------|--|
| PT3931* | 39"      | 31"   | 110 gallon | 3254638       |  |
| PT4822  | 48"      | 22"   | 125 gallon | 6286799       |  |
| PT4825* | 48"      | 25"   | 150 gallon | 7286794       |  |
| PT5228* | 52"      | 28"   | 180 gallon | 4319031       |  |
| PT5430  | 54"      | 30"   | 200 gallon | 1414639       |  |
| PT6530  | 65"      | 30"   | 300 gallon | 6510231       |  |
| PT8030  | 80"      | 30"   | 500 gallon | 7636953       |  |

800 gallon

1200 gallon

50' \*PT3931, 4825 and 5228 have a sump pit in the floor of the tank.

38"



### **Cone Bottom Tanks**

Cone bottom tanks are excellent for filtration tanks as well as aquaculture production, they require a stand for support. Tanks are light blue in color and are nestable for shipping. Cone bottom tanks provide the best self cleaning action, a 20° cone bottom forces solids to the bottom center of the tank allowing for continuous cleaning action. Tank depth listed below does not include cone, overall depth is tank and cone bottom.

90'

96

Stands are available for tanks - please inquire!

| Part #  | Diameter | Tank Depth | Overall Depth | Tank Capacity | Stocking Code | List Price |
|---------|----------|------------|---------------|---------------|---------------|------------|
| CB6028  | 60"      | 28"        | 38"           | 250 gallon    | 3319031       | \$398.79   |
| CB7530  | 75"      | 30"        | 43"           | 450 gallon    | 8605836       | \$757.29   |
| CB8530  | 85"      | 30"        | 44"           | 650 gallon    | 7636952       | \$796.19   |
| CB9636  | 96"      | 36"        | 53"           | 950 gallon    | 41051592      | \$1314.49  |
| CB10260 | 102"     | 60"        | 70"           | 1500 gallon   | 51274956      | \$1593.69  |

# **Fish Systems**

Ideal for displaying koi and goldfish in retail settings, and for small scale aquaculture production in a classroom or business. The key to any system is filtration, all our systems use EasyPro® bead filters which provide excellent mechanical and biological filtration. The quality filtration is why the fish carrying capacity of these systems are much higher than other similar sized systems. Garden centers, retailers and pond stores all use these systems with great success.

minimal additional cost to a single tank setup.



### The Fish System 1

A single tank set up that requires less than 6' x 8' of space. Commonly used in retail stores and pond shops, this system is also found in many school classrooms studying aquaculture.

### System Includes:

• One PT6530 300 gallon fish tank 65" diameter x 30" deep

**The Fish System 2** 

One GV50S continuous duty pump



- System Includes:
- Two PT6530 300 gallon fish tanks
- One GV75S continuous duty pump
- One PBF3600 EasyPro® bead filter rated for up to 150 lbs. of fish
- All necessary fittings, valves, unions, pipe, etc.

800-448-3873

| Part # | Description                  | Stocking<br>Code | List<br>Price |
|--------|------------------------------|------------------|---------------|
| RCS2   | Complete fish system 1 tank  | 41541856         | \$1998.89     |
| RCS3   | Complete fish system 2 tanks | 72352462         | \$3048.39     |

• All necessary fittings, valves, unions, pipe, etc.

Tanks ship direct, via truck, from factory - other components ship from EasyPro®

pounds of fish

A dual tank version of the system above. Dual 300 gallon tanks allow you to keep different species or different sizes of fish in the same system. Over the years this system has proven to be the best selling system due to its increased capacity with



EasvPro




\$1339.19

51071354





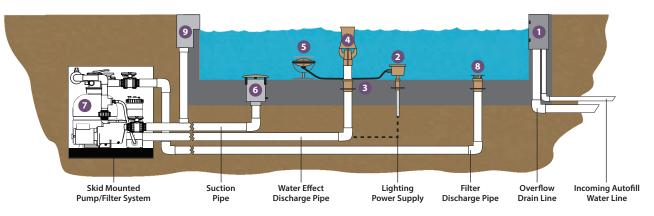
# Get inspired to build a SHOW-STOPPER!



Since every feature is custom designed, we ask you to contact us with your plan details and we will prepare a quote for you. Due to the complex nature and extra time required, a nominal fee may be required on some jobs to prepare a quote.



# **Cross Section of a Typical Formal Fountain**



Formal fountains can also be built with a sump in the floor holding a submersible pump instead of a skid mounted external system





VanBoxel (MI)

Reflections Water Light Stone (IL)

### Typical components used in a formal design. Depending on project, some or all may be used.



**1** Fill/Overflow Wall Box Add water for evaporation loss or drain excess rainwater with these flush mount wall boxes.





4 Spray Nozzles Many styles and sizes to choose from.



×1221

A variety of pumps, filters and chlorinators are available as individual items or turn-key skid mounted systems as shown here.

See page 123

800-448-3873



### 8 Filter return Excess water from pump/ filter is returned up through floor inlets.

See page 129

**2** Bronze Lighting

**Junction Box** 

one supply box.

Available for up to eight lines –

combines all lighting cables into

See page 129

Special Order



### **3** Water Stop Flange

Prevents water loss along all PVC pipes penetrating through concrete walls/ floor. Many sizes available.

See page 129



### Special Order

9 Wall Skimmer Skims pool surface eliminating hand removal of debris.

See page 124





# **Skid Mounted** Cartridge **Filtration Systems Plug and Go!**

These skid mount fountain filtration systems come fully plumbed and ready to work. Simply connect your incoming and outgoing water lines and installation is complete!

Small Base Kits come on a 16" x 22" base and include a pump and cartridge filter with all plumbing including a water bypass line around filter.

Medium Base Kits come on a 32" x 32" base and include a pump, cartridge filter and a chlorinator. Fully plumbed with Sch. 80 fittings and pipe including a bypass around the filter/chlorinator.



**Small Base Kits** 

| Part #  | Pump Included | Amps @ 115v | gpm Flow | Filter Size | Chlorinator | Base Included | Stocking Code | Ship Weight | List Price  |     |
|---------|---------------|-------------|----------|-------------|-------------|---------------|---------------|-------------|-------------|-----|
| SMC90S  | GV75S         | 8.8         | 70       | 90 sq. ft.  | No          | Small         | 61162491      | 50 lbs.     | \$1499.99 🛡 | - 🧯 |
| SMC120S | GV100S        | 10          | 90       | 120 sq. ft. | No          | Small         | 41270997      | 55 lbs.     | \$1639.99 🛡 |     |
| SMC90M  | GV100         | 12          | 120      | 90 sq. ft.  | Yes         | Medium        | 21317490      | 77 lbs.     | \$1699.99 🛡 |     |
| SMC120M | GV150         | 16          | 140      | 120 sq. ft. | Yes         | Medium        | 51441492      | 81 lbs.     | \$1859.99 🖤 |     |



### **Custom Skid Mount Cartridge Systems**

EasyPro® builds these skid systems in house allowing us to build to your exact needs. Typically a filtration system is combined with a large, high volume pump for projects needing high flows. Contact us with your needs and we will provide you a quote based on your requirements.

WeekEnding, Inc. (MI)



Part #

**PCF90** 

**PCF120** 

PCF90C

PCF120C

120 sq. ft. filter

# **Cartridge Filters**

10" x 34"

Replacement cartridge element, 90 sq. ft.

Replacement cartridge element, 120 sq. ft.

### Provides mechanical (not biological) filtration ideal for formal fountains The injection molded tank construction provides dependable corrosion-free performance • The filter is designed with a lock ring lid closer to make access for cleaning a snap · Cartridge with 100% polyester media provides long cleaning cycles resulting in longer life · Built-in air relief valve and pressure gauge • Equipped with 11/2" quick disconnect unions and large 11/2" drain plug for easy debris removal MAP Inlet/Outlet Size Description Ship Weight List Price Diameter x Height Max gpm Stocking Code 90 sq. ft. filter 10" x 28" 11/2" 70 6293032 18 lbs. \$366.29 11/5"

5361116

9131118

3180711

21 lbs.

5 lbs.

4 lbs.

\$451.39

\$163.89 🛡

\$225.89 🛡

95

-

\_



PCF120

# EASYPRO.COM

# Form<u>al Fountains</u>





# **Concrete Wall Skimmers**

### Rugged design with large filter basket

- Pours into concrete wall along perimeter of pool connects to external pump
- 2" fpt outlet to pump
- Cleanout lid can be secured with stainless screws and has adjustable height
- Throat extensions are available in 31/2" increments
- Can be used in tandem with floor drains

| -       |      | _    |
|---------|------|------|
|         | Δ    | 2    |
| PRO     | 41   |      |
| <br>PRO | IECI | ED / |
|         | n -  |      |

| Part # | Description             | Stocking<br>Code | Ship<br>Weight | List<br>Price |
|--------|-------------------------|------------------|----------------|---------------|
| FWS14  | Wall skimmer, 14" wide  | 4168472          | 12 lbs.        | \$210.59 🛡    |
| FWS14X | Throat extension, 31/2" | 921356           | 5 lbs.         | \$26.69 🛡     |

Chlorinator

### **Easy to install**

- This simple in-line chlorine feeder is designed to install in the return water line (after the filter)
- 1<sup>1</sup>/<sub>2</sub>" fpt inlet/outlet (unions not included)
- Built-in flow control to regulate chlorine levels in water
- Nine pound capacity

| Part # | Stocking | Ship   | List     |
|--------|----------|--------|----------|
|        | Code     | Weight | Price    |
| CHL9   | 4125991  | 5 lbs. | \$139.99 |

# Bronze "Eye Ball" Returns

# These jets are often used to create adequate flow and circulation in formal pools.

- Bronze water stop flange embeds in concrete wall eye ball threads into flange after pool is built
- 1<sup>1</sup>/<sub>2</sub>" fpt threaded inlet on flange
- Eye balls are adjustable 15° either way of center



Special order units, contact us for quote

# Wall Mount Fill/ Overflow Box

### Get the control you need

Adding water or draining excess rain water from formal fountains can be difficult without the use of one of these wall mounted boxes.

- 8" x 10" box buries flush in concrete sidewall
- ¾" fill line adds makeup water
- · 2" overflow drains off excess rain water
- · Stainless steel cover plate conceals box from pool



| Part # | Stocking Code | Ship Weight | List Price |
|--------|---------------|-------------|------------|
| WMB810 | 4299991       | 8 lbs.      | \$399.99   |



For more fountain options check out our Lake & Pond Catalog!

Call 800-448-3873 or go to our website easypro.com to get your copy today!







# **Bronze Spheres**

**EasyPro** 

### Create a stunning display with these bronze sphere nozzles

• Must be used in formal pools and with pumps having strainer baskets and/or cartridge filters inline to remove any debris from water

JCF**1970** 

- Available in 1", 11/2", 2" and 3" female pipe thread inlet sizes
- Stand pipe not included, source locally to meet desired height of sphere
- · Special order please allow 2-3 weeks for delivery



| Part # | Inlet Size | Spray Dimensions* | Flow Rate @ 30' head | Number of Arms | Arm Length | Center Ball Diameter | Stocking Code | Ship Weight | List Price  |           |
|--------|------------|-------------------|----------------------|----------------|------------|----------------------|---------------|-------------|-------------|-----------|
| BBS10  | 1"         | 23" diameter      | 8 to 33 gpm          | 30             | 8"         | 43⁄8"                | 3224993       | 10 lbs.     | \$299.99 🛡  | MAP       |
| BBS15  | 11⁄2"      | 39" diameter      | 12 to 54 gpm         | 41             | 12"        | 5"                   | 9374995       | 16 lbs.     | \$499.99 🛡  | PROTECTED |
| BBS20  | 2"         | 47" diameter      | 23 to 101 gpm        | 65             | 15½"       | 63/8"                | 8674997       | 32 lbs.     | \$899.99 🛡  | •         |
| BBS30  | 3"         | 70" diameter      | 45 to 198 gpm        | 105            | 231⁄2"     | 85⁄8"                | 51349992      | 69 lbs.     | \$1799.99 🛡 |           |
|        |            |                   |                      |                |            |                      |               |             |             |           |

\*Varies by height placement











**Riverside** Casino


(IA)

# **Arching Stream Fountain**

Add a touch of elegance to any pond, pool or formal fountain with these arching jets of water

- Flow range of 800 gph to 1500 gph recommended, can be installed with most small pumps
- A 6' to 10' arch with heights of 5' to 6' is ideal, longer arches can be made when installing indoors where there is no wind
- For use in clean water applications, internal sponge filters remove fine particles that can disturb flow - periodic cleaning of sponges is necessary to maintain proper flow
- 1" barbed inlet
- Color changing LED light has 16' power cord/transformer and remote control
- · Discounts available when purchasing multiple units, please call for more information

Kit includes pump, ball valve, fittings and 12' of tubing LED light remote control lets you choose and lock on any color or have it rotate through the colors



| Part # | Description  | Stocking Code | Ship Weight | List Price |     |
|--------|--|---------------|-------------|------------|-----|
| ELN75  | Arching Laminar stream fountain w/multi color LED & remote control           | 6415998       | 12 lbs.     | \$519.99 🛡 | MAP |
| ELN75K | Arching Laminar stream fountain kit (above) w/nozzle, 1000 gph pump & tubing | 3558799       | 20 lbs.     | \$713.59 🛡 |     |



NCE**1970** 

# **Smooth Jet Nozzles**

Use these nozzles to build custom spray rings



Nozzles can be installed vertically or at an angle. This feature has smooth jet nozzles surrounding frothy nozzles.



### FCJN Series

- Swivel base
- Built in flow adjustment screw allows you to easily change spray pattern
- Available in <sup>1</sup>/<sub>2</sub>" and <sup>3</sup>/<sub>4</sub>"
  Female threaded inlet



### AJN Series

- Swivel base
- Larger diameter orifice for better sprays in windy conditions
- Available in  $^1\!/\!4"$  and  $^1\!/\!2"$ 
  - Male threaded inlet

**SJN Series** 

- Swivel base
- Longest nozzle gives best arch — ideal for long distance sprays
- Available in 1/2" to 11/2"
- Female threaded inlet

|        |       | Nozzle            |     |      |     |      | Performa | ance Da | ta: |      |     |      |          |        |            |           |
|--------|-------|-------------------|-----|------|-----|------|----------|---------|-----|------|-----|------|----------|--------|------------|-----------|
|        | Inlet | Orifice           | 2   |      | 4   | P .  | 6        | 6'      | 8   | 3'   | 1   | 0'   | Stocking | Ship   |            |           |
| Part # | Size  | Size              | gpm | head | gpm | head | gpm      | head    | gpm | head | gpm | head | Code     | Weight | List Price |           |
| FCJN50 | 1⁄2"  | 1⁄4"              | .7  | 4'   | 2   | 7'   | 2.5      | 10'     | 4   | 12'  | -   | -    | 320997   | 1 lb.  | \$27.99 🛡  | MAP       |
| FCJN75 | 3⁄4"  | 5⁄16"             | 2.5 | 3'   | 3.5 | 5'   | 4        | 8'      | 6   | 10'  | 7   | 13'  | 241991   | 1 lb.  | \$55.99 🖤  | PROTECTED |
| AJN25  | 1⁄4"  | 1⁄8"              | .4  | 4'   | .6  | 6'   | .8       | 10'     | 1   | 12'  | -   | -    | 814995   | 1 lb.  | \$19.99 🛡  | •         |
| AJN50  | 1⁄2"  | 1⁄4"              | 1.5 | 4'   | 2.5 | 6'   | 3.1      | 10'     | 3.6 | 12'  | -   | -    | 423993   | 1 lb.  | \$31.99 🛡  |           |
| SJN50  | 1⁄2"  | <sup>3</sup> ⁄16" | 1   | 3'   | 2   | 5'   | 3        | 8'      | 5   | 11'  | -   | -    | 114997   | 1 lb.  | \$19.99 🛡  |           |
| SJN75  | 3⁄4"  | 1⁄4"              | 3   | 3'   | 4   | 5'   | 5        | 8'      | 7   | 11'  | 8   | 15'  | 624746   | 1 lb.  | \$32.99 🛡  |           |
| SJN100 | 1"    | 5⁄16"             | 5   | 3'   | 6   | 6'   | 8        | 8'      | 9   | 11'  | 11  | 14'  | 737491   | 2 lbs. | \$49.99 🛡  |           |
| SJN150 | 11⁄2" | 7⁄16"             | 8   | 3'   | 11  | 6'   | 15       | 8'      | 18  | 11'  | 21  | 15'  | 574992   | 2 lbs. | \$99.99 🛡  |           |

# Bronze Flush Mount Arching Jet Nozzle

### Designed to be poured flush into concrete or Porous Pave

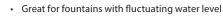
- Ideal for splash pads and formal pools
- Shoots a clear stream of water
- Adjustable eyeball can shoot straight up or be arched after installation
- Male threaded inlet





|        |       | Nozzle  |          | Pe       | rformance D | ata:     |          |        |            |           |
|--------|-------|---------|----------|----------|-------------|----------|----------|--------|------------|-----------|
|        | Inlet | Orifice | 2'       | 3'       | 4'          | 6'       | Stocking | Ship   |            |           |
| Part # | Size  | Size    | gpm head | gpm head | gpm head    | gpm head | Code     | Weight | List Price | MAP       |
| FMJ10  | 1"    | 3⁄8"    | 5 5'     | 6 6'     | 7 7'        | 8 8'     | 8104991  | 2 lbs. | \$139.99 🛡 | PROTECTED |

# **Stainless Steel Foam Jet Nozzle**



- Not water level dependent
- Overall size 21/2" diameter x 61/4" tall
- 1" male threaded inlet

| . male tineaded |          |          | Spray Height | t        |          |          | PROTECTED  |
|-----------------|----------|----------|--------------|----------|----------|----------|------------|
|                 | 1'       | 2'       | 4'           | 6'       | 8'       | Stocking | •          |
| Part #          | gpm head | gpm head | gpm head     | gpm head | gpm head | Code     | List Price |
| FJT10           | 13 2'    | 17 3'    | 22 5'        | 30 8'    | 34 22'   | 882496   | \$109.99 🛡 |







# **Bronze Frothy Nozzles**

- Popular nozzle produces a thick, foaming geyser that creates an eye catching column of spray, • often used in multiple nozzles, at different heights for a dramatic display
- Due to air being mixed with water at the nozzle, it is important that the water in the pool • stays at a constant level
- Built-in swivel allows nozzles to tilt up to 15° any direction ٠ Ilainht



|        |       |          |          | Spray Height: |          |          |          |         |            | and the second s |
|--------|-------|----------|----------|---------------|----------|----------|----------|---------|------------|--|
|        | Inlet | 2'       | 4'       | 6'            | 8'       | 12'      | Stocking | Ship    |            | Reflections  |
| Part # | Size  | gpm head | gpm head | gpm head      | gpm head | gpm head | Code     | Weight  | List Price | Water Light Stone  |
| FN1    | 1"    | 4 10'    | 8 14'    | 15 30'        | 20 44'   |          | 274991   | 2 lbs.  | \$99.99 🛡  | (IL)   |
| FN2    | 2"    | 28 7'    | 38 16'   | 42 23'        | 52 29'   | 64 38'   | 4172495  | 4 lbs.  | \$229.99 🛡 | MAP  |
| FN3    | 3"    |          | 51 13'   | 76 20'        | 91 25'   | 110 39'  | 1374997  | 11 lbs. | \$499.99 👹 |  |

# **Bronze Aerating Nozzles**

- Produces a narrow white water stream, swivel allows nozzle to tilt up to 15°
- Less water level dependent than Frothy (above) unique design allows water level to fluctuate a few inches without affecting performance

Coroy Holabt

· Female threaded inlet

| n                |  |
|------------------|--|
|                  |  |
| <b>8</b> 1<br>51 |  |

|        |       |          |          | opray nergin. |          |          |          |               |             | 1          |     |
|--------|-------|----------|----------|---------------|----------|----------|----------|---------------|-------------|------------|-----|
|        | Inlet | 2'       | 4'       | 6'            | 8'       | 12'      | 16'      |               |             |            |     |
| Part # | Size  | gpm head | gpm head | gpm head      | gpm head | gpm Head | gpm head | Stocking Code | Ship Weight | List Price |     |
| AN1    | 1"    | 8 5'     | 13 9'    | 15 11'        | 17 16'   |          |          | 965993        | 1 lb.       | \$87.99 🛡  | MAP |
| AN2    | 2"    | 16 8'    | 23 9'    | 30 13'        | 40 20'   | 47 30'   | 60 40'   | 6134998       | 3 lbs.      | \$179.99 🛡 | •   |

# **Bronze Waterbell Nozzles**

- Classic formal spray pattern
- Not water level dependent
- Female threaded inlet on WB10 •
- Male threaded inlet on WB20

| - | - |     |
|---|---|-----|
|   |   |     |
|   |   | -   |
|   |   |     |
|   |   |     |
|   |   |     |
|   |   |     |
|   |   |     |
|   |   |     |
| - |   |     |
|   |   | 100 |
| - |   |     |



|        |               |                         | Flow Data For:          |                         |         |        |             | Ward Strate | 5.46      |
|--------|---------------|-------------------------|-------------------------|-------------------------|---------|--------|-------------|-------------|-----------|
| Part # | Inlet<br>Size | 2' Diameter<br>gpm head | 3' Diameter<br>gpm head | 4' Diameter<br>gpm head | Stockin | g Code | Ship Weight | List Price  | •         |
| WB10   | 1" fpt        | 6 5'                    | 8 7'                    | 10 9'                   | 1599    | 997    | 2 lbs.      | \$79.99 🖤   | PROTECTED |
| WB20   | 2" mpt        | 10 5'                   | 13 7'                   | 16 9'                   | 6116    | 243    | 3 lbs.      | \$154.99 🖱  | •         |

# **PVC Spray Nozzles**

- Lower cost option to bronze nozzles with attractive white water columns
- Not water level dependent, has npt threaded inlets
- Available in two rocket and two umbrella spray patterns
- Same reliable nozzle used in the EasyPro® • AquaFloat<sup>™</sup> Floating Fountain











Wide Umbrella

Pondering

Waters (MI)

Narrow Umbrella

|        | Inlet | Spray           | 4'       | 6'       | 8'       | 12'      | 16'      | Stocking | Ship   |            |            |
|--------|-------|-----------------|----------|----------|----------|----------|----------|----------|--------|------------|------------|
| Part # | Size  | Pattern         | gpm head | Code     | Weight | List Price |            |
| SCFRN  | 2"    | Rocket          | 35 8'    | 40 10'   | 45 13'   | 55 16'   | 65 23'   | 344998   | 3 lbs. | \$59.99 🛡  | M.<br>PROT |
| SCFRN3 | 3"    | Rocket          | 63 8'    | 81 10'   | 91 13'   | 105 16'  | 128 25'  | 565992   | 5 lbs. | \$87.99 🛡  |            |
| SCFWU  | 2"    | Wide Umbrella   | 62 11'   | 77 14'   | 82 19'   |          |          | 944991   | 3 lbs. | \$59.99 🛡  |            |
| SCFNU  | 2"    | Narrow Umbrella | 62 11'   | 77 14'   | 82 19'   |          |          | 444997   | 3 lbs. | \$59.99 🛡  |            |

Spray Height:







# **Fixed Jet Three Tier Nozzle**

- Multi-tier display
- More defined streams than 3TN15
- Not water level dependent
- Female threaded inlet



|        | A ACCOUNT OF A COUNTY |          | Flow Da  | ata For: |          |               |             |            |           |
|--------|-----------------------|----------|----------|----------|----------|---------------|-------------|------------|-----------|
|        | Inlet                 | 4' High  | 6' High  | 8' High  | 10' High |               |             |            |           |
| Part # | Size                  | gpm head | gpm head | gpm head | gpm head | Stocking Code | Ship Weight | List Price | MAP       |
| ASJ15  | 1½"                   | 20 7'    | 24 9'    | 30 12'   | 25 15'   | 5119991       | 2 lbs.      | \$159.99 🛡 | PROTECTED |



# **Bronze Multi-Spray Nozzles**

- Circular spray with hundreds of water droplets, an impressive display without a lot of sound
- Not water level dependent
- Use adequate screening on pump inlet to prevent debris from plugging nozzles
- Female threaded inlet



FI1V

|        | Flow Data For: |          |          |          |               |             |            |           |  |  |
|--------|----------------|----------|----------|----------|---------------|-------------|------------|-----------|--|--|
|        | Inlet          | 2' High  | 4' High  | 6' high  |               |             |            |           |  |  |
| Part # | Size           | gpm head | gpm head | gpm head | Stocking Code | Ship Weight | List Price |           |  |  |
| MS10   | 1"             | 6 4'     | 11 7'    | 14 10'   | 863745        | 2 lbs.      | \$84.99 🛡  | MAP       |  |  |
| MS20   | 2"             | 11 9'    | 16 15'   | 21 24'   | 482491        | 3 lbs.      | \$109.99 🖤 | PROTECTED |  |  |



### **Bronze Fan Jet Nozzles**

- Narrow or wide display
- Not water level dependent
- Screening required to prevent plugging
- Swivel base allows 15° tilting only on FJ1N
- Female threaded inlet





# **Bronze Three Tier Nozzles**

- Nozzle is not water level dependent
- Use adequate screening on pump inlet to prevent debris from plugging nozzles

Porformanoo Data For

Female threaded inlet



| Part # | Inlet<br>Size | <b>2' High</b><br>gpm head | <b>4' High</b><br>gpm head | 6' High<br>gpm head | <b>8' High</b><br>gpm head | Stocking<br>Code | Ship<br>Weight | List Price |           |
|--------|---------------|----------------------------|----------------------------|---------------------|----------------------------|------------------|----------------|------------|-----------|
| 3TN07  | 3⁄4"          | 10 5'                      | 15 8'                      | 22 11'              |                            | 248749           | 1 lb.          | \$64.99 🛡  | MAP       |
| 3TN15  | 11⁄2"         | 15 10'                     | 20 14'                     | 30 20'              | 40 25'                     | 482495           | 2 lbs.         | \$109.99 🛡 | PROTECTED |





# **Brilliant LED Fountain Lights**

These IP68 rated stainless steel lights are designed to slide over top of fountain stand pipes and illuminate formal water features, they can also be used in waterfalls and ponds.

- 15' power cords
- 12v power, use with EasyPro<sup>®</sup> transformers on page 56
- Adjustable lights can be mounted at desired height on stand pipe and secured in place with stainless mounting screws (included)
- 2800-3000 K warm white LED •

Bright LED lights can be attached directly to fountain stand pipes!



Warranty



UJ4B

List Price

| Part # | Description            | Fits PVC Stand Pipe                      | Light Dimensions     | Stocking Code | Ship Weight | List Price |           |
|--------|------------------------|--|----------------------|---------------|-------------|------------|-----------|
| BFL9   | 9 watt fountain light  | 1" diameter                              | 6½" dia. x 2%" h     | 2153674       | 5 lbs.      | \$204.89 🛡 | MAP       |
| BFL12  | 12 watt fountain light | 1 <sup>1</sup> / <sub>2</sub> " diameter | 71⁄8" dia. x 31⁄8" h | 3207379       | 6 lbs.      | \$276.49 🖤 | PROTECTED |
| BFL18  | 18 watt fountain light | 2" diameter                              | 77%" dia. x 31%" h   | 6245028       | 7 lbs.      | \$326.69 🛡 | v         |

# **Bronze Underwater Junction Boxes**

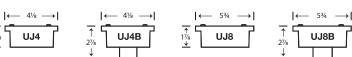
- Connect multiple fountain lights to a single power supply with these bronze junction boxes
- Available in two sizes four or eight outlet .
- Also available with solid bottom or built-in 1" threaded . inlet in bottom which can thread onto BWF10 bronze flange (below), once installed fill with junction box potting compound (sold separately)
- . UJC fills one UJ8 or two UJ4 boxes Not for use in swimming pools

Description

1∛8

Part #

UJ4





Shin Weight

| ↑<br>1%<br>¥ UJ8 | Stocking Code |
|------------------|---------------|
| a hattam inlat   | 5140002       |

| i ai t # | Description                                    | Stocking Outc | Ship weight | LISTING    |           |
|----------|--|---------------|-------------|------------|-----------|
| UJ4      | Four outlet junction box, no bottom inlet      | 5149992       | 3 lbs.      | \$199.99 🖱 | MAP       |
| UJ4B     | Four outlet junction box, 1" fpt bottom inlet  | 6172493       | 3 lbs.      | \$229.99 🛡 | PROTECTED |
| UJ8      | Eight outlet junction box, no bottom inlet     | 1247496       | 5 lbs.      | \$329.99 🛡 |           |
| UJ8B     | Eight outlet junction box, 1" fpt bottom inlet | 9262497       | 5 lbs.      | \$349.99 🛡 |           |
| JLO      | Potting Compound                               | 847084        | 1 lb.       | \$55.39    |           |
|          |  |               |             |            |           |

# Waterstop Concrete Flanges

- See cross section on page 122 item #3, for typical installation location
- Schedule 80 PVC for maximum durability .
- Flange prevents water from seeping through concrete
- Available in 11/2" to 8" sizes
- Also available in 1" bronze style with male . threaded ends for mounting bronze electrical junction box (above)



| Part # | Size/Description | Overall Length | Stocking Code | Ship Weight | List Price |                        |
|--------|------------------|----------------|---------------|-------------|------------|------------------------|
| EWF15  | 1½" PVC flange   | 7½"            | 172496        | 2 lbs.      | \$99.99 🛡  | MAP<br>PROTECTED BWF10 |
| EWF20  | 2" PVC flange    | 8"             | 494247        | 2 lbs.      | \$129.99 🛡 | 1 T                    |
| EWF30  | 3" PVC flange    | 10"            | 3141012       | 4 lbs.      | \$194.49 🛡 |                        |
| EWF40  | 4" PVC flange    | 12"            | 6172253       | 5 lbs.      | \$237.59 🛡 |                        |
| EWF60  | 6" PVC flange    | 14"            | 9260788       | 9 lbs.      | \$359.69 🖤 |                        |
| EWF80  | 8" PVC flange    | 20"            | 4376994       | 14 lbs.     | \$519.99 🖤 | 5.0                    |
| BWF10  | 1" Bronze flange | 10"            | 5174125       | 2 lbs.      | \$198.99   |                        |



# Lake & Pond Aeration



The "engine" that drives everything within a body of water is the presence of oxygen in proper levels. Ponds and lakes are valuable natural resources. They add beauty to the landscape, provide recreation and are a habitat for fish and wildlife. A natural body of water is a complex biological, chemical and physical community. The quality of the water determines the health of the entire community and the aquatic organisms living within the system ... from microscopic bacteria to the largest fish!

The "engine" that drives everything within a body of water is the presence of oxygen in proper levels. A pond's condition deteriorates when its bottom environment cannot support aquatic life. The bottom is where the most oxygen is consumed and the farthest from the surface

where it is replenished. Without adequate oxygen at the bottom, beneficial bacteria do not break down the organic waste. This results in increased layers of sediment (muck) along the pond bottom. Simply put, without oxygen a pond cannot clean itself!

- Warm, typically oxygen-rich
- Recurrent surface scum
- Floating weed masses
- Zone of decreasing water temperature
- Zone of decreasing dissolved oxygen
- · Zone completely void of oxygen
- Cold water temperature
- Accumulating organic muck
- Weeds prevalent
- Unusable by fish and all aerobic organisms

800-448-3873



- Uniform temperatures
- Uniform oxygen levels
- Fish can use the entire pond all year long
- Improved water clarity
- Reversed aging effects
- · Improved natural pond bacteria populations
- Improved fish habitat
- Less organic material accumulation
- · Protection from winter and summer fish kills
- An enhanced pond ecosystem
- Reduced surface scum build-up
- · A better swimming and recreation area

### We can get you the results you're looking for.

Aeration Installing aeration to your pond or lake is the single **most** valuable water management and water maintenance strategy a person can implement. The movement of oxygenated water from the bottom up provides a **long** list of benefits to your water. Ponds and lakes age — the older a body of water, the higher the organic muck load and the higher total oxygen demand (TOD). Aeration can stop, and even reverse, the effects of aging. Oxygen is the "fuel for the engine" that drives all biological and chemical processes in your water.

**Beneficial Bacteria** Adding bacteria on a regular basis will improve water quality and clarity, reduce odors, improve oxygen levels and create a better environment for fish and other aquatic life. Combining aeration with additional bacteria is a proven method of reversing the aging process mentioned above. Supplementing your pond with natural bacteria to help reduce sludge build-up is a widely used practice.

**Weed and Algae Controls** There are a wide variety of treatment products available to safely control aquatic weeds and algae in lakes and ponds. These tested and approved products are a safe, quick way to gain control of water infested with undesirables or too many plants. The use of these products is a good short term solution to a problem, however, to gain long term control you should look at the overall ecosystem and determine the source of the problem. Often aeration and/or the use of bacteria will greatly improve the system and use of aquatic chemical herbicides can be reduced.

### The aeration products show in this catalog are only a small sampling of what we offer. See our Lake & Pond Management Catalog for our complete aeration line!

EasyPro<sup>®</sup> is a leader in the field of lake and pond management. Combined, our sales staff has over 150 years of lake and pond management experience — we can assist you in developing a management plan for nearly any application, from small farm ponds to large lakes.

We offer everything you need to monitor, treat and maintain earthen ponds and lakes. From testing equipment to weed/algae treatments to aeration systems, our experienced staff is happy to help with any management need.





# **Lake & Pond Aeration**

### The amount of surface area an aeration system will effectively cover is greatly dependent on two factors - depth and shape.

### Depth

The diagram to the right shows how much surface area is effectively aerated per air diffuser at various depths:

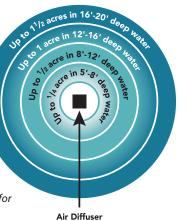
### Example

Our PA34 pond aerator would aerate only 1/8 of an acre if operated in 4' deep water, while aerating up to 11/2 acres if operating in 16' - 20' of water.

Ponds that are irregular or odd shaped will also reduce size of aeration area call our technical assistance department for additional help.

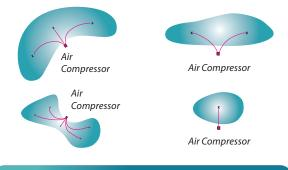
> The deeper an air diffuser is located, the more "boiling action" it will create and a larger area will be aerated.

### **Decking Dictor Systems**



### Shape

Pond shape affects the amount of diffusers needed. Irregular shaped ponds require multiple diffusers to adequately aerate entire water column.



A unique shaped pond or lake will require more diffusers to cover the same surface area.

| KOCKING     | J Piston Sys | tems               |              | . 12 <sup>1</sup> Da                      | 16LD-          |
|-------------|--------------|--------------------|--------------|---|----------------|
| Base Part # | Horse Power  | Diffusers Included | 5' - 8' Deep | 8' - 12' Deep                             | 12' - 16' Deep |
| PA34        | 1/4 hp       | 1 or 2             | up to ¼ acre | up to ½ acre                              | up to 1 acre   |
| PA65        | 1/2 hp       | 2                  | up to ½ acre | up to 1 acre                              | up to 2 acres  |
| PA66        | 1/2 hp       | 3                  | up to ¾ acre | up to 1 <sup>1</sup> / <sub>2</sub> acres | up to 3 acres  |
| PA86        | 3/4 hp       | 4                  | up to 1 acre | up to 2 acres                             | up to 4 acres  |



# **Aeration Kits** for Shallow Ponds

### For ponds 7' deep or less these linear powered aeration systems are a great choice

- Extremely energy efficient
- Very quiet operation
- Long lasting, oil free design
- Weather resistant enclosures can be used outdoors, for maximum longevity use additional protection from elements
- Now with self weighted diffusers for easier installation
- Three year warranty on compressors, five years on tubing/diffusers

Choose from either single or double diffuser system. Single diffuser is ideal for round or regular shaped ponds. Use the dual diffuser system for long and narrow or irregular shaped ponds. Both kits include Quick Sink tubing for easy installation.



| Part #        | Description                                     | <sup>1</sup> / <sub>2</sub> " Quick Sink Tubing | Stocking Code | Ship Weight | List Price | _                      |
|---------------|---|---|---------------|-------------|------------|------------------------|
| <b>PA6SWN</b> | Single diffuser system with KLC60 compressor    | 50'   | 1374998       | 22, 27 lbs. | \$499.99 🛡 | ASSEMBLED<br>W THE USA |
| PA8SWN        | Double diffuser system with KLC80 compressor    | 100'  | 7599994       | 28, 60 lbs. | \$799.99 🛡 | IN THE USA             |
| Shallow w     | ater diaphram repair kits                       |   |               |             |            | PROTECTED              |
| KLC68DK       | Diaphram repair kit for KLC60/KLC80 compressors | —   | 546127        | 1 lb.       | \$61.49 🛡  |                        |
| KLC468F       | Filter replacement for KLC60/KLC80 compressors  | —   | 64421         | 1 lb.       | \$5.89 🛡   |                        |

# Lake & Pond Aeration



### AERATE UP TO 1 ACRE

### <sup>1</sup>⁄<sub>4</sub> acre at 5'-8' deep <sup>1</sup>⁄<sub>2</sub> acre at 8'-12' deep 1 acre at 12'-16' deep

### ONE DIFFUSER SYSTEMS

# SYSTEMS



# PA34

### One Diffuser Systems

- 1/4 hp Stratus SRC Gen 2 compressor with two year warranty
- Outlet assembly with pressure relief
- 100' of ¾" Quick Sink tubing for systems shown
- Typical operation cost of \$0.40 per 24 hours at .09¢ per kWh, actual cost may vary

### With self-weighted diffusers



# #Sentinel

Sentinel Deluxe Systems include a lockable steel cabinet with compressor, airlines, plumbing, pressure gauge, cooling fan and electrical outlet installed.

• Either SC18 - 18" ground/post mount or SC22 - 22" ground cabinet

### With self-weighted diffusers



| Part #        | Description   | Compressor | Diffuser | 3/8" Quick<br>Sink Tubing | Approx. Air<br>per Diffuser | Cabinet | Stocking<br>Code | Ship<br>Weight (Ibs) | List Price                |
|---------------|---------------|------------|----------|---------------------------|-----------------------------|---------|------------------|----------------------|---------------------------|
| PA34W         | Basic System  | SRC25      | (1) QS1  | 100'                      | 2.3 cfm                     | _       | 8637496          | 34                   | \$849.99 🛡<br>\$1342.59 🖤 |
| PA34DP        | Deluxe System | SRC25      | (1) QS1  | 100'                      | 2.3 cfm                     | SC18    | 21009429         | 38, 34               | \$1342.59 🛡 💆             |
| PA34D         | Deluxe System | SRC25      | (1) QS1  | 100'                      | 2.3 cfm                     | SC22    | 51202187         | 63, 29               | \$1599.59 🖱 🗰             |
| AILL: += 11 F |               |            | 4        |                           |                             |         |                  |                      | DEALER P                  |

All kits 115v, add "2" behind part number for 230v motor

### AERATE UP TO 2 ACRES

PA65W

tratus

# PA34-2 and PA65

### Two Diffuser Systems

 Stratus SRC Gen 2 compressor with two year warranty

1/2 acre at 5'-8' deep

1 acre at 8'-12' deep

2 acres at 12'-16' deep

- Two valve manifold assembly with pressure relief
- Tubing purchased separately for PA34-2 systems
- 200' of ¾" Quick Sink tubing for PA65 systems shown
- Typical operation cost: PA34-2: of \$0.40 per 24 hours at .09¢ per kWh, actual cost may vary

PA65: of \$0.86 per 24 hours at .09¢ per kWh, actual cost may vary

### With self-weighted diffusers

### TWO DIFFUSER SYSTEMS



# #Sentinel

Sentinel Deluxe Systems include a lockable steel cabinet with compressor, airlines, plumbing, pressure gauge, cooling fan and electrical outlet installed.

• Either SC18 - 18" ground/post mount or SC22 - 22" ground cabinet

### With self-weighted diffusers



| Part #   | Description   | Compressor | Diffuser | 3/8" Quick<br>Sink Tubing | Approx. Air<br>per Diffuser | Cabinet | Stocking<br>Code | Ship<br>Weight (Ibs) | List Price             |
|----------|---------------|------------|----------|---------------------------|-----------------------------|---------|------------------|----------------------|------------------------|
| PA34-2   | Basic System  | SRC25      | (2) QS1  | —                         | 1.1 cfm                     | —       | 8704997          | 36                   | \$939.99 🖤 🗱 \$1429.99 |
| PA34-2DP | Deluxe System | SRC25      | (2) QS1  | —                         | 1.1 cfm                     | SC18    | 21074979         | 42, 19               | \$1429.99 🖤 🚾          |
| PA34-2D  | Deluxe System | SRC25      | (2) QS1  |                           | 1.1 cfm                     | SC22    | 51267737         | 63, 19               | \$1686.99 C MAP        |
| PA65W    | Basic System  | SRC50      | (2) QS2  | 200'                      | 2.2 cfm                     | _       | 21051793         | 25, 70               | \$1402.39 🖤 PROTECTED  |
| PA65DP   | Deluxe System | SRC50      | (2) QS2  | 200'                      | 2.2 cfm                     | SC18    | 91421774         | 46, 70               | \$1892.39 🖤 🍼          |
| PA65D    | Deluxe System | SRC50      | (2) QS2  | 200'                      | 2.2 cfm                     | SC22    | 71614538         | 69, 70               | \$2149.39 🖤            |

All kits 115v, add "2" behind part number for 230v motor

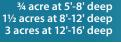
Two year warranty on Stratus SRC series compressor, five year warranty on tubing, diffusers and cabinets. Available as basic and Sentinel deluxe systems.





### AERATE UP TO 3 ACRES

EasyPro<sup>®</sup>



# THREE DIFFUSER



### PA66 and PA83 Three Diffuser Systems

INCE1970

- Stratus SRC Gen 2 compressor with two year warranty
- Three valve manifold assembly with pressure relief
- 300' of ¾" Quick Sink tubing for systems shown
- Typical operation cost:

PA66: of \$0.86 per 24 hours at .09¢ per kWh, actual cost may vary

PA83: of \$1.10 per 24 hours at .09¢ per kWh, actual cost may vary

With self-weighted diffusers



# #Sentinel

Sentinel Deluxe Systems include a lockable steel cabinet with compressor, airlines, plumbing, pressure gauge, cooling fan and electrical outlet installed.

- SC18 18" ground/post mount or SC22 22" ground cabinet for PA66 systems
- SC22 22" ground cabinet for PA83 systems

### With self weighted diffusers

PA83D



Post Mount Option

|                 |                         |                 |          | 0/011 Outole              | Ammuny A:#                  |         | Checking         | Chin                 | 0           | ption                  |
|-----------------|-------------------------|-----------------|----------|---------------------------|-----------------------------|---------|------------------|----------------------|-------------|------------------------|
| Part #          | Description             | Compressor      | Diffuser | 3/8" Quick<br>Sink Tubing | Approx. Air<br>per Diffuser | Cabinet | Stocking<br>Code | Ship<br>Weight (Ibs) | List Price  |                        |
| PA66W           | Basic System            | SRC50           | (3) QS2  | 300'                      | 1.5 cfm                     | _       | 81275976         | 38, 25, 69           | \$1701.29 🛡 | ASSEMBLED<br>W THE USA |
| PA66DP          | Deluxe System           | SRC50           | (3) QS2  | 300'                      | 1.5 cfm                     | SC18    | 91651952         | 46, 33, 69           | \$2199.29 🛡 | IN THE USA             |
| PA66D           | Deluxe System           | SRC50           | (3) QS2  | 300'                      | 1.5 cfm                     | SC22    | 21846963         | 69, 33, 69           | \$2459.29 🛡 | MAP                    |
| PA83W           | Basic System            | SRC75           | (3) QS2  | 300'                      | 2.1 cfm                     | —       | 71469775         | 29, 69, 33           | \$1959.69 🛡 | PROTECTED              |
| PA83D           | Deluxe System           | SRC75           | (3) QS2  | 300'                      | 2.1 cfm                     | SC22    | 52040766         | 70, 69, 33           | \$2717.69 🛡 |                        |
| All Lite 11 Fre | add "", babind nart nun | abox for 220 um | tor      |                           |                             |         |                  |                      |             |                        |

All kits 115v, add "2" behind part number for 230v motor

tratus

### AERATE UP TO 4 ACRES

### PA86 Four Diffuser Systems

- 3/4 hp Stratus SRC Gen 2 compressor with two year warranty
- Four valve manifold assembly with pressure relief

1 acre at 5'-8' deep

2 acres at 8'-12' deep

4 acres at 12'-16' deep

- 600' of ¾" Quick Sink tubing for systems shown
- Typical operation cost of \$1.10 per 24 hours at .09¢ per kWh, actual cost may vary
- With self-weighted diffusers

SYSTEMS

FOUR DIFFUSER

# Sentine

Sentinel Deluxe Systems include a lockable steel cabinet with compressor, airlines, plumbing, pressure gauge, cooling fan and electrical outlet installed.

SC22 - 22" ground cabinet for PA86 systems

PA86D

With self-weighted diffusers

3/8" Quick Approx. Air Stocking Ship Part # Description Compressor Diffuser Sink Tubing per Diffuser Cabinet Code Weight (lbs) List Price SRC75 **PA86W** (4) QS2 600' 1.6 cfm 81867126 33, 44, 69, 69 \$2489.49 **Basic System** PA86D SRC75 (4) QS2 600' 1.6 cfm SC22 72432119 73, 44, 69, 69 \$3239.49 **Deluxe System** 

All kits 115v, add "2" behind part number for 230v motor

PA86W

Two year warranty on Stratus SRC series compressor, five year warranty on tubing, diffusers and cabinets. Available as basic and Sentinel deluxe systems.


EasyPro® manufactures diffused aeration systems from simple, basic systems to complete, deluxe systems. See our full line in our Lake & Pond Catalog. Contact us for more information!



# Aqua Fountain. 1/2 hp & 1 hp Aqua Fountains







Wide Umbrella Nozzle



Narrow Umbrella Nozzle (Sold Separately)

# For over 25 years Aqua Fountains have proven themselves to be reliable, affordable and attractive!

- Long lasting, energy efficient motor designed for continuous duty operation, with built in thermal and over current protection
- Floats are made from high density foam and protected by a decorative float cover
- · Intake screens are aluminum and prevent leaves, algae, sticks, etc. from plugging pump
- 30" minimum operating depth
- 115v units come with timer and GFI; 230v units include timer only, purchase GFI locally
- · Pre-assembled and ready to install

### Fountains include rocket and umbrella nozzles. Purchase narrow umbrella separately below.

GFI with timer included on all 115v models 230v units now include timer only panel, without GFI



|                         | Part #      | hp  | Power Cord<br>Length/Gauge | Voltage<br>/Amps | Rocket Spray<br>Dimensions | Wide Umbrella<br>Dimensions | Stocking<br>Code | Ship Weight | List Price  |
|-------------------------|-------------|-----|----------------------------|------------------|----------------------------|-----------------------------|------------------|-------------|-------------|
| ASSEMBLED<br>IN THE USA | 1/2 hp, 115 | v   |                            |                  |                            |                             |                  |             |             |
| IN THE USA              | AF50        | 1/2 | 100'/12 ga.                | 115/7.0          | 8' H x 2' dia.             | 6' H x 15' dia.             | 41201243         | 59 lbs.     | \$1549.99 🛡 |
|                         | AF5015      | 1/2 | 150'/12 ga.                | 115/7.0          | 8' H x 2' dia.             | 6' H x 15' dia.             | 81294245         | 67 lbs.     | \$1669.99 🖤 |
|                         | AF5020      | 1/2 | 200'/10 ga.                | 115/7.0          | 8' H x 2' dia.             | 6' H x 15' dia.             | 11704992         | 102 lbs.    | \$2199.99 🛡 |
| <u> </u>                | 1 hp, 115v  |     |                            |                  |                            |                             |                  |             |             |
| PROTECTED               | AF100       | 1   | 100'/12 ga.                | 115/11.0         | 16' H x 5' dia.            | 8' H x 26' dia.             | 71441497         | 82 lbs.     | \$1859.99 🛡 |
| PROTECTED               | AF10015     | 1   | 150'/10 ga.                | 115/11.0         | 16' H x 5' dia.            | 8' H x 26' dia.             | 21805743         | 110 lbs.    | \$2329.99 🖤 |
| •                       | AF10020     | 1   | 200'/10 ga.                | 115/11.0         | 16' H x 5' dia.            | 8' H x 26' dia.             | 31976247         | 125 lbs.    | \$2549.99 🛡 |
|                         | 1 hp, 230v  |     |                            |                  |                            |                             |                  |             |             |
|                         | AF1002*     | 1   | 100'/12 ga.                | 230/5.5          | 16' H x 5' dia.            | 8' H x 26' dia.             | 81441496         | 78 lbs.     | \$1859.99 🛡 |
|                         | AF100215*   | 1   | 150'/12 ga.                | 230/5.5          | 16' H x 5' dia.            | 8' H x 26' dia.             | 21518994         | 90 lbs.     | \$1959.99 🛡 |
|                         | AF100220*   | 1   | 200'/12 ga.                | 230/5.5          | 16' H x 5' dia.            | 8' H x 26' dia.             | 51619743         | 98 lbs.     | \$2089.99 🛡 |
|                         | AF100225*   | 1   | 250'/12 ga.                | 230/5.5          | 16' H x 5' dia.            | 8' H x 26' dia.             | 91704991         | 106 lbs.    | \$2199.99 🖤 |
|                         | SCFNU       | Nar | row umbrella noz           | zzle only        |                            |                             | 544992           | 3 lbs.      | \$59.99 🛡   |

\*230 volt fountains only have timer. GFI must be purchased locally.

×134<sup>+</sup>





# AquaShine Color Changing Fountain Light Kits

### Brilliant color changing lights are sure to make your fountain dazzle long after the sun goes down!

- Stainless steel 17 watt lights have both true warm white diodes and color changing diodes
- Quick connect plugs on controller, cables and lights for easy assembly •
- Stainless steel mounting brackets and hardware •
- Weather resistant digital timer/controller with remote control makes selecting a color and adjusting the brightness easy.
- Remote control works up to 1000' away!
- Red, green, blue, warm white, lavender, cyan and yellow-green solid colors plus several pre-programmed sequences with additional colors. 3 Year Warranty
- 4 and 6 light kits available. Call for details.



Shown on Kasco hp Fountain

2 Light Kit Shown on EasyPro® 1 hp AquaFountain

Shown with the . Aqua Fountain Narrow Umbrella Fountain sold on page 134

P

| Part #   | Description                                     | Power Cord | Stocking Code | Ship Weight | List Price  |        |
|----------|---|------------|---------------|-------------|-------------|--------|
| RGB2-100 | 2 RGBW LED Light Kit for fountains up to 3/4 hp | 100'       | 4906748       | 16,12 lbs.  | \$1169.99 🛡 | MA     |
| RGB2-150 | 2 RGBW LED Light Kit for fountains up to 3/4 hp | 150'       | 71030743      | 16,18 lbs.  | \$1329.99 🛡 | PROTEC |
| RGB2-200 | 2 RGBW LED Light Kit for fountains up to 3/4 hp | 200'       | 21154746      | 16, 23 lbs. | \$1489.99 🛡 |        |
| RGB3-100 | 3 RGBW LED Light Kit for fountains up to 2 hp   | 100'       | 51115991      | 18,12 lbs.  | \$1439.99 🛡 |        |
| RGB3-150 | 3 RGBW LED Light Kit for fountains up to 2 hp   | 150'       | 11239995      | 18,18 lbs.  | \$1599.99 🛡 |        |
| RGB3-200 | 3 RGBW LED Light Kit for fountains up to 2 hp   | 200'       | 71340743      | 18, 23 lbs. | \$1729.99 🛡 |        |



Shown on the Kasco 1 hp Fountain



# hine Stainless Steel Marm White Light Kits Multiple LED Fountain Lights

### All stainless steel fixtures and mounting brackets

3 Year Warranty

These kits replace our previous SLK fountain lights and feature a number of upgrades.

- 11 watt stainless steel lights have quick-connect power cords longer cord lengths are available
- Weather resistant digital timer/controller with built-in voltage regulator can be used with cords up to 300'.
- All power cords, splitters and lights can be changed or replaced easily using modular quick • connect components
- 4 and 6 light kits available. Call for details

| - + und o ligi | it kits available. can for actails.        | Power | Stocking | Ship        |              |
|----------------|--|-------|----------|-------------|--------------|
| Part #         | Description                                | Cord  | Code     | Weight      | List Price   |
| WFL2-100       | 2 LED Light Kit for fountains up to 3/4 hp | 100'  | 4650998  | 11, 12 lbs. | \$839.99 🛡 🚺 |
| WFL2-150       | 2 LED Light Kit for fountains up to 3/4 hp | 150'  | 7720743  | 11, 18 lbs. | \$929.99 🖤 🎽 |
| WFL2-200       | 2 LED Light Kit for fountains up to 3/4 hp | 200'  | 2774992  | 11, 23 lbs. | \$999.99 🖤   |
| WFL3-100       | 3 LED Light Kit for fountains up to 2 hp   | 100'  | 5829241  | 14, 12 lbs. | \$1069.99 🛡  |
| WFL3-150       | 3 LED Light Kit for fountains up to 2 hp   | 150'  | 1891245  | 14, 18 lbs. | \$1149.99 🛡  |
| WFL3-200       | 3 LED Light Kit for fountains up to 2 hp   | 200'  | 7953243  | 14, 23 lbs. | \$1229.99 🛡  |
|                |  |       |          |             |              |

# EASYPRO.COM

ЛАР

# Lake & Pond Algaecides & Herbicides SIN

There are a wide variety of treatment products available to safely control aquatic weeds and algae in lakes and ponds. These tested and approved products are a safe, quick way to gain control of water infested with undesirables or too many plants. The use of these products is a good short term solution to a problem, however, to gain long term control you should look at the overall ecosystem and determine the source of the problem. Often aeration and/or the use of bacteria will greatly improve the system and use of aquatic chemical herbicides can be reduced. <sup>†</sup>Always refer to label for exact manufacturer's dosage rates and instructions



### **Cutrine-Plus® Liquid**

- A chelated copper algaecide that is safer to use than copper sulfate
- Use for surface or suspended algae
- Apply by sprayer to surface, for best results use with activator (see below)

Dosage Rate<sup>†</sup> 0.6 to 3 gallons per acre-foot

Weight

12 lbs.

Price

\$47.99

EasyPro

| tivator (see | below) |          |      |      |
|--------------|--------|----------|------|------|
|              |        |          |      |      |
| EPA          | Case   | Stocking | Ship | List |

Code

437717

|       | No. of Concession, Name |
|-------|-------------------------|
| Cutri | ine Plus                |
|       |                         |
|       | Mark of Parlington      |
|       |                         |
| -     |                         |
|       | Divert PLAN             |

### **Cutrine Plus® Granular**

Description

Cutrine Liquid, 1 gallon

• The granular form of Cutrine

Part #

CPL

- For bottom filamentous algae: 20 to 60 pounds per surface acre
- For chara: 30 to 90 pounds per surface acre

| Dosage Rate <sup>+</sup> |
|--------------------------|
| 20 to 90 pounds per      |
| surface acre             |

Dosage Rate<sup>+</sup>

0.6 to 3 gallons per acre-foot

|        |                              |                   |                  |                  | THE US         | CASE DISCOUNT |
|--------|------------------------------|-------------------|------------------|------------------|----------------|---------------|
| Part # | Description                  | EPA<br>Registered | Case<br>Quantity | Stocking<br>Code | Ship<br>Weight | List<br>Price |
| CPG1   | Cutrine Granular, 12 lb. jug | Yes               | 4                | 841376           | 14 lbs.        | \$53.89       |
| CPG3   | Cutrine Granular, 30 lb. bag | Yes               | 3                | 586853           | 32 lbs.        | \$113.09      |

Registered

Yes

Quantity

4



800-448-3873

### Cutrine<sup>®</sup> Ultra Liquid

- Ideal for thick walled filamentous algae, colonial planktonic algae and chara
- No water use restrictions
- Dilute and apply by sprayer for best results
- Surfactant/activator mixed in already no need for additional mixing
- Available in 2.5 gallon containers

|         |                            |                   |                  |                  | UNE US         | CASE DISCOURT |
|---------|----------------------------|-------------------|------------------|------------------|----------------|---------------|
| Part #  | Description                | EPA<br>Registered | Case<br>Quantity | Stocking<br>Code | Ship<br>Weight | List<br>Price |
| CPLU25* | Cutrine Ultra, 2.5 gallons | Yes               | 2                | 7104056          | 26 lbs.        | \$125.89      |
| ***     |                            | 1 : 1100          |                  |                  |                |               |

\*Must ship as hazardous material with additional charges via UPS or motor freight.

*†Always refer to label for exact manufacturer's dosage rates and instructions.* 

**Dosage Rate<sup>†</sup>** 

108-270 pounds per

acre-foot

**5%** 

### **Hydrothol**<sup>®</sup>

**Easy**Pro

This granular is a fast acting, contact herbicide effective on a variety of aquatic weeds including milfoil, coontail, hydrilla, sago pondweed, leafy pondweed, curly leaf pondweed and others. Use as a spot treatment early in the season when plants are young and easier to treat.

|               |                                 |                   |                  |                  |                | The USP CASE DISCOUND |
|---------------|---------------------------------|-------------------|------------------|------------------|----------------|-----------------------|
| Part #        | Description                     | EPA<br>Registered | Case<br>Quantity | Stocking<br>Code | Ship<br>Weight | List<br>Price         |
| HYD20         | Hydrothol granular, 20 lb. bag  | Yes               | 2                | 398407           | 22 lbs.        | \$129.59              |
| HYD40         | Hydrothol granular, 40 lb. box* | Yes               | -                | 3186964          | 43 lbs.        | \$246.19              |
| *40 lb. box c | ontains two 20 lb. bags         |                   |                  |                  |                |                       |



### Fast acting, contact aquatic herbicide

- Controls selected submersed, emergent and floating aquatic weeds. It is most effective when applied to young, actively growing weeds in water with a pH of less than 8.5.
- A new treatment option at a time when herbicide resistance, variable response and environmental concern issues loom large
- Ideal for duckweed, watermeal, Eurasian milfoil and water lettuce
- Non-corrosive, fine granule mix with water to apply. Active ingredient is 51% Flumioxazin.

|        |                                     |            |          |          | THE    | ASE DISCOUNT |
|--------|-------------------------------------|------------|----------|----------|--------|--------------|
|        |                                     | EPA        | Case     | Stocking | Ship   | List         |
| Part # | Description                         | Registered | Quantity | Code     | Weight | Price        |
| PRP1   | Propeller aquatic herbicide, 1 lb.  | Yes        | 4        | 381134   | 2 lbs. | \$98.69      |
| PRP5   | Propeller aquatic herbicide, 5 lbs. | Yes        | 4        | 3304244  | 6 lbs. | \$369.99     |

No shipment to AK, CA, CT, ID, HI, ME, MA, NH, NY, RI, VT, WA & Canada

### **Tribune**<sup>®</sup>

### Fast-acting aguatic herbicide

- This herbicide/algaecide is rapidly absorbed by the treated aquatic vegetation to desiccate (dehydrate) plant tissue on contact
- Effective on a wide variety of submersed, emergent and floating aquatic plants.
- Stops plant photosynthesis within minutes depending on conditions .
- . Applied by sprayer (should not be applied to turbid waters)
- Should be used with an Activator (see below) for best results
- Active ingredient is 37.3% diguat dibromide

| Part # | Description                        | EPA<br>Registered | Case<br>Quantity | Stocking<br>Code | Ship<br>Weight | List<br>Price |
|--------|------------------------------------|-------------------|------------------|------------------|----------------|---------------|
| TRIB25 | Tribune liquid herbicide, 2.5 gal. | Yes               | 2                | 3188494          | 26 lbs.        | \$259.99      |

\*Must ship as hazardous material with additional charges via UPS or motor freight.

### **Cygnet Plus (Activator)** Improves effectiveness of liquid herbicides

- Cygnet Plus is a liquid additive for use along with liquid herbicides and algaecides to enhance effectiveness
- The surfactant in these products eliminates beading, providing a uniform spray solution. This ensures maximum contact with the plant's foliage. The low viscosity oil in these products breaks down the waxy coating on leaf surfaces for improved penetration and coverage.

|        |                       |                   |                  |                  | _              |               |
|--------|-----------------------|-------------------|------------------|------------------|----------------|---------------|
| Part # | Description           | EPA<br>Registered | Case<br>Quantity | Stocking<br>Code | Ship<br>Weight | List<br>Price |
| CK1    | Cygnet Plus, 1 quart  | No*               | 12               | 412946           | 2 lbs.         | \$18.69       |
| CK2    | Cygnet Plus, 1 gallon | No*               | 4                | 735478           | 11 lbs.        | \$45.69       |
|        |                       |                   |                  |                  |                |               |

\*Restricted into CA, ID, WA and Canada

### **Dosage Rate<sup>†</sup>** 6 to 12 oz. per acre

for duckweed/watermeal 1.1 to 2.1 lbs. per acre-foot for submersed plants

Dosage Rate<sup>†</sup>

1 to 2 gallons

per acre

**Dosage Rate<sup>†</sup>** 

Mix three ounces per

gallon of water in sprayer



GRA







# Pond-<u>Vive Beneficial Bacteria</u>



# Our Best Seller!



# **Pond-Vive**

### The natural, biological way to revive your pond

A proprietary blend of enzymes and beneficial bacteria formulated to help improve water quality and reduce sludge in ponds, lakes and other water bodies. Pond-Vive works best when used in conjunction with aeration.

- Reduce sludge buildup and eliminate pond odors
- Improve water clarity and reduce oxygen demand
- Eliminate excess nutrients
- Concentration level of five billion colony forming units per gram
- Enzymes four strains which break down waste into an easier digestible form for the bacteria
   — speeds up the process!
- Easy to use eight ounce water soluble packets or loose powder
- Reduces ammonia, nitrite, nitrate and phosphate
- Barley straw additive
- Cold weather bacteria strains, for results in temperatures as low as 38°F

### **DOSAGE RATES**

For best results Pond-Vive should be added every two weeks when water temperatures are above 55°F (can be added at colder temperatures but results will be diminished). The amount needed depends on the condition of the pond.

| Litample – |             | an meats   |
|------------|-------------|------------|
| Pond Size  | Newer Pond  | Older Pond |
| 1/4 Acre   | 5 Months    | 3 Months   |
| 1/2 Acre   | 2.5 Months  | 1.5 Months |
| 1 Acre     | 1.25 Months | .75 Months |
|            |             |            |

A 25 lb. pail extends months treated by 2.5 times

Example - One 10 lb Pail Treats

### Newer ponds with little "muck"

Apply 4 lbs. per surface acre/2 weeks

For best results the initial application should be doubled to jump start the process.

| Part #     | Description      |   | Case Quantity | Stocking Code | Ship Weight | List Price  |
|------------|------------------|---|---------------|---------------|-------------|-------------|
| Water Solu | ıble Packets —   |   |               |               |             |             |
| PB5X       | 10 Eight ounce   | e water soluble packets (5 lbs.)            | 4             | 462991        | 6 lb.       | \$89.99 🛡   |
| PB10X      | 20 Eight ounce   | e water soluble packets (10 lbs.)           | 4             | 9104992       | 11 lbs.     | \$149.99 👹  |
| PB25X      | 50 Eight ounce   | Eight ounce water soluble packets (25 lbs.) |               | 6244991       | 29 lbs.     | \$349.99 🛡  |
| PBX-50B    | 100 Eight ound   | ce water soluble packets (50 lbs.)          | -             | 2465499       | 53 lbs.     | \$664.99 🛡  |
| Loose Pow  | der —            |   |               |               |             |             |
| PB25XL     | 25 lb. Bucket (v | with 8 oz. scoop)                           | 2             | 7223999       | 29 lbs.     | \$319.99 🛡  |
| PB50XL     | 50 lb. Bucket (v | with 8 oz. scoop)                           | 2             | 7425593       | 53 lbs.     | \$607.99 🖤  |
| PB100XL    | 100 lb. Fiber di | rum (with 8 oz. scoop)                      | -             | 2837892       | 105 lbs.    | \$1196.99 🛡 |
|            |                  |   |               |               |             |             |



# Pond-Vive L — Liquid Lake & Pond Bacteria

- Similar to Pond-Vive powder
- · Ideal for treating golf course ponds, farm ponds, municipal areas, etc.
- Works to remove ammonia, nitrates, phosphates and sludge
- Two gallons will treat 1/4 acre pond for 10-16 weeks
- Also available in 55 gallon drums and 250 gallon totes

| Part # | Description                              | Case Quantity | Stocking Code | Ship Weight | List Price | PROTECTED |
|--------|--|---------------|---------------|-------------|------------|-----------|
| PB12   | <b>28</b> Pond-Vive L, one gallon bottle | 4             | 434999        | 10 lbs.     | \$49.99 🖤  |           |



# <u>1970 Sludge Remover / Phosphate</u> Binder

# **Sludge Remover Pellets**

# Great for spot treating around docks, beaches or partially treating large ponds

Sludge Remover bacteria is designed specifically to remove organic sludge from the bottom of lakes and ponds. Sludge is the result of fish waste, dead algae or plant material, uneaten fish food, leaves and other debris. The pellets, when introduced to the water, sink, dissolve and begin to remove bottom organic sludge — often several inches per year.

Simply toss pellets or blocks in the water for easy application!

· Diminishes bottom sludge buildup

EasyPro

- · Removes pond odors caused by stagnant water and decaying material
- · Sinking pellets for precise and effective placement when spot treating
- Enhances water clarity and reduces murky water caused by organic wastes
- · Helps lower oxygen demand in the pond
- · Reduces problem causing nitrate and phosphates
- Fish, family and animal safe



### DOSAGE RATES

Spot Treatment One ounce of pellets covers approx. 200 - 250 square feet of shoreline or beach area — apply every two weeks

### **Full Pond Treatment**

Two 8 ounce scoops per 1/4 acre every two weeks

| _  |                            | 1             |   |
|--|----------------------------|---------------|---|
|  |                            | -             |   |
| Sludge R   |                            |               | 1 |
| Notify the second secon | TOE                        | Redge Remover | { |
|  | Entry Mar<br>Endpa Renover | 着王1           |   |
|  |                            |               |   |

### Available in several sizes from 5 pound pails for retail to 50 pound boxes

### **3 Gram Pellets**

| Part #  | Description                         | <b>Case Quantity</b> | Stocking Code | Ship Weight | List Price |
|---------|-------------------------------------|----------------------|---------------|-------------|------------|
| ABB05X  | Sludge Remover pellets, 5 lb. jar   | 4                    | 355997        | 6 lbs.      | \$79.99 🛡  |
| ABB10X  | Sludge Remover pellets, 10 lb. pail | 4                    | 197992        | 11 lbs.     | \$139.99 🛡 |
| ABB25X  | Sludge Remover pellets, 25 lb. pail | 2                    | 2230999       | 29 lbs.     | \$329.99 👹 |
| ABB-50B | Sludge Remover pellets, 50 lb. box  | -                    | 3454997       | 53 lbs.     | \$649.99 🖱 |

# **Phosphate Binder**

# A critical step in effective pond management and maintenance

This all natural powder formulation provides a non-chemical alternative to using aluminum sulphate (ALUM), to bind problem causing phosphates in pond water. It will also buffer pH, provide approximately 70 beneficial trace minerals, provide minor flocculation (settling) of mud and clay particles and aid in reducing ammonia.

- Improve clarity
   Stimulate biological activity
- Reduce phosphates

Dosage Rate

3-5 pounds per acre-foot of water to lower phosphate levels.



Works great with bacteria



EASYPRO.COM



# Lake <u>& Pond Dyes</u>





# Concentrated Pond Dye — Liquid Liquid Dog

### These concentrated dyes will save you in shipping costs

- One quart is equal to one gallon of other dyes on the market
- This is a nontoxic and harmless pond dye for use in ponds and lakes
- Waters can be used for swimming and irrigation once product is dispersed
- Compatible with most aquatic herbicides and algaecides
- Black dye creates a more reflective surface appearance while the blue dye creates "Caribbean" blue water
- Serenity dye is a mix of blue and black

### Liquid Dosage Rate

One quart treats one acre of water 4' deep (approx. one million gallons)

| Part # | Description                | EPA<br>Registered | Case<br>Quantity | Stocking<br>Code | Ship<br>Weight | List<br>Price Each |          |
|--------|----------------------------|-------------------|------------------|------------------|----------------|--------------------|----------|
| ECPD   | Blue pond dye, 1 quart     | No                | 12               | 820996           | 3 lbs.         | \$29.99 🛡          |          |
| ECPDBK | Black pond dye, 1 quart    | No                | 12               | 824494           | 3 lbs.         | \$34.99 🛡          | FRIENDLY |
| ECPDSB | Serenity pond dye, 1 quart | No                | 12               | 320991           | 3 lbs.         | \$29.99 🛡          |          |
|        |                            |                   |                  |                  |                |                    |          |

Half and full pallet discounts available - contact us for high volume needs

# **Concentrated Pond Dye** — Powder

- Dry powder dye is cheaper to ship than liquid
- Four 4 ounce water soluble packets (WSP) per pouch, simply toss into pond for easy application
- Safe for use with fish and aquatic life
- Three WSPs (water soluble packets) will treat one acre, 3'-4' deep
- Each WSP is double sealed in water soluble film

### **Great Value**

• Buy a case of 5 pouches (20 WSPs) Treats 6.66 surface acres, 4' deep

### **Best Value**

• Buy a master case 20 pouches (80 WSPs) Treats 26.6 surface acres, 4' deep

### WSP Dosage Rate

Each four ounce water soluble packet treats 1/3 acre, 3'-4' deep



|        |                                    | EPA        | Case     | Stocking | Ship   | List       |          |     |
|--------|------------------------------------|------------|----------|----------|--------|------------|----------|-----|
| Part # | Description                        | Registered | Quantity | Code     | Weight | Price Each |          |     |
| PD4P   | Blue pond dye (dry), 4pk pouch     | No         | 5        | 327298   | 2 lbs. | \$38.99 🛡  |          | MAD |
| PD4PBK | Black pond dye (dry), 4pk pouch    | No         | 5        | 730094   | 2 lbs. | \$42.99 🖤  | FRIENDLY | MAP |
| PD4PSB | Serenity pond dye (dry), 4pk pouch | No         | 5        | 127298   | 2 lbs. | \$38.99 🛡  |          |     |



# Digital Promotion

# See what's new at EasyPro.com

**New Products for 2022** - We are always expanding our lineup of quality pond equipment, learn about the latest additions here. Browse through our expansive product catalog to find the pond solutions you need.



### **LEARN**

**Beginner's Guide** - Steps and tips to help get started that include **pond care**, **pond management and pond myths.** Get all the information you need to creat the perfect pond.

**About EasyPro**<sup>®</sup> - For over 51 years, we've been building: Innovation, Quality and Experience into every product we sell. Get to know us more.

**Inspiration Gallery** - Use this inspiration gallery to help visualize the possibilities for your next water feature/pond design project.



### RESOURCES



**Promotional Materials / Catalogs** - Find our most current catalogs, manuals, sell sheets, product data sheets, SDS sheets and more.

Search/Where to Buy/FAQs - Search for articles, content or products by model number, keyword or specs. Find locations where you can buy EasyPro<sup>®</sup> products as well as get answers to questions asked.

**News** - We frequently update our news with new product releases and other helpful resources.

**Videos** - See our pond supplies in action, product demos, installations and how-to's by following the link to our YouTube channel.

**And More** - Create pond, pump or Just-A-Falls<sup>™</sup> calculations, limited warranty information and how to contact us for anything else you may need.

### Download promotional pieces, manuals and SDS sheets at www.easypro.com/resources

# "How To" Series Articles

Download and share any of our "How To" Series articles to help educate your customers on products, pond problems, pond assembly and other pond related issues.

From "Building Koi Caves and Tunnels" to "Diagnosing Ailing Ponds" to "Steps for Winterizing Your Pond," there is something for everyone and each article is informative, detailed and a great resource.





# Social Media ? 0 🖸 y 🔞 🖬

Creating fresh content to share with your customers on social media can be a challenge. We can help! We can help you show your customers that you carry quality EasyPro<sup>®</sup> products.

We have created a library of pre-made EasyPro® posts with suggested wording that you can easily copy and paste right into your own Social Media posts. Use the wording as-is, mix it up or use your own content. Ask us for the Dropbox link by emailing christy@easypro.com.



### SHARE YOUR SUCCESS!

Your success stories are our success stories and we love to see them! **Tag us in your posts** so we can see your awesome work and share your posts, promoting your business. Teamwork makes the dream work!


Want to share your work with us but not into social media? Simply email your photos or videos to info@easypro.com and includ a brief description and what products you used in your project. If we're able to use your photos, we'll make sure that you get all the credit!

EASYPRO.COM

141>

# EasyPro Promotional Materials SINCE 1970





# **Brochures**

### Effective Pond Management - PAF2

Introducing our new full-size, full color, educational brochure.

Leverage EasyPro's proven approach to effective pond management to communicate with your customers.

This easy-to-read guide helps you educate your customers about the importance of using a



combination of aeration.

water treatments and aquatic weed and algae control products to get the pond of their dreams.

- A great leave-behind to keep you in your customers' minds
- Features a space on the back cover to add your company name
- Packaged in quantities of 25\*
- Download the PDF from easypro.com to share via email

# EasyPro<sup>®</sup> Brand Catalogs

Request a print version OR download the digital version from EasyPro.com of our most current catalogs.

### Pond & Water Feature Catalog • WC

This catalog contains products and information on all your needs for ornamental ponds and water features.





### Lake & Pond Management • WCL

This catalog contains products and descriptions for all of our water treatments, fountains, aeration systems and aquaculture supplies for lakes and ponds.

# Guides

### **Resource Guide - MPC**

This mini catalog contains products and information on ponds and water features without pricing. Available in digital form at easypro.com to easily share with your customers.

### **Diffused Aeration Guide - PAF**

This guide will aid you in educating your customers about lake and pond aeration solutions, water treatments and supplies. It's a great leave-behind tool to keep you in your customer's minds and features a space on the back for your company info. It's packaged in quantities of 25\* and also downloadable from easypro.com for sharing digitally.

# **Sell Sheets**

We offer a varitey of sell sheets, SDS sheets and more available for download from easypro.com or for print use as handouts. These are a more in-depth look at single products for specific needs and a great resource to share.



Diffused

Specialists

**Download promotional pieces, manuals and SDS sheets at www.easypro.com/resources** \* For higher quantities, please contact us for details.



# easypro.com

# **EasyPro® Branded Promos**

Increase sales and inspire your customers with visual merchandising. Full-color banners are perfect for in-store displays and trade shows!

# FREE **Retractable Banners**

34" x 83" • Includes pull-up stand and soft-sided carry case





BN36F Water Features



BN36L Lake & Pond Management



BN36M Water Management Solutions

# FREE Aisle Banners

16" x 24" • 13 oz. vinyl • with corner grommets



BN1207 Pond Tents



BN1208 KLC Aeration



BN1210 BN1211 Pond Dyes Sludge



Remover



BN1212 Sentinel Aeration



BN2403 - Tranquil Décor



BN2405 - Lake & Pond Sold Here

### EASYPRO.COM 143

# Index



### A

| Aeration & Supplies 62-67, 130-133  |
|-------------------------------------|
| Airline, Weighted PVC67             |
| Air Diffusers62, 66                 |
| Algaecide 80-81, 136                |
| All-In-One Filter87                 |
| AquaFalls Replacement Parts         |
| & Rock Grate 38                     |
| Aqua Ultra Violet Ultima II Filters |
| Aquatic Planting Media81            |
| Auto Fill Valves 22, 47             |
| Auto Fill, Wall Mount124            |
|                                     |

### B

| Bacteria                        |
|---------------------------------|
|                                 |
| Bags, Fish Shipping48           |
| Bags, Media                     |
| Ball Valves118                  |
| Bander Tool & Bands48           |
| Barley Straw75                  |
| Basalts6-18                     |
| Basins 20-21                    |
| Bead Filters 90-91, 93          |
| Bio Balls Filter Media86        |
| Bio-Blox Filter Media86         |
| Black Waterfall Foam45          |
| Bottom Drains & Kits44          |
| Boulder Covers67                |
| Bronze Fountain Nozzles 125-128 |
| Bulbs, Lights54                 |
| Bulk Water Treatments 78-79     |
| Bulkhead Fittings119            |
| <i>.</i>                        |

### C

| Cam Lock Fittings      | 117   |
|------------------------|-------|
| Check Valve Assemblies | 46    |
| Check Valves, PVC      | 119   |
| Chlorinator            | 124   |
| Compressors62,         | 64-65 |

| Compressor Parts 62, 64-65   |
|------------------------------|
| Couplers, Rubber117          |
| D                            |
| Debris Nets, Skimmers        |
| Defoamer78                   |
| De-icer/Heater, Pond70       |
| Diffusers62, 66              |
| Disease Treatments, Fish81   |
| E                            |
| EasyWeave Pond Liner58       |
| Eco-Clear Filters            |
| Eco-Clear Pumps89, 98        |
| F                            |
| Fill Valves, Water22, 47     |
| Filter Brushes85             |
| Filter Floss Bio-Media86     |
| Filter Pads, Waterfall       |
| Filter, Pump Intake          |
| Filter Mats, Skimmer         |
| Filter Media                 |
| Filters                      |
| All-In-One87                 |
| Cartridge123                 |
| Eco-Clear88-89               |
| Pressurized & Bead 88-91, 93 |
| Skid Mount91, 123            |
| Ultima II93                  |
| Waterfalls                   |
| Fish Display Systems 120     |
| Fish Food71                  |
| Fish Shipping Bags48         |
| Fish Treatments81            |
| Fittings114-119              |
| Flanges 129                  |
| Flexible PVC Pipe 112        |
|                              |

Flow Meter ...... 102, 119

| Foam, Black Waterfall45         |
|---------------------------------|
| Formal Fountain 121-129         |
| Formal Fountain Chlorinator     |
| Fountain, Aqua134               |
| Fountain, Starburst Mini61      |
| Fountain Basins 20-21           |
| Fountains, Tranquil Décor4-18   |
| н                               |
| High Strength Reservoir Cubes29 |
| Hose Clamps, Stainless Steel67  |
| 1                               |
| Intake Filters & Stands         |
| J                               |
| Junction Boxes129               |
| Just-A-Falls Kits               |
| К                               |
| Kink-Free Tubing                |
| Koi Food                        |
| L                               |
| Lake & Pond Products            |
| Lap Sealant60                   |
| Lids, Skimmers                  |
| Lights 19, 49-55, 129, 135      |
| Liner                           |
| Liner, Accessories60            |
| Liner, Air Vent                 |
| Liner, Pond Shield              |
| Liner, PVC                      |
| Liner, Underlayment             |
| Liner, Underliner Vent System   |
| M                               |
| Marketing Materials 141-143     |
| Matala Dialagiaal Dua Eltar     |

| Marketing Materials          | 141-143 |
|------------------------------|---------|
| Matala Biological Pre-filter | 84      |
| Matala Filter Media          | 84      |
| Matala Pond Vacuums          | 70      |
| Media Bags                   | 39, 85  |





| Meter, Salinity83             |
|-------------------------------|
| Microbe-Lift                  |
| Ν                             |
| Net, Telescoping Pond48       |
| Netting, Pond68-69            |
| Nozzle Set, Plastic95         |
| Nozzles, Bronze 125-128       |
| Nozzles, PVC 127, 134         |
| 0                             |
| Ordering Information 146-147  |
| Outlet Assemblies, Pump46     |
| Р                             |
| PH Down/PH Up77               |
| PH Tester83                   |
| Phosphate Binder75, 139       |
| Pond Cover Netting 68-69      |
| Pond Dye                      |
| Pond Heater/De-Icer70         |
| Pond Kits 40-43               |
| Pond Liner                    |
| Pond Net, Telescoping48       |
| Pond Salt72                   |
| Pond Shield58                 |
| Pond Tents68                  |
| Pressurized Filters           |
| Promotional Materials 141-143 |
| Pump Outlet Assemblies46      |
| Pump Pro-Tectors48            |
| Pump Screen 111               |
| Pump Shut-Off Switches 105    |
| Pump Vaults & Extension28     |
| Pump, Self-Priming107, 109    |
| Pumps, External 106-110       |
| Pumps, Mag Drive 19, 95-98    |
| Pumps, Submersible19, 94-104  |
| PVC Fittings114-115, 118-119  |

| PVC Flexible Pipe 112      |
|----------------------------|
| PVC Primer/Glue 115        |
| R                          |
| Real Stone Fountains6-7    |
| Replacement Parts          |
| AquaFalls                  |
| Cartridge Filters123       |
| Compressors                |
| Eco-Series Waterfalls      |
| Filter Pads, Waterfalls    |
| Lights54                   |
| Pumps97, 98                |
| Skimmers                   |
| UV35, 87, 89, 92, 93       |
| Reservoir Cubes29          |
| Return, Bronze Eyeball124  |
| Rock Covers67              |
| Rock Grate, AquaFalls38    |
| S                          |
| Salinity Meter83           |
| Screens/Protectors         |
| Submersible 48, 111        |
| Scuppers, Wall24           |
| Silicone Sealant45         |
| Skid Mount Systems 91, 123 |
| Skimmers32-35, 124         |
| Skimmer Replacement Parts  |
| Skimmers, Wall 124         |
| Skimmers, Weir             |
| Spring/Summer Cleaner81    |
| Spillways 22-27            |
| 5pinway5                   |
| Stainless Steel UV         |

Statuary Basins ..... 20-21

Statuary Fountains & Kits...... 4-5

Statuary Accessories.....19, 21

| Submersible Filter w/UV8  | 7 |
|---------------------------|---|
| Submersible Pump Screen11 | 1 |
| Suction Strainers11       | 6 |
| т                         |   |
| Tanks 12                  | 0 |
| Test Kits8                | 3 |

| Thermometer, Pond        | 83        |
|--------------------------|-----------|
| Tranquil Décor           | .4-18, 21 |
| Transformer, Low Voltage | 55        |
| Trash Pump, Submersible  |           |
| Tubing, Kink-Free        | 113       |
| Tubing, PVC              | 112       |
| Tubing, Self-Weighted    | 67        |
| Tubing, Vinyl            | 113       |

### U

| Underliner Vent System  | 59            |
|-------------------------|---------------|
| UV Clarifier/Sterilizer | 35, 87, 92-93 |
| UV Lights               | 35, 87, 92-93 |
| UV Light, Skimmer       | 35            |
|                         |               |

### V

| Vacuum, Pond | 70    |
|--------------|-------|
| Valve Boxes  | 117   |
| Vaults, Pump | 28    |
| Vianti Falls | 22-24 |

### W

| Wall Scuppers              | 24    |
|----------------------------|-------|
| Water Clarifier7           | 7, 79 |
| Water Conditioner7         | 6, 79 |
| Waterfall Diffusers        | 25    |
| Water Fill Box             | 47    |
| Water Fill Valves          | 47    |
| Water Testing              | 83    |
| Water Treatments72-82, 136 | 5-140 |
| Waterfall Installation Kit | 45    |
| Weir, Skimmers             | 39    |
|                            |       |

# Order <u>Form</u>



Please fill out this order form and fax or email your orders in! This greatly reduces any chance of clerical errors!

| BILL TO:          |        |      | SHIP TO: (Fill out only if different than bill to)               |        |      |  |  |
|-------------------|--------|------|--|--------|------|--|--|
| Name:             |        |      | Name:  |        |      |  |  |
| Address:          |        |      | Address:   |        |      |  |  |
| Address:          |        |      | Address:   |        |      |  |  |
| City:             | State: | Zip: | City:  | State: | Zip: |  |  |
| Phone (important) |        |      | Phone:<br>Phone number required if order ships via motor freight |        |      |  |  |

**SHIP VIA:** (EasyPro<sup>®</sup> will determine the best way to ship based on selected items below)

| PARCEL SERVICE | MOTOR FREIGHT       |                      |  |   |
|----------------|---------------------|----------------------|--|---|
| Ground         | Commercial:         | Residential:         |  | It is our policy to put any   |
| Next day air   | Freight Dock Onsite | Lift Gate Needed     |  | items not currently in stock on<br>backorder. We will ship your         |
| 2nd day air    | Lift Gate Needed    | Hand Unload          |  | backorder items ASAP.   |
| 3 day select   | 🖵 Hand Unload       | Call for appointment |  | Please check the box above if you <b>do not</b> want items backordered. |

| Qty.  | EasyPro <sup>®</sup> Part # | Description ( | Specify color,       | Unit Price               | Total Price   |                               |  |
|---|-----------------------------|---------------|----------------------|--------------------------|---|-------------------------------|--|
|   |                             |               |                      |                          |   |                               |  |
|   |                             |               |                      |                          |   |                               |  |
|   |                             |               |                      |                          |   |                               |  |
|   |                             |               |                      |                          |   |                               |  |
|   |                             |               |                      |                          |   |                               |  |
|   |                             |               |                      |                          |   |                               |  |
|   |                             |               |                      |                          |   |                               |  |
|   |                             |               |                      |                          |   |                               |  |
|   |                             |               |                      |                          |   |                               |  |
|   |                             |               |                      |                          |   |                               |  |
|   |                             |               |                      |                          |   |                               |  |
|   |                             |               |                      |                          |   |                               |  |
|   |                             |               |                      |                          |   |                               |  |
| Payment Options:  |                             | Please 0      | Charge To:           | 🗌 Am. Express            | Mer   | chandise Total                |  |
| On Account - available<br>to pre-approved net 30<br>customers                     |                             | 🗌 Visa        | □ M/C                | Discover                 | or pr   | Sales Tax<br>ovide exemption# |  |
|   |                             | -             | 16 digit card number |                          |   | ders below \$30.00            |  |
| Payment Enclosed - Please<br>call to confirm tax and<br>shipping charges prior to |                             | se /          | Expiration Date _    | 3 Digit<br>Security Code |   | 0 handling charge             |  |
|   |                             |               |                      |                          | Shipping - if prepaying, call for<br>shipping otherwise leave blank |                               |  |
| ser   | nding order                 | Cardholder p  | printed name         |                          |   |                               |  |

TOTAL

Cardholder signature



# **Ordering Information**

### Where to Buy

EasyPro Pond Products are available across the U.S. and Canada through our growing network of distributors and dealers. Purchasing EasyPro items through these local suppliers has become the easiest and most cost effective choice for landscape professionals and homeowners. Use the "Where to Buy" section on our website or contact us at 800-448-3873 to help find an EasyPro supplier near you.

### **Customer Service**

**Technical Assistance** 2021 marked our 51st year in the aquatics business. We feel it is better to spend time helping you properly select products now rather than spend time with you later helping to solve the problems (and expense) of incorrect products! Please feel free to contact us for free design assistance on pond, waterfall, aeration, filtration, etc. Whenever possible please send us a diagram of your layout to provide us a visual reference. Fax your diagram to 231-834-5537 or email to quotes@easypro.com.

Large Orders If you are in need of a large quantity of an item (or items), please provide us a list of items and quantity needed so we can quote you prices.

### Ordering

Place orders in any of the following ways:

Telephone Orders by phone can be placed at 231-834-7720 or toll free at 800-448-3873; Monday to Friday; 8am to 5pm Eastern time.

Fax Orders by fax can be sent to 231-834-5537, for your convenience there is a faxable form on page 146.

Email Orders by email can be placed at orders@easypro.com. This email is for orders only. For special project quote requests (ponds, Just-A-Falls, fountains, aeration, etc.) can be placed at quotes@easypro.com. For any other questions, quotes or other services please call 800-448-3873.

### **Shipping Information**

Items Less Than 150 Pounds These items typically ship UPS or Fed-Ex. As shipping fees and calculations change frequently from carriers, we strive to provide economical, on time and secure delivery of product. From time to time additional carrier fees are charged for bulky items (filter material, pond kits, etc.), unpackaged goods (i.e. flex pipe, kink-free tubing, etc.), hazardous goods and other special considerations.

Large and/or Heavy items are shipped motor freight Last year we shipped more than 2.5 million pounds of freight over truck lines. Because of our large volume, we have negotiated higher discounts with our truck lines from their standard rates. This makes us very competitive when shipping large orders. Motor freight companies charge a residential fee when delivering to a residence.

**Damaged Shipments** Please inspect your shipment before signing for it! Once you sign for it, the carrier will not be liable for shortages or damage. You can refuse a damaged shipment or accept it with clear notification of damage on the bill of lading. Please call us immediately if a damaged order is refused so we can accept it back from the carrier and reship your order.

### Returns

All returns must have an RA# (Return Authorization Number). This lets us know what is coming back and what to do with it (i.e. credit your account, replace product, etc.). A 10% restock fee will apply to returns unless it is our shipment error. Packages sent to us without an RA# written on them will be refused. All products, including warranty items, must be returned to us shipping prepaid. We will pay the shipping charges on warranty items back to you, but not from you to us. Product over 90 days old is not returnable for credit. Special orders, cut liner and used items are not returnable.

Obtain a Return Authorization ("RA") number by calling EasyPro at 800-448-3873 or via email at warranty@easypro.com.

### **Payment Options**

Credit Cards We accept VISA, MasterCard, Discover and American Express.

Money Orders/Checks Money orders or business checks are accepted as payment.

**Net 30 Account** Companies wishing to set up an account with us need to fill out our credit application. Schools, institutions and governmental agencies are pre-approved with use of a purchase order number. Interest will accrue on all invoices over 30 days. No orders will be shipped to customers with invoices over 60 days old until account is brought current.

### Hours

Business Hours Monday through Friday, 8:00 a.m. to 5:00 p.m. EST; Sales, marketing, shipping and office closed Saturdays and Sundays.

### We will be closed for the following 2022 holidays

Memorial Day — Saturday, May 28 and Monday, May 30 Independence Day (US) — Saturday, July 2 and Monday, July 4 Labor Day — Saturday, September 3 and Monday, September 5 Thanksgiving (US) - Thursday, November 24 and Friday, November 25 Christmas - Monday, December 26 through Friday, December 30

# A policy of continuous improvement is our goal, therefore products may change from these shown. All prices are subject to change without notice. We make every effort to maintain printed prices however, due to circumstances out of our control, they may change.

### Warranty

EasyPro honors all manufacturers' warranties. Each manufacturer has their own warranty procedure. Some manufacturers allow us to determine warranty for them, while others handle their own warranties. Submersible pumps that have been run out of water, have been altered or have cuts to the power cord will not be covered by warranty. Also, any product not used for its intended purpose, altered, damaged, improperly maintained or neglected will not be covered. Submersible pumps cannot be taken apart, this voids warranty. Shipping costs to us (or to the manufacturer) are not covered by warranty, please insure package when shipping back to us. If product is covered by warranty we will pay shipping costs to ship new/repaired item back to you. Product returned to us for warranty that is deemed in working condition will be shipped back to you at your expense. Be sure your electrical supply is proper before returning pumps to us — each year we get numerous returns that are in good working order only to find the problem was in the electrical supply! A bench fee of \$25.00 will be charged for each pump returned to us that is not broken. Each year we test hundreds of pumps, many of which are fine. This fee covers time and materials used in testing pumps that are in good working order.



4385 East 110th Grant, MI 49327

231-834-7720 800-448-3873 Fax: 231-834-5537

info@easypro.com www.easypro.com

Issued January 2022

Catalog #52W

Current Resident or

# **Two Specialized Catalogs!**



We're proud to offer the largest selection of products in the industry. Whether a small water feature or a large lake, we have products for nearly every application.

We know your time is valuable. So you can focus on the products you need, we publish two catalogs.

- The Pond & Water Feature catalog contains products and information on ornamental ponds and water features.
- The Lake & Pond Management catalog contains all of our water treatments, fountains, aeration systems and aquaculture supplies.

Please contact us via phone or website to view or request copies of our catalogs!

